Part B Reports of the Committee on Budget and Finance

1. Report of the Committee on Budget and Finance on the work of its sixteenth session, April 2011*

Contents

I.	Intro	duction	Paragraphs 1 - 11	_
1.	A.	Opening of the session, election of officers and adoption of the agenda		
	В.	Participation of observers		
II.		sideration of issues on the agenda of the Committee at its sixteenth session		
11.	A.	Review of financial issues		
	A.	Status of contributions		
		Cash holdings		
		<u> </u>		
	В.	1		
		Audit matters		166
	C.	Budgetary matters		
		1. General comments		
		2. United Nations Security Council referrals		
		3. Contingency Fund		
		4. Programme performance of the 2010 budget		
		5. Performance of the 2011 budget (first quarter)		169
	_	6. Budget assumptions for 2012 and beyond	43 - 46	
	D.	Administrative matters		
		1. Efficiency measures		
		2. Analytic accountability		
		3. International Public Sector Accounting Standards		
		4. Procurement		
	E.	Governance		
	F.	Human resources		
		1. Management		
		2. Recruitment		172
		3. General Temporary Assistance		172
		4. Use of consultants	63	173
		5. Junior Professional Officers	64 - 65	173
		6. Conditions of Service	66 - 68	173
		7. Performance management	69	174
		8. Reclassifications	70 - 72	174
		9. Field offices	73 - 74	175

^{*} Previously issued as ICC-ASP/10/5.

G.	Lega	1 aid	175
Н.	Prem	nises of the Court	175
	1.	Permanent premises	175
	2.	Interim premises	177
I.	Othe	r matters	178
	1.	Judges' pension	178
	2.	Documentation of the Committee	178
	3.	Dates for the seventeenth session of the Committee	178
Annex I:	Statu	s of contributions as at 11 April 2011	179
Annex II:	Hum	an resources tables	181
Anney III:	List	of documents	192

I. Introduction

A. Opening of the session and adoption of the agenda

- 1. The sixteenth session of the Committee on Budget and Finance ("the Committee"), comprising ten meetings, was held at the seat of the Court in The Hague, from 11 to 15 April 2011. The President of the Court, Mr. Sang-Hyun Song, delivered welcoming remarks at the opening of the session.
- 2. For the sixteenth session, the Committee was convened in accordance with the decision of the Assembly of States Parties ("the Assembly") taken at the 5th plenary meeting of its ninth session on 10 December 2010.
- 3. The Committee expressed its condolences to the government and people of Japan for the tragic loss of lives and the destruction wrought by the events of 11 March 2011.
- 4. The Committee also expressed its condolences to the staff of the Court and the family of Mr. Alain Kongolo Lubamba, a staff member of the Office of the Prosecutor killed on 4 April 2011 in the airplane crash at Kinshasa airport.

Election of officers

- 5. For the sixteenth session, the Committee re-elected Mr. Santiago Wins (Uruguay) as Chairperson, and elected Mr. Juhani Lemmik (Estonia) as Vice-Chairperson by consensus, in accordance with rule 10 of its Rules of Procedure and following the practice of the yearly rotation of the Vice-chair. The Committee expressed its appreciation to the former Vice-Chairperson, Ms. Rossette Nyirinkindi Katungye (Uganda). In accordance with rule 13, the Committee appointed Mr. Masud Husain (Canada) as Rapporteur.
- 6. The Committee took note of the resignation of Mr. Shinichi Iida (Japan) from his position as member of the Committee following his appointment as Director of Oceania Affairs in the Ministry of Foreign Affairs of Japan. The Committee thanked Mr. Iida for his valuable participation and welcomed the participation of the new member of the Committee, Mr. Masatoshi Sugiura (Japan).¹
- 7. The Secretariat of the Assembly of States Parties ("the Secretariat") provided the substantive servicing for the Committee, and its Director, Mr. Renan Villacis, acted as Secretary of the Committee.

¹ Mr. Sugiura had been elected by the Bureau of the Assembly on 5 April 2011 to complete the term of Mr. Iida.

- 8. At its 1st meeting, the Committee adopted the following agenda (CBF/16/1):
 - 1. Opening of the session
 - 2. Adoption of the agenda
 - 3. Election of officers
 - 4. Participation of observers
 - 5. Organization of work
 - 6. Review of financial issues
 - 7. Audit matters
 - 8. Budgetary matters
 - 9. Administrative matters
 - 10. Governance
 - 11. Human resources
 - 12. Legal aid
 - 13. Premises of the Court
 - 14. Other matters
- 9. The following members attended the sixteenth session of the Committee:
 - 1. David Banyanka (Burundi)
 - 2. Carolina María Fernández Opazo (Mexico)
 - 3. Gilles Finkelstein (France)
 - 4. Fawzi A. Gharaibeh (Jordan)
 - 5. Masud Husain (Canada)
 - 6. Juhani Lemmik (Estonia)
 - 7. Rossette Nyirinkindi Katungye (Uganda)
 - 8. Gerd Saupe (Germany)
 - 9. Ugo Sessi (Italy)
 - 10. Elena Sopková (Slovakia)
 - 11. Masatoshi Sugiura (Japan)
 - 12. Santiago Wins (Uruguay)
- 10. The following organs of the Court were invited to participate in the meetings of the Committee to introduce the reports: the Presidency, the Office of the Prosecutor and the Registry.

B. Participation of observers

11. The Committee invited the staff council of the Court to make a presentation. In addition Committee members met informally with some members of the Coalition for the International Criminal Court.

II. Consideration of issues on the agenda of the Committee at its sixteenth session

A. Review of financial issues

1. Status of contributions

12. The Committee reviewed the status of contributions as at 11 April 2011 (annex I). The Committee noted that the outstanding contributions from the previous financial periods had increased to a total of $\[mathebox{\in} 1,208,000\]$ compared to $\[mathebox{\in} 615,000\]$ in March 2010. In addition, the Committee expressed concern that, similar to last year, only 48 per cent of the 2011 contributions had been received as of 11 April 2011. The Committee further noted that only 42 States had fully paid all their contributions. The Committee encouraged all States Parties

to make best efforts to ensure that the Court had sufficient funds throughout the year, in accordance with regulation 5.6 of the Financial Regulations and Rules.

- 13. According to article 112, paragraph 8, of the Rome Statute: "A State Party which is in arrears in the payment of its financial contributions towards the costs of the Court shall have no vote in the Assembly and in the Bureau if the amount of its arrears equals or exceeds the amount of the contributions due from it for the proceeding two full years." The Committee observed that, as at 11 April 2011, 12 States Parties were in arrears and would therefore not be able to vote, in accordance with article 112, paragraph 8. The Committee further observed that the Secretariat had informed States Parties in arrears twice, in December 2010 and February 2011, of the minimum payment required to avoid application of article 112, paragraph 8, of the Statute and of the procedure for requesting an exemption from the loss of voting rights. The Committee requested the Secretariat to again notify States Parties in arrears. Moreover, the Committee recommended that all States in arrears settle their accounts with the Court as soon as possible.
- 14. As elections for six judges, six members of the Committee and the President of the Assembly will be held at the tenth session of the Assembly, the Committee reminded States in arrears that requests for exemption under article 112, paragraph 8, of the Rome Statute should be submitted by States Parties to the Secretariat of the Assembly at least one month before the session of the Committee (22-31 August 2011), in order to facilitate the Committee's review of the requests and advise the Assembly accordingly. For that purpose, a sub-group of the Committee will be established.

2. Cash holdings

- 15. The Committee was informed that, as at 31 March 2011, the Court held approximately €67.7 million. This included cash for the Working Capital Fund of €7.4 million, the Contingency Fund of €9.2 million and the Permanent Premises Fund of €16.2 million.
- 16. The Committee observed that the implementation rate as at 31 March 2011 was at 31.8 per cent.

3. Investment of liquid funds

- 17. The Committee heard an oral presentation on the Court's investment of liquid funds. The Committee was informed that in the first quarter of 2011, investments remained in time deposits and high interest savings accounts. Moreover, the required banking diversification had been achieved both by spreading the Court's funds across several banks and countries, with funds placed with banks in The Netherlands, France, Germany and the United Kingdom. As the Court's funds are euro-based, the Committee was informed that the Investment Review Committee had found that there would be no added benefit to expanding outside of Europe as the counterparty risk would remain in Europe in any case.
- 18. The Committee recommended that the Court continue to monitor the current financial market to ensure appropriate safeguarding of funds and interest rate returns and report annually to the Committee at its April session.

B. Audit matters

19. The Committee was informed by the Director of the Office of Internal Audit that the Audit Committee had held its last meetings from 28 February to 1 March 2011. The Committee took note of the assurance mapping study that was currently being undertaken by external experts. The Committee, reiterating the importance of minimizing duplication between oversight bodies, recalled its recommendations at its fifteenth session 3 and recommended that the Presidency review the terms of reference of the Audit Committee taking into account both the concerns expressed by the Committee and the outcome of the assurance mapping study.

166 20-E-011211

-

² Official Records ... Fourth session ... 2005 (ICC-ASP/4/32), part III, ICC-ASP/4/Res.4, para. 43.

³ Official Records ... Ninth session ... 2010 (ICC-ASP/9/20), vol. II, part B, para. 20.

C. Budgetary matters

1. General comments

20. The Committee noted that for several items (internationally recruited professional staff serving at field locations and a proposed health insurance subsidy scheme) the Court had implemented and was proposing to implement changes that would have financial implications. The Committee recalled the decision of the Assembly that any proposal of the Court which had programme budget implications, whether it be in the short, medium or long term, must be submitted to the Committee for its consideration and be explicitly approved by the Assembly prior to implementation by the Court.⁴

2. United Nations Security Council referrals

- 21. The Committee noted that one of the cost drivers that would have a significant impact upon the Court's budget is the cost of United Nations Security Council referrals. In the case of the referral of the situation in Libya, the tentative estimate by the Court at 11 April 2011 of the programme budget implications for Major Programme II alone was approximately €2 million for the current year; this amount would be increased with the yet to be quantified costs to be incurred by other major programmes. Although the Court would most likely resort to the Contingency Fund in 2011, the costs of the Libya situation would be part of the regular budget in the coming years.
- 22. Under the terms of the referral, the costs would be borne by the Court, via the contributions of its Assembly of States Parties. The normative regime for the costs related to such referrals is the Relationship Agreement between the Court and the United Nations⁵ and United Nations General Assembly resolution 62/12.
- 23. The Committee noted that the central role played by the Court in international criminal justice brought benefits to the entire international community and suggested that the Assembly might wish to consider engaging with the United Nations General Assembly to explore options to cover the financial burden of future referrals.

3. Contingency Fund

- 24. Given the increase in Court activity and the notifications by the Registrar with respect to accessing the Contingency Fund, the Committee reviewed a number of issues relating to notifications and subsequent reporting on the use of the Fund.
- 25. The Court had submitted three notifications in 2010 amounting to €8.24 million⁶ to cover parallel trials and the Kenya situation. The Committee was informed that the total expenditure was €5.14 million (62.4 per cent). Upon the request of the Committee, the Court submitted an informal paper providing greater details on the use of the Contingency Fund in 2010.
- 26. During the first quarter of 2011, the Registry submitted two notifications⁷ to access the Contingency Fund for a total amount of ϵ 0.63 million to cover the transfer of witnesses from the Democratic Republic of the Congo to The Hague, and to cover the legal aid costs for Mr. Callixte Mbarushimana, respectively. The Court informed the Committee that it

⁵ Official Records... Third session ... 2004 (ICC-ASP/3/25), part III, ICC-ASP/3/Res.1, annex.

20-E-011211 167

-

⁴ Ibid., para. 34.

⁶ The Court provided supplementary budget notifications to access the Contingency Fund in 2010 to the Committee in the following instances:

⁽a) By letter dated 18 December 2009, the Registrar submitted a notification for the sum of $\[\epsilon 3,316,100 \]$ to cover parallel trials for the first half of 2010;

⁽b) By letter dated 15 April 2010, the Registrar submitted a short supplementary budget notification for the sum of €1,957,100 in respect of certain unavoidable costs in the new situation, Kenya; and

⁽c) By letter dated 10 May 2010, the Registrar submitted a notification for the sum of €2,968,100 to cover parallel trials for the second half of 2010.

⁷ The Court provided supplementary budget notifications to access the Contingency Fund in the first quarter of 2011 to the Committee in the following instances:

⁽a) By letter dated 28 February 2011, the Registrar submitted a notification for the sum of €229,295 to cover the transfer of witnesses from the Democratic Republic of the Congo to The Hague; and

⁽b) By letter dated 1 March 2011, the Registrar submitted a short supplementary budget notification for the sum of \in 400,263 to cover the legal aid costs for Mr. Callixte Mbarushimana.

would also submit a notification in order to meet unavoidable costs relating to the Libya situation for an amount likely to be in excess of $\in 3.7$ million (including $\in 2$ million for MP II as noted in paragraph 21 above).

- 27. As an initial observation, the Committee took note of the total amount spent in 2010 and the projected amount in 2011. The Committee was of the view that, should this trend continue, it is likely that the issue of replenishing the Contingency Fund will need to be addressed in the near future.
- 28. In terms of notifications, the Committee noted that the practice in the Registry was to quantify the total notional amount of all resources required by the unforeseen situation and provide this amount in its notification. The Registry would subsequently determine what requirements could be absorbed within the regular budget as the year progressed. The Office of the Prosecutor tended to seek to redistribute its regular resources at the front end and only quantify in the notifications the expenses that could not likely be absorbed.
- 29. The Committee was informed that this differing approach was necessary because the Office of the Prosecutor was not a service provider for other areas of the Court and therefore could shift resources to new priorities without affecting other organs. The Registry was not in a position to decide at the outset what agreed services it would not provide or to which clients it would not provide them in order to shift resources. It could only seek efficiencies and determine what requirements could be absorbed at a later stage depending on the implementation of its regular budget.
- 30. The Committee took note of this explanation. That being said, the Committee was concerned that the preliminary budget notification at the beginning of the year could lead to overestimating requirements due to lack of information. Furthermore the notifications did not distinguish between expenses that were inherently short-term (consumables, services) and expenses that may have implications for subsequent regular budgets (staff, furniture and equipment). The Committee was also concerned that non-perishable items such as equipment purchased against the Contingency Fund needed to be integrated into planning for the subsequent year's budget and capital replacement plans. Such purchases made against the Contingency Fund should in principle lead to a lesser requirement for equipment in the subsequent budget.
- 31. The Committee recommended therefore that the Court enhance the information provided in its notifications. Specifically it requested the Court to provide a detailed description as to why the expenses were unforeseen or unavoidable, itemize in greater detail the proposed resource requirements, including the projected impact on the regular budget for the following year, and indicate the current and projected implementation rate of the regular budget of the Court and of the specific organs involved in the notification.
- 32. The Committee also requested that the Court provide an update on the status of its implementation of the Contingency Fund expenditure at the Committee's second session each year that would include an update on the implementation rate of the regular budget and implementation of the expenses identified in the notification, a revised estimate, any change in circumstances, and measures taken to find efficiencies and savings to help absorb or mitigate the unforeseen or unavoidable expenses.
- 33. Furthermore, in order to perform its oversight function adequately, the Committee recommended that the Court provide a clearer accounting of its actual expenditures made in relation to the Contingency Fund. This was particularly important as the tables in the 2010 performance report submitted to the Committee did not distinguish between the implementation of the regular budget and the implementation of the expenses notified under the Contingency Fund. Although consistent with past practice, this approach led to confusion as it was difficult to evaluate the Court's performance against its initial assumptions for the regular budget and did not provide a clear sense of how expenditures had been made from the Contingency Fund. The Committee therefore requested the Court to separate the Contingency Fund implementation from the regular budget in order to provide a more accurate picture and to prepare for IPSAS requirements. The Committee requested the Court to apply this recommendation to the 2010 performance report and to reissue it to the Assembly.⁸

168 20-E-011211

٠

⁸ The 2010 performance report submitted to the Assembly is document ICC-ASP/10/16.

34. Furthermore, the Committee reminded the Court to submit notifications to access the Contingency Fund to the Chairperson of the Committee via the Secretariat in both English and French simultaneously as the 14-day period foreseen in regulation 6.7 of the Financial Regulations and Rules would only begin to run as at the date when the Chairperson of the Committee receives the notifications from the Court in the two working languages of the Court.

4. Programme performance of the 2010 budget

- 35. The Committee considered the report on programme performance of the International Criminal Court for the year 2010. The Committee noted that, according to preliminary information, the overall implementation rate had been 95.2 per cent or a total of €97.35 million, against an approved budget of €102.25 million. The Committee also noted that the overall implementation rate for the Review Conference had been 107.2 per cent or a total of €1.47 million, against an approved budget of €1.37 million.
- 36. The Committee recognized the efforts of the Court to absorb the cost of unforeseen expenses in the regular budget.
- 37. The Committee made a number of recommendations to help improve the presentation of the budget performance. As noted in paragraph 33 above, the Committee recommended that the Court provide separate tables for the implementation of the regular budget and for expenses made against the Contingency Fund.
- 38. Furthermore, in order to provide a dynamic view of the Court's activities, the Committee requested the Court to consolidate, in tables in an annex, information with regard to the number of missions, documents and pages filed in the case of the Office of the Prosecutor, ¹² and the number of defendants, victims' applications, duration of stay of witnesses for the Registry, ¹³ including tables that reflect the assumption in the proposed programme budget and the actual figures, both for the respective financial period, as well as the prior three years' figures.
- 39. The Committee noted that there was a significant deviation from the assumptions regarding the witness stays at the seat of the Court, with more witnesses staying for longer periods in The Hague than had been estimated in the 2010 programme budget. This led to an increase of ϵ 200,814. The Committee recommended that the Court review the circumstances for the large discrepancy between its initial assumptions and the actual realization with respect to witnesses' presence in The Hague in 2010 and 2011, and report to the Committee at its seventeenth session in terms of the budget assumptions for the 2012 programme budget.
- 40. The Committee took note of the status of trust funds and recalled that, pursuant to financial regulation 6.5, all trust funds are to be reported through the Committee to the Assembly of States Parties.
- 41. Recalling its comments from prior sessions, the Committee further recommended that the 2012 budget performance indicators for Major Programme I be reviewed in order to provide better tracking of activities and results achieved. The Committee recommended that the example of other organs of the Court and other international tribunals could be helpful in this regard.

5. Performance of the 2011 budget (first quarter)

42. The Committee considered the report on budget performance of the International Criminal Court as at 31 March 2011. The Committee observed that the implementation rate was at 31.8 per cent and agreed to continue to monitor the situation at its seventeenth session.

⁹ CBF/16/9.

¹⁰ Subject to final revision by the External Auditor.

¹¹ Subject to final revision by the External Auditor.

¹² Paras. 52 to 67 of CBF/16//9.

 $^{^{13}}$ Paras. 75 to 100 of CBF/16/9.

¹⁴ CBF/16/13 and Corr.1.

6. Budget assumptions 2012 and beyond

- 43. The Committee heard an oral presentation on the provisional budget assumptions for 2012. The Court informed the Committee that it had identified cost drivers that could potentially lead to very significant increases in 2012.
- 44. The Committee recommended that the Court conduct an in-depth analysis to find efficiency and other savings to help offset these budget increases. The Committee recalled the request of the Assembly for the Court to review its spending priorities.¹⁵
- 45. In light of the fact that the first cases before the Court were likely to reach the reparations phase in 2012, the Committee considered the costs associated with that phase. The Committee noted that the issue of the reparations was being dealt with by the following five bodies:
 - (a) The Committee;
 - (b) The Trust Fund for Victims;
 - (c) The Hague Working Group of the Bureau of the Assembly;
 - (d) The Study Group on Governance of The Hague Working Group; and
 - (e) The Chambers of the Court.
- 46. The Committee noted that given its mandate it would consider only the financial and budgetary aspects of this issue and thus advised that a number of factors should be taken into account when designing a reparations process such as the existence of any assets of the convicted, fines imposed as part of the sentence and funds available in the Trust Fund for Victims. The Committee recommended that all parties involved with this issue ensure that the financial implications and cost-benefit analysis of various options to deal with the reparations phase be taken into account.

D. Administrative matters

1. Efficiency measures

47. The Committee received a fifth status report on the Court's progress regarding efficiency measures. ¹⁶ The Committee reiterated its recommendation to the Court to receive a quantification of the efficiency gains at its seventeenth session. ¹⁷

2. Analytic accountability

48. The Committee heard an oral presentation on analytical accountability, according to which the project would be conducted in two phases: phase I (internal preparation and blue print requirements) would last a maximum of three months, and phase II (technical implementation) would start during the third month of phase I and run for approximately three months. The cost of phase I and the preparation for phase II amount to approximately €60,000. The Committee recommended that the Court report annually on this issue at the Committee's April session.

3. International Public Sector Accounting Standards

49. The Committee welcomed the report of the Court on the International Public Sector Accounting Standards¹⁸ (IPSAS) and observed that the Court had included a proposed implementation schedule along with its proposed budget. The Committee requested the Court to ensure that it incorporated the budget of IPSAS in its proposed programme budget for 2012.

¹⁸ ICC-ASP/10/3.

¹⁵ Official Records ... Ninth session ... 2010 (ICC-ASP/9/20), vol. I, part I, B., paras. 36-37.

¹⁶ CBF/16/15.

¹⁷ Official Records ... Ninth session ... 2010 (ICC-ASP/9/20), vol. II, part B, paras. 35-36.

50. The Committee also noted that implementation of IPSAS would have a profound effect on the financial management and budgeting procedures of the Court. The Committee therefore reiterated its request that the Court identify potential impacts for the SAP system and amendments that will be required to the Financial Regulations and Rules of the Court, for its April session.¹⁹

4. Procurement

- 51. The Committee welcomed the report of the Court on procurement²⁰ and observed that Court had made considerable progress in enhancing the efficiency and transparency of its procurement practices, inter alia, by cooperating with other international organizations and by posting relevant information on the website of the Court. The Committee invited the Court to further improve the visibility of its procurement activities by adding additional information on all the procurement activities related to the permanent premises, and by centralizing all the information required for those who want to bid for any future services.
- 52. In addition, the Committee invited the Court to enhance its presentation of information in its report by providing time series over several years with graphs for the procurement activities. The Committee reiterated its previous recommendation from its fourteenth session ²¹ and the External Auditor's recommendation 14 ²² that the Court implement on an urgent basis the declaration of assets for all staff in the Procurement Unit and in the permanent premises project, and to formalize the process of assets declaration in written procedures.
- 53. The Committee invited the Court to provide an update at its seventeenth session on the procedures and practices relating to procurement for the permanent premises.

E. Governance

54. The Committee had before it the report of the Court on governance and heard a presentation by the Chair of the Study Group on Governance, ²³ Ambassador Pieter de Savornin Lohman (The Netherlands), in which he informed the Committee that the Study Group had commenced its work and would examine the following issues:

Cluster 1: Relationship between the Court and the Assembly

- (a) Extension of judges' terms;
- (b) Election process of judges and of their President/the President of the Court; and
- (c) Scope and mandate of judicial independence vis-à-vis administrative accountability (crosscutting with Cluster 2).

Cluster 2: Strengthening the institutional framework within the Court

- (a) Powers and competences of the President of the Court; and
- (b) Follow-up of the internal governance report.²⁴

Cluster 3: Increasing the efficiency of the criminal process

- (a) Expediting the criminal process; and
- (b) Reparations.
- 55. The Committee welcomed the briefing and emphasized the potential financial impact on the Court relating to governance structures. The Committee expressed its interest in the results of the Study Group and decided to provide to the Group a compilation of previous recommendations by the Committee on these issues.
- 56. The Committee also met with the United Nations Office of Internal Oversight Services' experts conducting the assurance mapping study who provided an update on their activities and sought input from the Committee. The Committee provided written responses

¹⁹ Official Records ... Ninth session ... 2010 (ICC-ASP/9/20), vol. II, part B, para. 65.

²⁰ CBF/16/2.

²¹ Official Records ... Ninth session ... 2010 (ICC-ASP/9/20), vol. II, part B, para. 44.

²² Ibid., part C, para. 62.

²³ Official Records ... Ninth session ... 2010 (ICC-ASP/9/20), vol. I, part III, ICC-ASP/9/Res.2.

²⁴ Report of the Court on measures to increase clarity on the responsibility of the different organs (ICC-ASP/9/34).

to the experts including the aforementioned compilation. The Committee expressed its support for this process and looked forward to receiving the report of the experts.

F. Human resources

57. The Committee had before it the report of the Court on human resources management. ²⁵ The Committee expressed concern about the lack of transparency in the recruitment process, the continued imbalance in geographic representation in the Court and the lack of comprehensive written administrative instructions. The Committee observed that the Court needed to improve the dissemination of information about the vacancies at the professional level, in particular as regards under and non-represented States. This was evidenced by the statistics on human resources submitted to the Committee (see annex II).

1. Management

- 58. The Committee invited the Court to consider budget neutral/low cost alternatives for reaching out to under and non-represented States, such as:
- (a) Liaising regularly with the Bureau's focal point on geographical representation and gender balance;
 - (b) Organizing regular briefings for embassies of such States in The Hague;
- (c) Organizing regular briefings for United Nations missions by the New York Liaison Office;
- (d) Exploring the use of modern telecommunications to hold video-conference information sessions with interested audiences;
- (e) Inviting officials from capitals to visit the Court for an information session or organize information sessions during some of the regional seminars held by the Court for other purposes; and
- (f) Explore the possibility of implementing a fast-track recruitment process for nationals of non-represented and under-represented States Parties, as well as other measures in the practice of the United Nations.
- 59. The Committee recommended that the Court should provide in the context of its human resources report a full account of costs, benefits, problems and prospects related to all forms of recruitment activities (competitive examinations, recruitment missions, etc).

2. Recruitment

60. The Court informed the Committee that it had considered the issue of establishing a confirmation board for recruitment processes as requested by the Committee at its fourteenth session.²⁶ The Court had decided not to establish such a board due to the concern that this would unduly delay recruitment. The Committee was of the view that, because recruitment in the Court was no longer at the same high levels, the process should be more manageable. The Committee noted that transparency was also very important and that the Court should make improvements in this regard. Therefore, the Committee recommended that the Court establish on a trial basis a confirmation board that includes a representative of Staff Council as is the practice in other international organizations and report to the Committee at its April session.

3. General temporary assistance

61. In response to the Committee's observation on whether the Court has a written policy on general temporary assistance (GTA), the Court advised that it operated with a fully standardized practice with regard to the principles for determining the use of GTA.

_

²⁵ ICC-ASP/10/9

²⁶ Official Records ... Ninth session ... 2010 (ICC-ASP/9/20), vol. II, part B, para. 55.

62. The Committee recalled its request in paragraph 69 of the report of its fifteenth session on need of standard policy and written directives for the use of GTAs in each organ and on the criteria used in such recruitment.

4. Use of consultants

The Committee noted that many consultants were hired by the Court to conduct various tasks. The Committee invited the Court to provide more details about the duration and criteria for remuneration of consultants in its future reports and develop a policy and criteria for the hiring of consultants.

5. Junior Professional Officers (JPO)

- The Committee took note of the information provided by the Court on its proposal for establishing a JPO programme and recommended that the Court refine its proposal to ensure all costs associated with a JPO programme are identified. The Committee recalled that the Court has 763 budgeted posts and a total of 1,120 persons working for the Court.²⁷ In this regard, it recommended that the Court identify concrete areas where the work of JPOs would be a contribution for the Court without entailing additional bureaucracy and costs. The Committee also recommended that the Court consider the number of JPOs per year that can be accommodated within the premises of the Court, the costs of additional workstations, as well as the costs for administering the programme. These costs should in principle be fully recovered from the sponsoring countries.
- The Committee recommended that the Court should review and improve all personnel policies and procedures as a matter of priority, with a view to making them simpler, transparent and relevant. These rules and procedures should be consolidated into a Human Resources Management Manual to be used as a main reference source by all programmes covering GTAs, consultants and others, and report to the Committee at its eighteenth session.

6. **Conditions of service**

- 66. The Court informed the Committee that in 2010 it had implemented improved conditions of service for internationally recruited professional staff serving at field duty stations in line with conditions applied by the United Nations funds and programmes. The Committee had concerns with the approach taken by the Court. The Committee recalled that, as mentioned in paragraph 20 above, any proposals with budget implications must be explicitly approved by the Assembly, after consideration by the Committee. In that regard, informing the Committee of a review of conditions of service in the field is not the equivalent of an authorization from the Assembly. The Committee was also concerned that the Court chose to adopt the conditions applied by the United Nations funds and programmes. The Committee pointed out that there were other options available to the Court and that the General Assembly had itself decided to harmonize the conditions applied by the funds and programmes with the United Nations Secretariat. The Committee recommended that any application of enhanced conditions of service at field duty stations take into account that the conditions applied by the United Nations funds and programmes will themselves be adjusted. The Committee requested the Court to make a full accounting of the costs of the changes for the conditions of service for internationally recruited professional staff serving at field duty stations, including an explanation of the decision to apply the conditions used by the United Nations funds and programmes and plans to follow the United Nations system as the conditions of the funds and programmes are harmonized with the United Nations Secretariat, and report to the Committee at its eighteenth session.
- Furthermore, the Court informed the Committee that it was considering offering a health premium subsidy scheme to eligible staff members who retire in or after 2011. The Court was of the view that it could absorb any costs for the next 10-15 years without increasing the programme budget.

20-E-011211 173

²⁷ Annex II, human resources table 6.

68. The Committee again emphasized that any proposal with direct financial implications for the programme budget must be reviewed by the Committee and approved explicitly by the Assembly, regardless of whether the Court could finance the proposal without increasing the budget. Flexibility and surplus funds should not be used by the Court to cover new long-term obligations without prior explicit approval of the Assembly. As there was insufficient time to properly discuss the specific proposal during this session, the Committee was not in a position to make a recommendation to the Assembly at this point. The Committee, noting that other international organizations offered a 50/50 ratio contribution scheme, was not convinced that the ratio proposed by the Court was appropriate and therefore requested the Court to re-submit the proposal with a more precise calculation on the basis of a 50/50 coverage for consideration at its seventeenth session.

7. Performance management

69. The Court informed the Committee that it continued to apply individual work plans as a basis for evaluating performance and that it planned to issue a new administrative instruction on the matter in the course of 2011. The Committee recommended that the Court consider establishing mechanisms to recognize exceptional service by individuals or teams and commemorating staff who had died in the line of duty, and report to the Committee at its eighteenth session.

8. Reclassifications

- 70. As regards reclassifications, the Committee welcomed that the Court would not request any reclassifications for the proposed programme budget for 2012, that it would review its approach to reclassification in the context of its revised human resources strategy and that the Committee would be receiving the proposed future approach by the Court for consideration at its eighteenth session.
- 71. The Committee welcomed the Court assuming the challenge of managing its range of functions, including new ones, with the resources allocated to existing staffing levels. In that regard, the Committee clarified that its recommendation to freeze the number of established positions meant that the Court should not put forward requests for new established positions until a comprehensive justification of all existing posts had been conducted. Hence there should be no net increase of established posts in the 2012 budget. The Committee understood that, should requirements and priorities within an organ change, an established post could be transferred within an organ or between organs as long as there was no net increase. The Committee recommended that the comprehensive justification of all positions start with the D-1 and P-5 levels in all organs. The Committee requested the Court to provide the justification for these positions at its seventeenth session.
- 72. The Committee also received a report on the skeleton of the Court and the possibility of zero-based budgeting. The Committee was of the view that both reports required further refinement. The Committee clarified that the purpose of the freeze, the consideration of zero-based budgeting and the skeleton was to promote a fundamental review of the processes established within the Court with a view to determining the core activities of the Court, the most efficient way to deliver core activities, and whether processes and procedures implemented during the establishment phase of the Court were still appropriate. The Committee recalled that the Court had had difficulty in defining its staffing requirements for the various court procedures, therefore the Committee recommended that the Court review the report on zero-based budgeting and the skeleton from this perspective and attempt to better define its core requirements. The revised versions of the two reports would thus be submitted by the Court to the Committee for consideration at its eighteenth session.

.

²⁸ CBF/16/12 and CBF/16/14.

9. Field offices

- 73. The Committee heard a presentation by the Registry on field offices wherein the Registry informed the Committee that it would reduce the field presence of the Court to two full field offices, two field presences, as well as a limited Registry presence in Nairobi, Kenya by the end of 2011. After an initial closing cost, this could be expected to have a positive impact on the budget. Equipment would be stored and re-used wherever practicable and economical. The Court informed the Committee that measures to support locally recruited staff in their search for alternate employments were already in place.
- 74. The Committee welcomed this approach as a positive indication of the development and implementation of a field office strategy and recommended that the informal presentation be converted into a formal document of the Assembly.

G. Legal aid

- 75. The Committee considered the report of the Court regarding the desirability of absolute thresholds for the purposes of indigence calculations, the actual expenditure on legal aid in the 2010 budget performance report, the report on the 2011 budget performance as at 31 March 2011 and the forecast for legal aid for 2012 provided by the Court.
- 76. The Committee observed that there was a very large overspend for legal aid in 2010, as well as a very high implementation rate already in the first quarter of 2011. The Committee noted that legal aid was an increasingly important cost driver and decided to pay special attention to this issue at its next session in the context of the 2012 budget. The Committee also recommended that the Court prepare a more comprehensive report with additional justification for the choice of the current cost-of-living indicators used to determine the threshold for indigence, as well as other possible options, such as International Civil Service Commission (ICSC), given the limited spectrum of countries covered by proposing the use of the Organisation for Economic Co-operation and Development (OECD) standards.
- 77. To facilitate an informed discussion, the Committee asked the Court to provide an update on the issues which have arisen, and the experience gained, in the determination of indigence of both detainees and their dependants. The update should discuss the methods applied for the collection of evidence, ways to identify concealed assets, the legal tools available for the liquidation of any assets, the role of the financial investigator, and any lessons to be learned from other international tribunals.

H. Premises of the Court

1. Permanent premises

- 78. The Committee had before it the "Interim report on the activities of the Oversight Committee" and heard presentations from the Chairperson of the Oversight Committee, Mr. Martin Strub, the Acting Project Director, Ms. Ann Janssens, and the Registry who briefed the Committee on the activities of the Oversight Committee, the Project Director's Office, and the Project Office on Permanent Premises, respectively. The Committee received a further presentation by the Project Manager, Mr. Peter Timmerman.
- 79. The Committee was informed that, despite the delay caused by the selection of the architect and the time required in the exercise of "value engineering", which consisted of a series of changes in the design, the project should remain within the approved budget of €190 million at 2014 prices, as well as the timeline now extended to December 2015 for moving into the new premises. The final design phase had started on 1 March 2011 and would take six months.

²⁹ CBF/16/10 and Add.1.

- 80. The Committee was also informed that the budget costs related to the project but not related to the construction ("Box 4 costs") had been estimated by the Court to amount to approximately €42.2 million, which would need to be disbursed between 2011 and 2015. This amount was in addition to the approved budget of €190 million, as the Box 4 costs, although referred to in prior Assembly resolutions on the permanent premises, had not been susceptible to quantification until the pre-design phase had concluded.
- 81. The report of the Oversight Committee had divided the Box 4 costs between the integrated user equipment ("3gv elements"), estimated at €22.1 million, and the non-integrated user equipment ("2gv elements"), and estimated at €20.1 million. For 2011 the Court estimated that approximately €2.5 million would be required to finance activities in Box 4.
- 82. The Chair of the Oversight Committee specifically requested the views of the Committee on financing options for the Box 4 elements. The Oversight Committee had identified three options: an increase of the host State loan up to €212.1 million, under the same conditions (to cover the full 3gv budget); a commercial loan with interest at the charge of the regular budget; an increase of the annual budget of the Court; and the use of the portion of the host State loan that remains unused and/or one-time payments received in order to pay for the 3gv budget. Given the urgency of integrating the 3gv elements into the final design, the Oversight Committee sought the views of the Committee on an expeditious basis.
- 83. The Committee noted that the information provided concerning the costs of Box 4 was still an initial estimate that had not yet been verified by the Oversight Committee. From this perspective, the Committee was not in a position to endorse the costs. The Committee welcomed the clarification that the Oversight Committee would be undertaking a detailed verification of the cost estimates.
- 84. The Committee recommended that particular attention be paid to the 2gv costs to ensure that the Court's current and projected capital replacement plans are fully integrated into the 2gv calculations to avoid double counting; to ensure that new acquisitions will be compatible with the new premises, and that existing equipment be reviewed to provide for maximum use with a view to decreasing the 2gv estimates. For example, the Court informed that it had calculated that it would use 50 per cent of the current furniture. The Committee considered this to be a low estimate given that most of the existing furniture and equipment is new and in excellent condition. The Committee strongly recommended that this estimate be scrutinized carefully by the Oversight Committee with active support from the Court. The Committee also recommended that the Court review its forecasted staffing levels with a view to furnishing only those offices that would be required in the new premises (scalability).
- 85. With respect to the financing options, the Committee made several observations.
- 86. The Committee concurred with the Chair of the Oversight Committee that costs and financing for Box 4 were an inevitable and foreseeable part of the project. Given the stage of the project development, it is important for the Assembly to consider the costs and financing options.
- 87. The Committee noted that there are only four main options for financing the Box 4 costs:
 - Option 1: Using the existing financing mechanisms of the construction project (the host State loan and/or the funds provided by States Parties that made one-time payments);
 - Option 2: Taking a commercial loan;
 - Option 3: Direct payment by States Parties through either the regular budget or through a special project budget; and
 - *Option 4:* Some combination of the preceding options.
- 88. The appropriateness, feasibility and desirability of any of the options depended to some extent on the size of the costs. However the terms and conditions of the host State loan and the one-time payments would also have to be considered to determine the feasibility of using option 1.

- The Committee generally agreed that the 3gv and 2gv costs could be separated and subject to separate financing mechanisms, as well as that the 3gv costs should be dealt with as soon as possible to avoid further delays in the project.
- The Committee recommended that a financing strategy be developed to deal not only with the Box 4 costs but for any other cost overruns that the project could potentially face. This is particularly important given the reduction of the construction cushion and expenditures already made against the contingency fund of the project.
- The Committee finally recommended that the issues of governance identified by the External and Internal auditors be addressed as quickly as possible to avoid any further delays.

2. **Interim premises**

- The Committee noted that the Bureau of the Assembly had considered the issue of interim premises at its 4th meeting on 23 March 2011 and had requested the Committee to "take up the matter of interim premises at its forthcoming session".
- The Committee had before it a report of the Court to the Bureau on its activities and heard a presentation from the Registrar, as well as from the representative of the host State, Ambassador Joost Andriessen, on the issue of the interim premises.
- The Court informed the Committee that, as requested by the Assembly, it had continued its formal discussions with the host State on aspects relating to interim premises. Concerning the rent, the Court informed the Committee that it had exhausted its discussion with the host State on extending the rent-free period for the interim premises beyond 30 June 2012. 30 After the approval of the Bureau, a joint letter by the Registrar and the host State, dated 6 April 2011, had been sent to the Rijksgebouwendienst (RGD)³¹ with the request to assist the Court in negotiating the lease at a cost of €12,000. This cost would be shared equally between the Court and the Ministry of Foreign Affairs. The Registrar assured the Committee that the negotiations would be closely monitored together with the host State and that she would report to the Committee and the Bureau on the results of the negotiations.
- 95. The Committee noted that the Bureau had decided that the consideration of interim rent should proceed on two tracks: one that deals with negotiating the lease and the other to determine who will pay the interim rent as of 1 July 2012.
- 96. The Committee made the following observations.
- 97. The issue of negotiating the best lease arrangements for the interim premises was a technical matter and the Court should proceed proactively with speed and diligence in its discussions with the host State and the RGD. The Court will need to reassure the Assembly that it has made best efforts to achieve the best terms possible. The Court must also look at possible cost saving measures within the temporary premises to lower potential rental costs such as reviewing its parking needs and the possibility of staff contributions to their parking, as well as minimizing the amount of space that it requires.
- The issue of who should pay the interim rent as of 1 July 2012 was a political issue that was firmly in the domain of the Assembly of States Parties and the host State. This was not a technical matter that either the Court or the Committee could resolve.
- 99. However, at a technical level, the Committee noted that the issue of who will pay needed to be resolved quickly as financial liabilities could be incurred and financial decisions would be required that could have a direct and immediate impact on the Court's proposed programme budget for 2012.
- In this respect, the Committee recommended that the Bureau appoint, as a matter of priority, one member to act as the main interlocutor with the host State on this issue. The Committee recommended that the member should preferably be based in New York in order to facilitate a direct interaction with the Bureau.

20-E-011211 177

³⁰ This would imply that as of 1 July 2012 the Court would have to bear a cost of €3.11 million for the period between 1 July and 31 December 2012 and thereafter €6.226 million per year.

31 A government building agency which leases the building from the landlord.

- 101. The Committee noted that the Court had specific requirements in terms of courtroom facilities, security, archiving and access that could not be replicated without incurring capital, moving, business disruption and other costs that would likely offset any savings in rental costs for a short-term lease. Therefore, the Committee was of the view that it would be highly unlikely that a move to lower cost rental premises in The Hague would provide a substantial cost saving.
- 102. The Committee noted that, in its report to the Bureau on interim premises, the Court informed that it had begun studying alternatives to staying in the current interim premises, including "the alternative ... if another State was prepared, at relatively short notice, to provide premises for the Court at nominal or no charge". The Committee recommended that the evaluation of any offers would have to include a detailed cost-benefit analysis in order to avoid additional financial consequences for States Parties, given that under the current scenario the cost associated to interim premises will represent €6.23 million a year.

Office space for the translation teams of the Secretariat

103. The Committee recalled its prior recommendations that the Court continue to provide the requisite office space for the translation teams of the Secretariat in the Haagse Veste, which had been possible during the prior years, thus avoiding any budgetary implications for the rental of office space under Major Programme IV. 32

I. Other matters

1. Judges' pension

- 104. At its ninth session, the Assembly decided that the issue of the regime that should apply to the two judges elected at the sixth session of the Assembly be referred to the Committee on Budget and Finance for its opinion.³³
- 105. In this connection, the Committee had before it the "Report of the Court on the applicability of the former pension regime to Judges Cotte and Nsereko". ³⁴ The Committee noted that the report set out legal principles of this issue and in this connection recalled that its mandate was solely related to administrative and budgetary questions. Therefore, the Committee was not in a position to provide any views on the legal basis of the argument presented by the Presidency.
- 106. The Committee noted that, should the Assembly so decide, from a budgetary perspective, the costs, according to the information provided, of changing the pension provisions for judges Cotte and Nsereko would be an additional €852,493 that would have to be added to the 2012 budget.

2. Documentation of the Committee on Budget and Finance

107. The Committee reiterated the importance of receiving on time all of the documents requested for each session in order to accomplish its work in a timely and comprehensive manner for the Assembly. While there had been some improvement in presentation of documents available in both working languages, the Committee reiterated that, with accumulated experience, the Court should now be in a position to identify and proactively provide recurrent documents. The Committee reminded the Court that it must provide all necessary information to allow the Committee to conduct its work.

3. Dates for the seventeenth session of the Committee

108. The Committee decided to hold its seventeenth session in The Hague from 22 to 31 August 2011.

34 ICC-ASP/10/17.

178 20-E-011211

.

³² Official Records ... Ninth session ... 2010 (ICC-ASP/9/20), vol. II, part B, para. 89.

³³ Official Records ... Ninth session ... 2010 (ICC-ASP/9/20), vol. I, part II, para. 35.

Annex I
Status of contributions as at 11 April 2011 (in euros)

	Charles Davidson	Prior Years' Assessed	Prior Years'	Prior Years' Outstanding	2011 Assessed	2011 Contributions	2011 Outstanding	Total Outstanding
	States Parties	Contributions	Receipts	Contributions	Contributions	Received	Contributions	Contributions
	Afghanistan	18,996	18,996	-	6,153	40	6,113	6,113
	Albania	63,084	63,084	-	15,382	15,372	10	10 467
3.		68,662	68,662	2.426	10,767	300	10,467	10,467
	2	25,307	22,881	2,426	3,076	12 110	3,076	5,502
	Argentina	6,393,177	6,393,177	<u>-</u>	441,461	13,118	428,343	428,343
	Australia	18,299,016	18,299,016	-	2,973,322	2,973,322	-	-
	Austria	9,282,915	9,282,915	- 0.075	1,309,000	1,309,000	15 202	24.257
8.	Bangladesh	8,975		8,975	15,382	-	15,382	24,357
	Barbados	95,949	95,949	-	12,306	362	11,944	11,944
	Belgium	11,538,239	11,538,239	-	1,653,555	1,653,555	-	-
	Belize	10,614	10,614	-	1,538	40	1,498	1,498
	Benin	18,388	18,388	-	4,615	624	3,991	3,991
13.	Bolivia (Plurinational State of)	78,695	69,274	9,421	10,767		10,767	20.199
1.4	· · · · · · · · · · · · · · · · · · ·			9,421		245		20,188
	Bosnia and Herzegovina Botswana	62,518	62,518	-	21,535		21,290	21,290
		144,117	144,117		27,687	27,687	2 442 962	2 442 062
	Brazil	13,956,308	13,956,308	-	2,478,025	35,162	2,442,863	2,442,863
	Bulgaria	223,404	223,404	-	58,451	58,451	-	-
18.		20,432	20,432	-	4,615	129	4,486	4,486
	Burundi	8,990	2,077	6,913	1,538	-	1,538	8,451
20.		18,388	18,388	-	4,615	39	4,576	4,576
21.		31,026,274	31,026,274	-	4,932,977	4,932,977	-	-
22.	•	10,614	2,913	7,701	1,538	-	1,538	9,239
23.		7,455	1,644	5,811	3,076	-	3,076	8,887
	Chile	439,812	439,812	-	363,013	2,162	360,851	360,851
25.	Colombia	1,419,433	1,419,433	-	221,499	4,870	216,629	216,629
26.	Comoros	6,183	555	5,628	1,538	-	1,538	7,166
27.	Congo	12,433	6,094	6,339	4,615	-	4,615	10,954
28.	Cook Islands	3,305	1	3,304	1,538	-	1,538	4,842
29.	Costa Rica	327,142	327,142	-	52,298	2,142	50,156	50,156
30.	Croatia	543,169	543,169	-	149,204	149,204	-	-
31.	Cyprus	445,974	445,974	-	70,757	70,757	-	-
32.	Czech Republic	637,375	637,375	-	536,828	536,828	-	-
33.	Democratic Republic of							
	the Congo	32,460	32,460	-	4,615	4,615	-	-
	Denmark	7,760,368	7,760,368	-	1,132,108	1,132,108	-	-
	Djibouti	10,418	5,197	5,221	1,538	-	1,538	6,759
36.	Dominica	10,614	9,318	1,296	1,538	-	1,538	2,834
37.	Dominican Republic	245,825	146,467	99,358	64,604	-	64,604	163,962
38.	Ecuador	246,434	246,434	-	61,528	845	60,683	60,683
39.	Estonia	186,722	186,722	-	61,528	61,528	-	-
40.	Fiji	38,077	38,077	-	6,153	4,871	1,282	1,282
41.	Finland	5,837,422	5,837,422	-	870,616	870,616	-	
42.	France	65,607,369	65,607,369	-	9,418,342	5,253,517	4,164,825	4,164,825
43.	Gabon	101,927	50,929	50,998	21,535	-	21,535	72,533
44.	Gambia	10,614	9,322	1,292	1,538	-	1,538	2,830
45.	Georgia	34,795	34,795	-	9,229	9,229	-	-
46.	Germany	91,268,907	91,268,907	-	12,333,213	6,345,084	5,988,129	5,988,129
47.	Ghana	46,150	40,481	5,669	9,229	-	9,229	14,898
	Greece	6,168,101	6,168,101	-	1,062,890	24,085	1,038,805	1,038,805
	Guinea	20,841	4,347	16,494	3,076	-	3,076	19,570
	Guyana	8,990	8,990	· -	1,538	1,538	-	-
	Honduras	57,527	40,510	17,017	12,306	-	12,306	29,323
	Hungary	2,104,218	2,104,218	-	447,613	447,613	-	. ,,
	Iceland	385,690	385,690	-	64,604	64,604	-	-
	Ireland	4,324,266	4,324,266	-	766,019	766,019	-	-
	Italy	52,989,882	52,989,882	-	7,689,415	2,080,984	5,608,431	5,608,431
- 55.		22,707,002	22,707,002		7,507,713	2,000,704	2,000,731	2,000,431

Total Outstanding Contributions	2011 Outstanding Contributions	2011 Contributions Received	2011 Assessed Contributions	Prior Years' Outstanding Contributions	Prior Years' Receipts	Prior Years' Assessed Contributions	States Parties	
10,734,596	10,734,596	8,538,932	19,273,528	-	65,221,461	65,221,461	Japan	56.
21,048	21,048	487	21,535	_	123,891	123,891	Jordan	
-	-	18,458	18,458	-	83,892	83,892	Kenya	58.
-	-	58,451	58,451	-	204,638	204,638	Latvia	59.
4,534	1,538	-	1,538	2,996	7,618	10,614	Lesotho	60.
4,800	1,538	-	1,538	3,262	5,728	8,990	Liberia	61.
-	-	13,844	13,844	-	81,730	81,730	Liechtenstein	62.
-	-	99,982	99,982	-	336,881	336,881	Lithuania	63.
-	-	138,437	138,437	-	874,133	874,133	Luxembourg	64.
11,812	4,615	-	4,615	7,197	1,847	9,044	Madagascar	
3,135	1,538	-	1,538	1,597	9,398	10,995	Malawi	66.
2,618	2,618	1,997	4,615	-	18,388	18,388	Mali	67.
-	-	26,149	26,149	-	164,007	164,007	Malta	68.
3,756	1,538	-	1,538	2,218	8,396	10,614	Marshall Islands	69.
	-	16,920	16,920	-	116,751	116,751	Mauritius	70.
3,533,165	3,533,165	90,812	3,623,977	-	16,516,789	16,516,789	Mexico	71.
3,036	3,036	40	3,076	-	12,152	12,152	Mongolia	72.
20	20	6,133	6,153	-	11,465	11,465	Montenegro	73.
-	-	12,306	12,306	-	67,377	67,377	Namibia	74.
	-	1,538	1,538	-	10,614	10,614	Nauru	75.
-	-	2,853,343	2,853,343	-	19,023,861	19,023,861	Netherlands	76.
-	-	419,926	419,926	-	2,591,529	2,591,529	New Zealand	77.
7,287	3,076	-	3,076	4,211	7,941	12,152	Niger	78.
231,410	119,979	-	119,979	111,431	430,163	541,594	Nigeria	79.
-	-	1,339,764	1,339,764	-	7,933,582	7,933,582	Norway	80.
20,104	20,104	13,736	33,840	-	223,170	223,170	Panama	81.
10,572	10,572	195	10,767	-	91,498	91,498	Paraguay	82.
356,061	138,437	-	138,437	217,624	710,695	928,319	Peru	83.
-	-	1,273,622	1,273,622	-	5,572,065	5,572,065	Poland	84.
-	-	786,015	786,015	-	5,296,742	5,296,742	Portugal	85.
4,050,542	3,476,311	-	3,476,311	574,231	20,522,098	21,096,329	Republic of Korea	86.
3,076	3,076	-	3,076	-	-	-	Republic of Moldova	87.
-	-	272,260	272,260	-	859,540	859,540	Romania	88.
1,500	1,500	38	1,538	-	6,183	6,183	Saint Kitts and Nevis	89.
1,794	1,538	-	1,538	256	-	256	Saint Lucia	90.
							Saint Vincent and the	91.
1,512	1,512	26	1,538	-	10,418	10,418	Grenadines	
-	-	1,538	1,538	-	10,496	10,496	Samoa	
-	-	4,615	4,615	-	31,223	31,223	San Marino	
19,637	9,229	-	9,229	10,408	39,822	50,230	Senegal	
56,062	56,062	851	56,913	-	238,729	238,729	Serbia	
-	-	3,076	3,076	-	513	513	Seychelles	
2,836	1,538	-	1,538	1,298	9,316	10,614	Sierra Leone	
-	-	218,423	218,423	-	728,902	728,902	Slovakia	
-	-	158,434	158,434	-	963,305	963,305	Slovenia	99.
-	-	592,203	592,203	-	3,305,684	3,305,684	South Africa	100.
4,766,933	4,766,933	119,898	4,886,831	-	29,721,044	29,721,044	Spain	
4,576	4,576	39	4,615	-	6,382	6,382		102.
-	-	1,636,635	1,636,635	-	11,032,664	11,032,664		103.
1,689,060	1,689,060	49,095	1,738,155	-	12,732,263	12,732,263	Switzerland	
	-	3,076	3,076	-	12,152	12,152	Tajikistan	
20,129	10,767	_	10,767	9,362	51,480	60,842	The former Yugoslav Republic of Macedonia	106.
2,977	1,538	-	1,538	1,439	9,057	10,496	Timor-Leste	107
-,///		67,680	67,680		285,532	285,532		
9,115	9,115	114	9,229	<u>-</u>	49,931	49,931	=	100.
7,618,642	7,618,642	2,539,569	10,158,211	_	67,660,246	67,660,246	United Kingdom	
7,010,042	,,010,042	2,007,007	10,100,211		0.,000,240	07,000,240	United Republic of	
12,143	12,143	163	12,306	-	65,207	65,207	Tanzania	
40,445	40,445	1,086	41,531	-	405,145	405,145	Uruguay	112.
							Venezuela (Bolivarian	
	471,882	11,110	482,992	-	2,185,095	2,185,095	Republic of)	
471,882								
471,882 12,307 54,570,789	6,153 53,363,242	50,244,658	6,153 103,607,900	6,154 1,207,547	13,378 609,173,299	19,532 610,380,846	Zambia Total	114.

Annex II

Human resources tables

Table 1: Geographical representation of ICC Professional staff

Status as at 31 March 2011

Total number of professionals: 318* Total number of nationalities: 75

Distribution per region:

Region	Nationality	Total
Africa	Benin	1
	Burkina Faso	1
	Cameroon	1
	Congo, Democratic Republic of the	2
	Côte d'Ivoire	1
	Egypt	4
	Gambia	2
	Ghana	2
	Guinea	1
	Kenya	3
	Lesotho	1
	Malawi	1
	Mali	2
	Niger	3
	Nigeria	5
	Rwanda	1
	Senegal	2 3 5 1 3 8 1
	Sierra Leone	3
	South Africa	8
	Togo	
	Tunisia	1
	Uganda	2
	United Republic of Tanzania	2
	Zimbabwe	1
	Total	52
Asia	Cyprus	1
	Iran (Islamic Republic of)	4
	Japan	4
	Jordan	1
	Lebanon	2
	Mongolia	1
	Palestinian Territory, Occupied	1
	Philippines	1
	Republic of Korea	2
	Singapore	3
	Sri Lanka	1
	Total	21
Eastern Europe	Albania	1
	Bosnia and Herzegovina	1
	Bulgaria	1
	Croatia	5
	Georgia	1
	Poland	1
	Romania	6
	Russian Federation	1
	Serbia	4
	The former Yugoslav Republic of Macedonia	1
	Ukraine	1
	Total	

^{*} Excluding 36 language staff.

20-E-011211 **181**

Region	Nationality		Total
GRULAC	Argentina		4
	Brazil		2
WEOG	Chile		
	Colombia		5
	Costa Rica		1
	Ecuador		2 2 3 4 2
	Mexico		2
	Peru		3
	Trinidad and Tobago		4
	Venezuela (Bolivarian Republic of)		2
		Total	26
WEOG	Australia		16
	Austria		3
	Belgium		11
	Canada		14
	Denmark		1
	Finland		3
	France		45
	Germany		16
	Greece		2
	Ireland		4
	Italy		10
	Netherlands		17
	New Zealand		4
	Portugal		3 8
	Spain		8
	Sweden		1
	Switzerland		1
	United Kingdom		26
	United States of America		11
		Total	196

Table 2: Geographical representation of professional staff* Status as at 31 March 2011

Number of staff per post, per region:

Grade	Region	Nationality		Total
D-1	Africa	Lesotho		1
			Africa Total	1
	GRULAC	Ecuador		1
			GRULAC Total	1
	WEOG	Belgium		2
		France		1
		Italy		1
		Netherlands		1
			WEOG Total	5
			D-1 Total	7
P-5	Africa	Kenya		1
		Mali		1
		Senegal		1
		South Africa		3
			Africa Total	6
	Asia	Philippines		1
		Singapore		1
			Asia Total	2
	Eastern Europe	Serbia		1
			Eastern Europe Total	1
	GRULAC	Argentina		1
		Ecuador		1
			GRULAC Total	2

^{*} Excluding 36 language staff.

Grade	Region	Nationality	Total				
	WEOG	Australia	1				
		Canada	1				
		Finland	1				
		France	3				
		Germany	5				
		Ireland	1				
		Italy	2				
		Spain	2				
		United Kingdom	1				
		United States of America	2				
		WEOG Total	19				
P-4	Africa	P-5 Total Congo, Democratic Republic of the	30 1				
r-4	Allica	Côte d'Ivoire	1				
		Niger	1				
		Nigeria	1				
		Sierra Leone	1				
	•	Africa Total					
	Asia	Iran (Islamic Republic of)	<u>5</u>				
	11010	Japan	1				
		Jordan	1				
		Asia Total	4				
	Eastern Europe	Croatia	1				
	Romania						
		Eastern Europe Total	1 2				
	GRULAC	Colombia Colombia					
	GROLME	Peru	1 1				
		Trinidad and Tobago	3				
		GRULAC Total	5				
	WEOG	Australia	4				
	WLOG	Belgium	1				
		Canada	3				
		Denmark	1				
		Finland	1				
		France	6				
		Germany	3				
		Italy	2				
		Netherlands	6				
		Portugal	1				
		Spain	1				
		United Kingdom	9				
		United States of America	1				
		WEOG Total	39				
		P-4 Total	55				
P-3	Africa	Benin	1				
		Burkina Faso	1				
		Congo, Democratic Republic of the	1				
		Egypt	1				
		Kenya	1				
		Malawi	1				
		Mali	1				
		Niger	2				
		Nigeria	3				
		South Africa	4				
		United Republic of Tanzania	1				
	 	Africa Total					
	Asia	Iran (Islamic Republic of)	1				
		Mongolia	1				
		Republic of Korea	1				
		Singapore	2				
		Asia Total	5				
	Eastern Europe	Albania	1				
		Poland	1				
		Serbia	1				
		Ukraine	1				
	-	Eastern Europe Total	4				

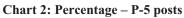
Grade	Region	Nationality	Total
	GRULAC	Argentina	1
		Brazil	1
		Colombia	4
		Costa Rica	1
		Mexico	1
		Trinidad and Tobago Venezuela (Bolivarian Republic of)	1 1
		GRULAC Total	
	WEOG	Australia	7
		Austria	2
		Belgium	7
		Canada	5
		Finland	1
		France	14
		Germany Greece	4
		Ireland	3
		Italy	4
		Netherlands	3
		New Zealand	2
		Portugal	2
		Spain	3
		Switzerland	1
		United Kingdom	7
		United States of America WEOG Total	70
		P-3 Total	
P-2	Africa	Egypt	3
		Gambia	1
		Ghana	2
		Kenya	1
		Rwanda	1
		Senegal Sierra Leone	2 2
		South Africa	1
		Togo	1
		Tunisia	1
		Uganda	1
		United Republic of Tanzania	1
		Zimbabwe	1
	A :	Africa Total	
	Asia	Cyprus Iran (Islamic Republic of)	1 1
		Japan	3
		Lebanon	2
		Palestinian Territory, Occupied	1
		Republic of Korea	1
		Sri Lanka	1
		Asia Total	
	Eastern Europe	Croatia	3
		Georgia	1
		Romania Serbia	3 2
		Eastern Europe Total	
	GRULAC	Argentina Lustern Europe Total	2
	GROEFIC	Brazil	1
		Mexico	1
		Peru	1
		GRULAC Total	
	WEOG	Australia	4
		Austria	1
		Canada France	4 18
		Germany	18
		Greece	1
		Italy	1
		•	

New Zealand Spain Sweden United Kingdom United States of America ### WEOG Total P-2 Total P-2 Total 9 P-1 Africa Cameroon Gambia Guinea Nigeria Uganda ### Africa Total Eastern Europe Bosnia and Herzegovina Bulgaria Croatia Romania Russian Federation The former Yugoslav Republic of Macedonia #### Eastern Europe Total GRULAC Chile Peru Venezuela (Bolivarian Republic of) GRULAC Total WEOG Belgium Canada France Netherlands Spain United Kingdom ###################################	Grade	Region	Nationality	Total
Spain Sweden United Kingdom United States of America ### WEOG Total 5 P-2 Total 9 P-1 Africa Cameroon Gambia Guinea Nigeria Uganda ### Africa Total Eastern Europe Bosnia and Herzegovina Bulgaria Croatia Romania Russian Federation The former Yugoslav Republic of Macedonia #### Eastern Europe Total GRULAC Chile Peru Venezuela (Bolivarian Republic of) GRULAC Total WEOG Belgium Canada France Netherlands Spain United Kingdom ###################################			Netherlands	6
Sweden United Kingdom United States of America ### WEOG Total 5 P-2 Total 9 P-1 Africa Cameroon Gambia Guinea Nigeria Uganda ### Africa Total Eastern Europe Bosnia and Herzegovina Bulgaria Croatia Romania Russian Federation The former Yugoslav Republic of Macedonia #### Eastern Europe Total GRULAC Chile Peru Venezuela (Bolivarian Republic of) GRULAC Total WEOG Belgium Canada France Netherlands Spain United Kingdom ###################################			New Zealand	2
United Kingdom United States of America WEOG Total 5			Spain	1
United States of America WEOG Total 5 P-2 Total 9 P-1 Africa Cameroon Gambia Guinea Nigeria Uganda Africa Total Eastern Europe Bosnia and Herzegovina Bulgaria Croatia Romania Russian Federation The former Yugoslav Republic of Macedonia Eastern Europe Total GRULAC Chile Peru Venezuela (Bolivarian Republic of) GRULAC Total WEOG Belgium Canada France Netherlands Spain United Kingdom WEOG Total P-1 Total 2			Sweden	1
P-1 Africa Cameroon Gambia Guinea Nigeria Uganda Eastern Europe Bosnia and Herzegovina Bulgaria Croatia Romania Russian Federation The former Yugoslav Republic of Macedonia Eastern Europe Total GRULAC Chile Peru Venezuela (Bolivarian Republic of) GRULAC Total WEOG Belgium Canada France Netherlands Spain United Kingdom WEOG Total P-1 Total 2			United Kingdom	8
P-1 Africa Cameroon Gambia Guinea Nigeria Uganda Africa Total Eastern Europe Bosnia and Herzegovina Bulgaria Croatia Romania Russian Federation The former Yugoslav Republic of Macedonia Eastern Europe Total GRULAC Chile Peru Venezuela (Bolivarian Republic of) GRULAC Total WEOG Belgium Canada France Netherlands Spain United Kingdom WEOG Total P-1 Total 2			United States of America	4
P-1 Africa Cameroon Gambia Guinea Nigeria Uganda Africa Total Eastern Europe Bosnia and Herzegovina Bulgaria Croatia Romania Russian Federation The former Yugoslav Republic of Macedonia Eastern Europe Total GRULAC Chile Peru Venezuela (Bolivarian Republic of) GRULAC Total WEOG Belgium Canada France Netherlands Spain United Kingdom WEOG Total P-1 Total 2			WEOG Total	55
Gambia Guinea Nigeria Uganda Africa Total Eastern Europe Bosnia and Herzegovina Bulgaria Croatia Romania Russian Federation The former Yugoslav Republic of Macedonia Eastern Europe Total GRULAC Chile Peru Venezuela (Bolivarian Republic of) GRULAC Total WEOG Belgium Canada France Netherlands Spain United Kingdom WEOG Total P-1 Total 2			P-2 Total	97
Guinea Nigeria Uganda Africa Total Eastern Europe Bosnia and Herzegovina Bulgaria Croatia Romania Russian Federation The former Yugoslav Republic of Macedonia Eastern Europe Total GRULAC Chile Peru Venezuela (Bolivarian Republic of) GRULAC Total WEOG Belgium Canada France Netherlands Spain United Kingdom WEOG Total P-1 Total 2	P-1	Africa		1
Nigeria Uganda Africa Total Eastern Europe Bosnia and Herzegovina Bulgaria Croatia Romania Russian Federation The former Yugoslav Republic of Macedonia Eastern Europe Total GRULAC Chile Peru Venezuela (Bolivarian Republic of) GRULAC Total WEOG Belgium Canada France Netherlands Spain United Kingdom WEOG Total P-1 Total 2				1
Uganda Africa Total Eastern Europe Bosnia and Herzegovina Bulgaria Croatia Romania Russian Federation The former Yugoslav Republic of Macedonia Eastern Europe Total GRULAC Chile Peru Venezuela (Bolivarian Republic of) GRULAC Total WEOG Belgium Canada France Netherlands Spain United Kingdom WEOG Total P-1 Total 2			Guinea	1
Eastern Europe Bosnia and Herzegovina Bulgaria Croatia Romania Russian Federation The former Yugoslav Republic of Macedonia Eastern Europe Total GRULAC Chile Peru Venezuela (Bolivarian Republic of) GRULAC Total WEOG Belgium Canada France Netherlands Spain United Kingdom WEOG Total P-1 Total 2			Nigeria	1
Eastern Europe Bosnia and Herzegovina Bulgaria Croatia Romania Russian Federation The former Yugoslav Republic of Macedonia Eastern Europe Total GRULAC Chile Peru Venezuela (Bolivarian Republic of) GRULAC Total WEOG Belgium Canada France Netherlands Spain United Kingdom WEOG Total P-1 Total 2			Uganda	1
Eastern Europe Bosnia and Herzegovina Bulgaria Croatia Romania Russian Federation The former Yugoslav Republic of Macedonia Eastern Europe Total GRULAC Chile Peru Venezuela (Bolivarian Republic of) GRULAC Total WEOG Belgium Canada France Netherlands Spain United Kingdom WEOG Total P-1 Total 2			Africa Total	
Croatia Romania Russian Federation The former Yugoslav Republic of Macedonia Eastern Europe Total GRULAC Chile Peru Venezuela (Bolivarian Republic of) GRULAC Total WEOG Belgium Canada France Netherlands Spain United Kingdom WEOG Total P-1 Total 2		Eastern Europe	Bosnia and Herzegovina	1
Romania Russian Federation The former Yugoslav Republic of Macedonia Eastern Europe Total GRULAC Chile Peru Venezuela (Bolivarian Republic of) GRULAC Total WEOG Belgium Canada France Netherlands Spain United Kingdom WEOG Total P-1 Total 2			Bulgaria	1
Russian Federation The former Yugoslav Republic of Macedonia Eastern Europe Total GRULAC Chile Peru Venezuela (Bolivarian Republic of) GRULAC Total WEOG Belgium Canada France Netherlands Spain United Kingdom WEOG Total P-1 Total 2			Croatia	1
The former Yugoslav Republic of Macedonia Eastern Europe Total GRULAC Chile Peru Venezuela (Bolivarian Republic of) GRULAC Total WEOG Belgium Canada France Netherlands Spain United Kingdom WEOG Total P-1 Total 2			Romania	2
Macedonia Eastern Europe Total GRULAC Chile Peru Venezuela (Bolivarian Republic of) GRULAC Total WEOG Belgium Canada France Netherlands Spain United Kingdom WEOG Total P-1 Total 2			Russian Federation	1
Eastern Europe Total GRULAC Chile Peru Venezuela (Bolivarian Republic of) GRULAC Total WEOG Belgium Canada France Netherlands Spain United Kingdom WEOG Total P-1 Total 2				
Peru Venezuela (Bolivarian Republic of) GRULAC Total WEOG Belgium Canada France Netherlands Spain United Kingdom WEOG Total P-1 Total 2			Macedonia	1
Peru Venezuela (Bolivarian Republic of) GRULAC Total WEOG Belgium Canada France Netherlands Spain United Kingdom WEOG Total P-1 Total 2			1	7
Venezuela (Bolivarian Republic of) GRULAC Total WEOG Belgium Canada France Netherlands Spain United Kingdom WEOG Total P-1 Total 2		GRULAC	Chile	1
WEOG Belgium Canada France Netherlands Spain United Kingdom WEOG Total P-1 Total 2			Peru	1
WEOG Belgium Canada France Netherlands Spain United Kingdom P-1 Total 2				1
Canada France Netherlands Spain United Kingdom WEOG Total P-1 Total 2				3
France Netherlands Spain United Kingdom WEOG Total P-1 Total 2		WEOG	•	1
Netherlands Spain United Kingdom WEOG Total P-1 Total 2			Canada	1
Spain United Kingdom WEOG Total P-1 Total 2				3
United Kingdom WEOG Total P-1 Total 2			Netherlands	1
WEOG Total P-1 Total 2			Spain	1
P-1 Total 2			United Kingdom	1
			WEOG Total	8
GRAND TOTAL 31			P-1 Total	23
			GRAND TOTAL	318

Percentage of staff per post, per region

Chart 1: Percentage - D-1 posts

Due to the limited number of only seven positions concerned, statistic and graphic representations could be misleading, please refer to the exact numbers in table above.



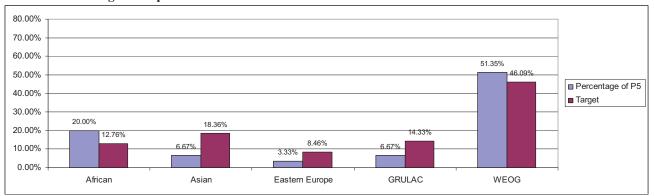


Chart 3: Percentage – P-4 posts

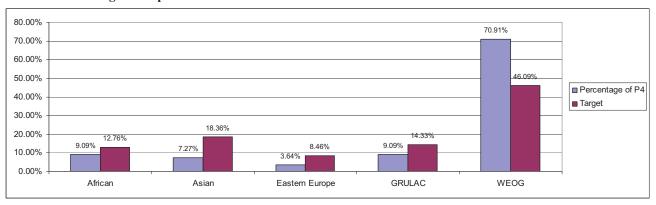


Chart 4: Percentage – P-3 posts

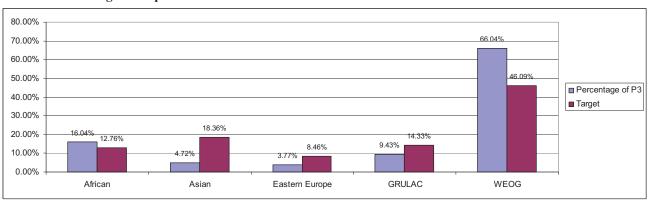


Chart 5: Percentage - P-2 posts

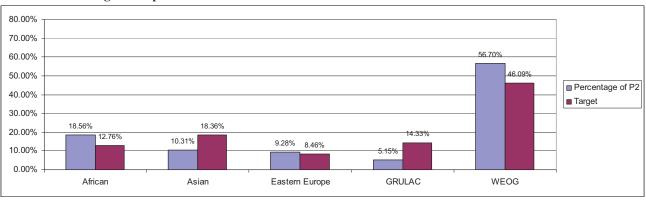


Chart 6: Percentage – P-1 posts

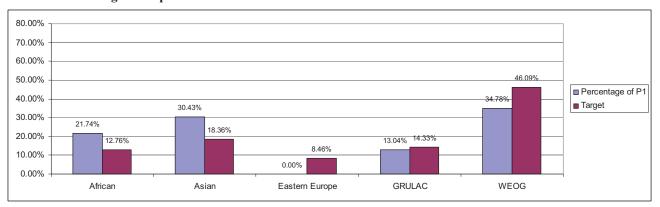


Table 3: Geographical representation of Professional staff Situation effective 31 March 2011.

Region	Country	Assessment 2011 Desirable range Midpoint No. of	staff
African	Benin	0.00445% 1.12 - 1.51 1.31	1
	Botswana	0.02672% 1.10 - 1.49 1.30	
	Burkina Faso	0.00445% 1.16 - 1.58 1.37	1
	Burundi	0.00148% 1.11 - 1.50 1.30	
	Central African Republic	0.00148% 1.08 - 1.46 1.27	
	Chad	0.00297% 1.13 - 1.53 1.33	
	Comoros	0.00148% 1.05 - 1.42 1.24	
	Congo	0.00445% 1.08 - 1.46 1.27	
	Democratic Republic of the Congo	0.00445% 1.52 - 2.06 1.79	2
	Diibouti	0.00148% 1.05 - 1.42 1.24	
	Gabon	0.02078% 1.09 - 1.47 1.28	
	Gambia	0.00148% 1.06 - 1.43 1.25	2
	Ghana	0.00891% 1.23 - 1.66 1.44	2
	Guinea	0.00297% 1.12 - 1.52 1.32	1
	Kenya	0.01782% 1.36 - 1.84 1.60	3
	Lesotho	0.00148% 1.06 - 1.44 1.25	1
	Liberia	0.00148% 1.07 - 1.45 1.26	1
	Madagascar	0.00445% 1.19 1.61 1.40	
	Malawi	0.00148% 1.16 - 1.56 1.36	1
	Mali	0.00445% 1.14 - 1.55 1.35	2
	Mauritius Namibia		
			2
	Niger		3
	Nigeria	0.11580% 2.33 - 3.16 2.75	5 3
	Senegal	0.00891% 1.15 - 1.55 1.35	3
	Seychelles	0.00297% 1.05 1.42 1.23	
	Sierra Leone	0.00148% 1.09 - 1.47 1.28	3
	South Africa	0.57158% 2.33 - 3.15 2.74	8
	Uganda	0.00891% 1.29 - 1.75 1.52	2
	United Republic of Tanzania	0.01188% 1.38 - 1.86 1.62	2
	Zambia	0.00594% 1.15 - 1.55 1.35	
Asian	Afghanistan	0.00594% 1.26 - 1.70 1.48	
	Bangladesh	0.01485% 2.21 - 2.99 2.60	
	Cambodia	0.00445% 1.16 - 1.56 1.36	
	Cook Islands	0.00148% 1.05 1.42 1.23	
	Cyprus	0.06829% 1.16 - 1.57 1.37	1
	Fiji	0.00594% 1.06 - 1.43 1.25	
	Japan	18.60237% 32.37 - 43.79 38.08	4
	Jordan	0.02078% 1.12 - 1.52 1.32	1
	Marshall Islands	0.00148% 1.05 - 1.42 1.23	
	Mongolia	0.00297% 1.07 - 1.44 1.26	1
	Nauru	0.00148% 1.05 - 1.42 1.23	
	Republic of Korea	3.35526% 6.87 - 9.30 8.08	2
	Samoa	0.00148% 1.05 - 1.42 1.23	
	Tajikistan	0.00297% 1.10 - 1.49 1.29	
	Timor-Leste	0.00148% 1.05 - 1.43 1.24	
Eastern	Albania	0.01485% 1.09 - 1.47 1.28	1
	Bosnia & Herzegovina	0.02078% 1.10 - 1.49 1.30	1
zur opeun	Bulgaria	0.05642% 1.19 - 1.61 1.40	1
	Croatia	0.14401% 1.31 - 1.77 1.54	5
	Czech Republic	0.51813% 1.96 2.66 2.31	
	Estonia Estonia	0.05939% 1.15 - 1.56 1.35	
	Georgia	0.00891% 1.09 - 1.47 1.28	1
	Hungary	0.43203% 1.82 - 2.46 2.14	
	Latvia		
	Lithuania		
	Montanagra	0.00297% 1.07 1.45 1.26	
	Montenegro	0.00594% 1.06 - 1.43 1.24	
			1
	Poland	1.22927% 3.32 - 4.49 3.91	
	Poland Romania	0.26278% 1.62 - 2.19 1.91	
	Poland Romania Serbia	0.26278% 1.62 - 2.19 1.91 0.05493% 1.20 - 1.63 1.41	
	Poland Romania Serbia Slovakia	0.26278% 1.62 - 2.19 1.91 0.05493% 1.20 - 1.63 1.41 0.21082% 1.43 - 1.93 1.68	
	Poland Romania Serbia Slovakia Slovenia	0.26278% 1.62 - 2.19 1.91 0.05493% 1.20 - 1.63 1.41 0.21082% 1.43 - 1.93 1.68 0.15292% 1.31 - 1.77 1.54	6 4
	Poland Romania Serbia Slovakia	0.26278% 1.62 - 2.19 1.91 0.05493% 1.20 - 1.63 1.41 0.21082% 1.43 - 1.93 1.68 0.15292% 1.31 - 1.77 1.54	

^{*} Established Professional posts, excluding elected officials and language staff. 35 other Professional staff members are nationals of non-States Parties.

20-E-011211 **187**

_

Region	Country	Assessment 2011	Desirable range	Midpoint .	No. of staff*
GRULAC	Antigua and Barbuda	0.00297%	1.05 - 1.42	1.23	
	Argentina	0.42609%	2.02 - 2.74	2.38	4
	Barbados	0.01188%	1.07 - 1.44	1.25	
	Belize	0.00148%	1.05 - 1.42	1.23	
	Bolivia (Plurinational State of)	0.01039%	1.13 - 1.53	1.33	
	Brazil	2.39173%	6.32 - 8.55	7.43	2
	Chile	0.35037%	1.74 2.35	2.04	1
	Colombia	0.21379%	1.72 - 2.32	2.02	5
	Costa Rica	0.05048%	1.16 - 1.57	1.36	1
	Dominica	0.00148%	1.05 - 1.42	1.23	
	Dominican Republic	0.06235%	1.22 - 1.65	1.43	
	Ecuador	0.05939%	1.24 - 1.67	1.46	2
	Guyana	0.00148%	1.05 - 1.42	1.24	
	Honduras	0.01188%	1.12 - 1.51	1.31	
	Mexico	3.49778%	7.54 - 10.20	8.87	2
	Panama	0.03266%	1.12 - 1.52	1.32	
	Paraguay	0.01039%	1.11 - 1.50	1.30	
	Peru	0.13362%	1.47 - 1.99	1.73	3
	Saint Kitts and Nevis	0.00148%	1.05 - 1.42	1.23	
	Saint Lucia	0.00148%	1.05 1.42	1.23	
	Saint Vincent and the Grenadines	0.00148%	1.05 - 1.42	1.23	
	Suriname	0.00445%	1.05 1.43	1.24	
	Trinidad and Tobago	0.06532%	1.16 - 1.57	1.36	4
	Uruguay	0.04008%	1.13 - 1.53	1.33	
	Venezuela (Bolivarian Republic of)	0.46617%	2.01 - 2.72	2.36	2
WEOG	Andorra	0.01039%	1.06 - 1.44	1.25	
	Australia	2.86978%	5.89 - 7.97	6.93	16
	Austria	1.26342%	3.17 - 4.29	3.73	3
	Belgium	1.59597%	3.73 - 5.05	4.39	11
	Canada	4.76120%	9.07 - 12.27	10.67	14
	Denmark	1.09269%	2.87 - 3.88	3.38	1
	Finland	0.84030%	2.46 - 3.32	2.89	3
	France	9.09037%	16.37 - 22.15	19.26	45
	Germany	11.90374%	21.09 - 28.54	24.81	16
	Greece	1.02588%	2.80 - 3.79	3.29	2
	Iceland	0.06235%	1.15 - 1.55	1.35	
	Ireland	0.73934%	2.29 - 3.09	2.69	4
	Italy	7.42165%		16.01	10
	Liechtenstein	0.01336%	1.07 - 1.44	1.25	
	Luxembourg	0.13362%	1.27 - 1.71	1.49	
	Malta	0.02524%	1.09 - 1.47	1.28	
	Netherlands	2.75398%	5.67 - 7.67	6.67	17
	New Zealand	0.40530%	1.74 - 2.35	2.04	4
	Norway	1.29311%	3.19 - 4.32	3.76	· ·
	Portugal	0.75864%	2.36 - 3.19	2.78	3
	San Marino	0.00445%	1.05 - 1.42	1.24	
	Spain	4.71666%	9.08 - 12.28	10.68	8
	Sweden	1.57964%	3.69 - 5.00	4.34	1
	Switzerland	1.67763%	3.84 - 5.20	4.52	1
	United Kingdom	9.80447%		20.61	26
	Omicu Kiliguolii	100.00%	11.34 - 43.70	350.00	283

Table 4: Gender balance of Professional staff by gender* Status as at 31 March 2011

Judiciary

Grade	F	M	Total
P-5	1	1	2
P-4	1	2	3
P-3	11	9	20
P-2	5	0	5

Office of the Prosecutor

Grade	F	M	Total
USG		1	1
ASG	1		1
D-1	0	2	2
P-5	3	8	11
P-4	10	15	25
P-3	15	27	42
P-2	25	17	42
P-1	11	6	17

Registry

Grade	F	M	Total
ASG	1		1
D-1	1	3	4
P-5	7	9	16
P-4	18	16	34
P-3	23	37	60
P-2	31	25	56
P-1	5	3	8

Secretariat of the Assembly of States Parties

Grade	F	M	Total
D-1		1	1
P-4	1	1	2

Secretariat of the Trust Fund for Victims

Grade	F	M	Total
D-1		1	1
P-5	1		1
P-3	1	1	2

Project Director's Office

Grade	F	M	Total
P-4	1		1

Grand total

 F	M	Grand Total
173	185	358

^{*} Including elected officials and language staff.

Table 5: Staff count, actual

As at 31 March 2011, the actual situation regarding the Court's staff count is as follows:

Staff count	
Established posts	702
Approved GTA	193
Interns	86
Visiting professionals	7
Consultants	49
Elected officials / judges	23
Total	1,060

Table 6: Staff count, projected

Based on the approved budget 2011, and on averages of interns, visiting professionals and consultants in the previous years, the Court's headcount at the end of 2011 will be as follows:

Staff count					
Established posts	761				
Approved GTA	184				
Interns*	90				
Visiting professionals	12				
Consultants	50				
Elected officials / judges	23				
Total	1,120				

Table 7: Vacant posts - Established posts Status as at 31 March 2011

Major programi	me Programme	Sub-programme	Post level	Post title	Total	Comments*
MP I	Presidency	Presidency	P-5	Chef de Cabinet	1	Post vacated due to resignation.
MP II	Investigation Division	Planning & Operations Section	P-3	Field Operations Officer	1	Pending streamlining operation, will be filled in 2011.
			GS-OL	Field Operations Coordinator	1	Pending streamlining operation, will be filled in 2011.
			GS-OL	Field Operations Assistant	1	Pending streamlining operation, will be filled in 2011.
	Prosecution Division	Prosecution Section	P-5	Senior Trial Lawyer	1	Resignation confirmed, effective date 01 April 2011.
MP III	Immediate Office of the Registrar	Immediate Office of the Registrar	P-3	Staff Council Officer	1	New post in 2010, not vacant as such but funding a Staff Council Representative.
		Legal Advisory Section	P-4	Legal Adviser	1	Post vacated due to internal movement.
		Security and Safety Section	P-2	Field Security Officer	1	Post to be redeployed to HQ, pending approval.
			GS-OL	Security Lieutenant (Field) ¹	1	Post advertised as of 30 March 2011.
		Counsel Support Section	P-4	Head, Legal Aid Unit	1	Post vacated due to internal movement; post to be advertised with new profile.
	Common Administrative	General Services	GS-PL	Travel Officer	1	Post vacated due to internal movement.
	Services Division	Section	GS-OL	Logistics Clerk/Driver	1	Post vacated due to internal movement.

^{*} The number of interns fluctuates. It comprises European Union-funded internships as well as unpaid internships.

190 20-E-011211

-

Major programi	me Programme	Sub-programme	Post level	Post title	Total	Comments*
MP III	Division of Court Services	Office of the Head, DCS	P-2	Associate Legal Officer	1	Post vacated due to internal movement.
		Court Management Section	G-7	Senior Audio-Visual Assistant	1	Post vacated due to internal movement.
		Detention Section	P-4	Chief Custody Officer	1	Resignation confirmed, effective date 07 October 2011.
	Public Information and Documentation Section	Public Information Unit	P-2	Web Content Manage	r 1	Post vacated due to resignation; post to be advertised with new profile.
MP IV	Secretariat of the ASP	Secretariat of the ASP	P-2	Special Assistant to the Director	1	P-4 post returned and P-2 requested and approved instead.
			GS-OL	Administrative Assistant	1	Post vacated due to resignation.
				Grand total	18 (17)	**

⁴¹ posts are currently under recruitment or advertised. 1 ASG post under MP II is not currently under recruitment.

* Updated status as at 01 April 2011.

** One post is advertised as of 31 March 2011.

Staffing: approved versus filled posts* Status as at 31 March 2011 Table 8:

	Approved	Fillea	Under recruitment	Advertisea not under recruitment	Vacanı noı advertisea	% oj establishea posts vacani	Vacancy rate (%) of established posts
	[2]	[3]	[4]	[5]	[6]	[(2-3)/2]x100	[(AVG(3)-2)/2]x100
Judiciary							
Major Programme I	48	45	2	0	1	6.25%	4.17%
Office of the Prosecutor							
Major Programme II	215	200	10	1	4	6.98%	6.05%
Registry							
Major Programme III	477	443	21	2	11	7.13%	7.34%
Secretariat of the ASP							
Major Programme IV	9	6	1	0	2	33.33%	33.33%
Secretariat of the TFV							
Major Programme VI	7	6	1	0	0	14.29%	14.29%
Project Director's Office							
Major Programme VII-1	3	2	1	0	0	33.33%	33.33%
Independent Oversight Mechanism							
Major Programme VII-5	2	0	2	0	0	100.00%	100.00%
Total ICC	761	702	38	3	18	7.75%	7.62%

Target recruitment	59		
Under recruitment	38		
Percentage of target	64.4%		

191 20-E-011211

^{*} Excluding elected officials.

Annex III

List of documents

CBF/16/1 Provisional agenda

CBF/16/1/Add.1 Annotated list of items included in the provisional agenda

CBF/16/1/Add.1/Rev.1 Annotated list of items included in the provisional agenda

CBF/16/2 Report of the Court on procurement

CBF/16/3 Report of the Court on the implementation of International Public Sector Accounting

Standards (IPSAS)

CBF/16/4 Report of the Court regarding the desirability of absolute thresholds for the purposes of

indigence calculation

CBF/16/5 Report of the Court on capital investment replacements

CBF/16/6 Report of the Court on the implementation and operation of the governance arrangements

CBF/16/7 Report on the relevant components of common costs calculation for the judges of the

International Criminal Court

CBF/16/8 Report of the Court on human resources management

CBF/16/9 Report on programme performance of the International Criminal Court for the year 2010

CBF/16/10 Interim report on the activities of the Oversight Committee

CBF/16/10/Add.1 Interim report on the activities of the Oversight Committee - Addendum

CBF/16/11 Report of the Court on the applicability of the former pension regime to Judges Cotte and

Nsereko

CBF/16/12 First feasibility report of the Court on a zero-based budget approach

CBF/16/13 Report on budget performance of the International Criminal Court as at 31 March 2011

CBF/16/13/Corr.1 Report on budget performance of the International Criminal Court as at 31 March 2011 -

Corrigendum

CBF/16/14 Report of the Court on its staffing requirements, including "skeleton" Court

CBF/16/15 Fifth status report on the Court's progress regarding efficiency measures

2. Report of the Committee on Budget and Finance on the work of its seventeenth session, August 2011*

Contents

				Paragrapn	Page
Intro	oduction	n		1-10	195
A.	Oper	ning of	the session and adoption of the agenda	5-9	195
В.	Parti	cipation	of observers	10	196
Con	siderati	on of is	sues on the agenda of the Committee at its seventeenth session	11-144	196
A.	Strat	egic Co	onsiderations: cost drivers	11-26	196
	1.	Lega	l aid	15	197
	2.	New	situations including Security Council referrals	16-20	198
	3.	Repa	rations	21	198
	4.	Budg	getary process	22-23	198
	5.	Outre	each	24	199
	6.	Alter	native financing and service delivery	25-26	199
B.	Revi	iew of f	inancial issues	27-30	199
	1.	Statu	s of contributions	27	199
	2.	State	s in arrears	28-29	200
	3.	Surp	luses	30	200
C.	Aud	it matte	rs	31-39	200
	1.	Audi	t reports	31-39	200
		(a)	Financial statements of the Court for the period 1 January to 31 December 2010		200
		(b)	Financial statements of the Trust Fund for Victims for the period 1 January to 31 December 2010		200
		(c)	Report of the Office of Internal Audit	36-38	201
		(d)	Report of the Audit Committee	39	201
D.	Adm	ninistrat	ive matters	40-48	201
	1.	Procu	urement	40-41	201
	2.	Healt	th scheme subsidy	42	202
	3.	Rejus	stification of senior positions	43-47	202
	4.	Effic	iency measures	48	202
E.	Budg	getary n	natters	49-86	202
	1.	Finar	ncial performance data of the 2011 budget as at 30 June 2011	49-56	202
		(a)	Contingency Fund	50-55	203
		(b)	Working Capital Fund	56	204
	2.	Cons	sideration of the 2012 proposed programme budget		204
		(a)	Assumptions and activities for 2012		204
		(b)	Presentation and macro analysis		
		(5)		/	

^{*} Previously issued as ICC-ASP/10/15.

			Paragraph	Page	
		(c) Supplementary budgets	. 68-71	205	
	3.	Recommendations of general application on the 2012 proposed programme budget	72-86	206	
		(a) Common system	73-77	206	
		(b) Travel	. 78	206	
		(c) Training	. 79	206	
		(d) Consultants	80-81	206	
		(e) Supplies and materials	. 82	207	
		(f) Vacancy rates and staff levels	. 83	207	
		(g) Libya	84-86	207	
F.	Majo	r programmes	87-133	207	
	1.	Major Programme I: Judiciary	87-94	207	
	2.	Major Programme II: Office of the Prosecutor	95-98	208	
	3.	Major Programme III: Registry	99-117	208	
		(a) Sub-programme 3110: Immediate Office of the Registrar	99-100	208	
		(b) Sub-programme 3120: Office of Internal Audit	. 101	208	
		(c) Sub-programme 3130: Legal Advisory Services Section	102	209	
		(d) Sub-programme 3140: Security and Safety Section	103-106	209	
		(e) Sub-programme 3180: Field Operations Section	107-109	209	
		(f) Sub-programme 3192: Office of Public Counsel for Victims	. 110	209	
		(g) Sub-programme 3220: Human Resources Section	111-112	210	
		(h) Sub-programme 3240: Budget and Finance Section	. 113	210	
		(i) Sub-programme 3260: Information and Communication Technologies Section	114	210	
		(j) Sub-programme 3330: Detention Section	115-116	210	
		(k) Programme 3400: Public Information and Documentation Section	. 117	210	
	4.	Major Programme IV: Secretariat of the Assembly of States Parties	118-123	210	
	5.	Major Programme VI: Secretariat of the Trust Fund for Victims	124-132	211	
	6.	Major Programme VII-5: Independent Oversight Mechanism	. 133	212	
G.	Prem	ises of the Court	134-143	212	
	1.	Permanent premises	134-140	212	
	2.	Interim premises	141-143	213	
Н.	Othe	· matters	. 144	213	
	1.	Future meetings.	. 144	213	
Annex I:	List	of documents			
Annex II:	Statu	Status of contributions as at 31 August 2011			
Annex III:	Lega	Legal aid			
Annex IV:	Summary of recommendations. 222				
Annex V:		Budgetary implications of the implementation of the recommendations of the Committee			

I. Introduction

- 1. There have been significant developments for the Court in 2011. On 26 February 2011, the United Nations Security Council referred a situation (Libya) to the International Criminal Court ("the Court"). On 26 August 2011, the Court, for the first time, heard the closing arguments during the trial phase of a case, and is expected to render a judgement late in 2011 or early in 2012.
- 2. However, cost drivers, some previously forecast or foreseen and others not, have placed heavy pressure on the Court's proposed programme budget, prompting the Court to notify of possible access to the Contingency Fund, at the same time as the Assembly of States Parties ("the Assembly") had instructed the Court to draw up budget options for 2012, which costed the full range of core Court activities that could be achieved within the same budget allocation as 2011.³
- 3. The Committee on Budget and Finance ("the Committee") noted a number of improvements in the 2012 proposed programme budget document but work remained to be done to improve the explanations and justifications for resources. The Committee conducted its examination of the 2012 proposed programme budget on the basis of the general principle of budgetary integrity: requested resources must be in the proposed programme budget and well justified.
- 4. Due to the budgetary and financial pressures on the Court, the Committee decided to include in this report a section on strategic considerations for managing cost drivers, including options or areas for consideration for costs reductions, as well as possible financing options. The Committee also added an overall summary of its recommendations in annex IV. It is the Committee's hope that these additions to the report will provide useful input for the Assembly's consideration of these issues.

A. Opening of the session and adoption of the agenda

- 5. The seventeenth session of the Committee was convened in accordance with the decision of the Assembly taken at the 5th meeting, on 10 December 2010, of its ninth session, from 6 to 10 December 2010, and the further decision of the Committee on its dates, taken on 15 April 2011. The session, comprising 18 meetings, was held from 22 to 31 August 2011. The President of the Court, Judge Sang-Hyun Song, delivered welcoming remarks at the opening of the session.
- 6. The Secretariat of the Assembly of States Parties ("the Secretariat") provided the substantive servicing for the Committee, and its Director, Mr. Renan Villacis, acted as Secretary of the Committee.
- 7. The following members attended the seventeenth session of the Committee:
 - 1. David Banyanka (Burundi)
 - 2. Carolina María Fernández Opazo (Mexico)
 - 3. Gilles Finkelstein (France)
 - 4. Fawzi A. Gharaibeh (Jordan)
 - 5. Masud Husain (Canada)
 - 6. Juhani Lemmik (Estonia)
 - 7. Rossette Nyirinkindi Katungye (Uganda)
 - 8. Gerd Saupe (Germany)
 - 9. Ugo Sessi (Italy)

20-E-011211 195

.

¹ United Nations Security Council, Resolution 1970 (2011), 26 February 2011, para. 4.

² Prosecutor v. Thomas Lubanga Dyilo, ICC-01/04-01/06.

³ Official Records of the Assembly of States Parties to the Rome Statute of the International Criminal Court, Ninth session, New York, 6 - 10 December 2010 (ICC-ASP/9/20), vol. I, part II, para. 31.

- 10. Elena Sopková (Slovakia)
- 11. Masatoshi Sugiura (Japan)
- 12. Santiago Wins (Uruguay)
- 8. At its 3rd meeting, the Committee adopted the following agenda (CBF/17/1):
 - 1. Opening of the session
 - 2. Adoption of the agenda
 - 3. Participation of observers
 - 4. Organization of work
 - 5. States in arrears
 - 6. Financial performance data of the 2011 approved budget
 - 7. Contingency Fund
 - 8. Consideration of the 2012 proposed programme budget
 - 9. Administrative matters
 - 10. Governance
 - 11. Audit matters:
 - (a) Audit reports
 - (i) Financial statements of the International Criminal Court for the period 1 January to 31 December 2010;
 - (ii) Financial statements of the Trust Fund for Victims for the period 1 January to 31 December 2010; and
 - (iii) Report of the Office of Internal Audit.
 - (b) Report of the Audit Committee
 - 12. Legal aid
 - 13. Premises of the Court
 - 14. Other matters
- 9. The following organs of the Court were invited to participate in the meetings of the Committee to introduce the reports: the Presidency, the Office of the Prosecutor and the Registry. Furthermore, representatives of The Hague Working Group of the Bureau of the Assembly, the Trust Fund for Victims and the Oversight Committee on permanent premises made presentations to the Committee.

B. Participation of observers

10. The Committee decided to accept the request of the Coalition for the International Criminal Court to make a presentation to the Committee. The Committee expressed its appreciation for the presentation.

II. Consideration of issues on the agenda of the Committee at its seventeenth session

A. Strategic considerations: cost drivers

11. The Court is facing substantial increase in expenditures that are a result both of forecast and foreseen requirements, as well as new situations. The potential increases for 2012 are far greater than the 2012 proposed programme budget of €117 million and could potentially reach €130 million. Table 1 provides a clear breakdown of the other potential costs that the Court and the Assembly could face in 2012.

Table 1: Potential additional expenditures in 2012

Description	Amount in Euros	
2012 proposed programme budget ⁴	117,730,000	
African Union Liaison Office ⁵	432,400	
Rent and maintenance of interim premises ⁶	3,112,500	
2012 proposed budget: permanent premises (2gv) ⁷	1,000,000	
Contingency Fund replenishment ⁸	6,296,000	
Total	€128,570,900	
Situation in Côte d'Ivoire	from €0.5 to €1.5 million	
Cost of one full-time judge per month ⁹	from €18,000 to €19,500	

- 12. At the same time, the Assembly had requested the Court, in addition to the regular budget, to draw up budget options for the 2012 proposed programme budget, which costed the full range of core Court activities and other important activities that could be achieved within the same budget allocation as 2011. The Court did not provide those budget options or scenarios.
- 13. This situation has brought into sharp focus the need for the Assembly to provide strategic guidance to the Court on how to manage increasing costs from known drivers and new situations. It may be unrealistic for the Court itself to propose large reductions in its activities and potentially stop some programme activities that had previously been mandated by the Assembly.
- 14. For this reason, the Committee identified a number of significant cost drivers and other areas of Court activity where the Assembly could provide guidance as to the level of expected activity, relative prioritization, the possibility of reform, and alternative methods of service delivery and financing to help contain and control increases in the regular budget over the coming years. Simply put, the Court is reaching the point when the expectations on the type and level of activities and on the level of resources may be diverging.

1. Legal aid

15. Legal aid is one of the key cost drivers in the 2012 proposed programme budget and will likely remain so for the foreseeable future. The Committee has over the last few years raised the issues of the increasing costs for legal aid for both the defence and for victims. At this session, the Committee took an in-depth look at the actual amount of expenditure per trial. It observed that for the case of the *Prosecutor v. Lubanga*, €2.8 million had already been spent on legal aid for the accused and that this figure would likely exceed €3 million. €1.3 million had been spent on legal aid for victims. In the case of the *Prosecutor v. Katanga and Ngudjolo Chui*, €3.5 million had been spent so far on legal aid for the defence and almost €1 million for legal aid for victims. Under the current system, these costs will continue to grow. The Committee is of the view that a review of the legal aid system is now urgently warranted. Simply put, a decision will ultimately be required as to the sustainability of the financial costs of this legal aid system and whether there are alternatives or changes that can help contain costs while still ensuring a fair trial for the accused and adequate representation and participation of victims. The Committee has provided annex III to this report with further details and some possibilities for potential changes.

20-E-011211 **197**

•

⁴ ICC-ASP/10/10.

⁵ ICC-ASP/10/10, annex IX.

⁶ ICC-ASP/10/10 annex X.

⁷ ICC-ASP/10/10/Add.1*.

 $^{^{8}}$ If the replenishment should ensure a level of $\[mathcarce{}\]$ 7 million for 2012. See paras. 50-55 of this report.

⁹ This cost consists of €15,000 as monthly salary and between €3,000 and €4,500 per month for related pension costs. Furthermore, a judge is entitled to relocation costs between €7,000 and €14,000 depending on personal circumstances. Of the six new judges who will be elected during the tenth session of the Assembly, the Presidency anticipated that only one judge will be called to serve on a full-time basis immediately following the swearing-in on 11 March 2012. However, the emerging case-load in 2012 may require calling-up more judges in the course of 2012, the cost of which was not included in the proposed budget.

^{2012,} the cost of which was not included in the proposed budget.

10 Official Records ... Ninth session ... 2010 (ICC-ASP/9/20), vol. I, part II, para. 31.

2. New situations including Security Council referrals

- 16. The Libya and potential Côte d'Ivoire situations have brought into focus the impact of new cases on the Court's 2012 proposed programme budget. A single new case can potentially trigger a requirement for €7 million more in a single year. The resources required will also shift and impact different areas of the Court as a case progress. While the main impact will be on the Office of the Prosecutor, and to a lesser extent the Registry, at the investigation phase, as a case moves to pre-trial and into the trial phase, there will be increased costs in the Judiciary and the Registry.
- 17. On the one hand, the Court will have to make greater efforts at identifying resources that can be shifted to cover new cases, particularly as activity in existing cases decreases over time. This has been part of the reasoning in requesting the skeleton of the Court and a rejustification of senior positions.¹¹
- 18. On the other hand, absorption of new activity within existing resources, even with re-engineering, can only go so far. At some point the Assembly will also have to consider how much additional activity it can support through assessed contributions in the regular budget. This will be particularly important to help set the fiscal context for the new Prosecutor. The Committee has already recommended in this report the idea of tying the availability of some requested funds for Libya to the assessment of the Prosecutor of events on the ground (a form of "step" or "trigger" approach). This may provide a model to help deal with uncertainties in future cases.
- 19. Furthermore, greater consideration is required on how the Court will complete its activities in a situation country and what will be required to leave. Exit strategies will help provide information to the Assembly on how existing resources can be redeployed, as well as providing guidance on how a situation country can be assisted to carry on national proceedings when the Court will have finished its activities in a given situation.
- 20. With respect to cases referred by the United Nations Security Council, as a matter of principle it is unclear why the Assembly should alone bear the full costs. The Committee suggested that this issue could be looked at by the Bureau or one of the working groups to consider options for addressing the issue with the United Nations for future referrals.

3. Reparations

21. The Court is rapidly moving to, potentially, the first reparations proceedings, which will constitute an innovation in international criminal law. Depending on the type of process, the costs of a reparations proceeding could be significant. During its session, the Committee was informed that there was still no overall strategy for reparations in the Court. The Committee was of the view that this is an area where strategic guidance from the Assembly would be important. What should the proportion be between the costs of the reparations process in relation to the amount of voluntary funds and seized assets? In the context of significant costs for legal aid, are there alternatives to costly proceedings in order to maximize assistance or reparations to victims? Are there alternative mechanisms for delivering the same results, either through the Trust Fund for Victims or through a national process with assistance from the Court? Is there any area where States could provide voluntary funds to offset some of the costs?

4. Budgetary process

22. The Committee noted several improvements in the presentation of the 2012 proposed programme budget. However, there was also an unprecedented amount of potential expenses that were not contained in the 2012 proposed programme budget but were included as annexes pending decisions by the Assembly or, in the case of permanent premises, because the submission was not ready prior to the submission of the 2012 proposed programme budget. The Committee has been encouraging the Court to identify known or knowable significant multi-year cost drivers including capital replacement,

198 20-E-011211

-

¹¹ Official Records ... Ninth session ... 2010 (ICC-ASP/9/20), vol. II, part B.2, para. 82 and report of the Committee on Budget and Finance on the work of its sixteenth session (ICC-ASP/10/5), para. 71.

premises and staff costs and to present them clearly to the Assembly to ensure that there were no surprises when a clearly identifiable expense comes due. In order to be able to forecast better cost increases for the future years, the Committee recommended that the Court produce a medium term (i.e. at least up to 2015) expenditure forecast as an annex to the 2012 proposed programme budget and for each annual budget thereafter. The Committee also encouraged the Assembly to consider mechanisms to address such costs.

23. Furthermore, the Committee also recommended the Court to reconsider its process for establishing the proposed programme budget and report to the Committee on this matter at its eighteenth session. The Court would need to ensure that the fiscal context is well understood by all programmes and sub-programmes and that a real prioritization process is established.

5. Outreach

24. Outreach is an important area to help build and maintain support for the Court internationally and to ensure broad diffusion of information on the investigation and trials within the Court. However, outreach is fragmented across the Court with different organs and programmes pursuing different forms of outreach. While some fragmentation may be necessary, at some point the Court will require guidance as to the level and type of outreach that is appropriate within the regular budget for this stage of the Court's development. Can outreach to affected communities be consolidated in a general victims unit? Should the Court rely on other media sources to publicize information on trials and focus more on other activities?

6. Alternative financing and service delivery

- 25. When considering the proposed programme budget, the main focus is on reviewing the resource request against anticipated activities and past use. However, the Assembly may wish to consider whether alternative mechanisms both for financing and for delivering certain services may also be an avenue to accommodate increased desirable activity. For example, in this report, the Committee recommended that the Secretariat for the Trust Fund for Victims undertake a review of the possibility of using some percentage of voluntary contributions to cover costs for the delivery of programmes and projects in the field. There may well be other areas of current Court activity that could benefit from a mixed financing system of assessed and voluntary contributions, such as outreach and public information.
- 26. The Committee also noted that the Court often conducts its activities in the field within a broader context of the United Nations and other partners who are working on assisting countries to reinforce rule of law institutions and deal with transitional justice issues. Can the Court and the Trust fund for Victims find better ways to situate themselves within these broader efforts and increase synergies with these other actors? Can the Court make better use of international rosters such as Justice Rapid Response, as well as the United Nations and other efforts to promote civilian capacity which could also attract voluntary contributions from States?

B. Review of financial issues

1. Status of contributions

27. The Committee reviewed the status of contributions as at 31 August 2011 (annex II). The Committee noted that a total €80,406,216 had been received for the 2011 financial period, that was 77.6 per cent of the assessed 2011 contributions, and that €23,793,476 was outstanding from current and previous financial periods. Although this rate was slightly better than at the same point in 2010,¹² the Committee expressed concern over the level of the arrears and the fact that only 61 States were fully paid up for all their outstanding contributions at this point in the fiscal year. The Committee noted that the Court could risk facing a problem of cash flow, and therefore encouraged all States Parties to make their best efforts to ensure that the Court had sufficient funds throughout the year, in accordance with regulation 5.6 of the Financial Regulations and Rules.

20-E-011211 199

-

¹² A total €71,183,574 had been received for the 2010 financial period, that is 68.7 per cent of the assessed 2010 contributions, and that €32,987,169 was outstanding from current and previous financial periods. Only 45 States were fully paid up for all their outstanding contributions at this point in that fiscal year.

2. States in arrears

- 28. According to article 112, paragraph 8, of the Rome Statute: "A State Party which is in arrears in the payment of its financial contributions towards the costs of the Court shall have no vote in the Assembly and in the Bureau if the amount of its arrears equals or exceeds the amount of the contributions due from it for the preceding two full years." The Committee noted that on 1 February and 13 May 2011 the Secretariat had communicated with States in arrears, informing them of their outstanding contributions and advising them of the minimum payment required to avoid the application of article 112, paragraph 8. The Committee was informed that as at 31 August 2011, 10 States Parties remained in arrears and were ineligible to vote. These States had not responded.
- 29. The Committee requested the Secretariat to again advise States in arrears of the minimum payment required before the tenth session of the Assembly.

3. Surpluses

30. In accordance with regulation 4.6 of the Financial Regulations and Rules, the estimated cash surplus to be returned to States Parties on 1 January 2012 would amount to €1,589,942. It would comprise the provisional cash surplus for 2010 and assessed contributions in respect of prior periods that were received from States Parties in 2011.

C. Audit matters

- 1. Audit reports
- (a) Financial statements of the Court for the period 1 January to 31 December 2010
- (b) Financial statements of the Trust Fund for Victims for the period 1 January to 31 December 2010
 - 31. Introducing his reports on the financial statements of the Court¹³ and of the Trust Fund for Victims, ¹⁴ the External Auditor informed the Committee that the statements were free of material misstatement and presented fairly the financial position of the Court and of the Trust Fund and that he was able to offer an unqualified audit opinion. The Committee noted that total expenditure in 2010 amounted to €104,499,000 compared to the approved budget of €103,623,300. This amount included an expenditure of €412,000 on the basis of a notification to access the Contingency Fund and €1,468,500 for the Review Conference. The Committee noted that interest income in the amount of €343,042 represented interest accrued on the Court's bank accounts for the General Fund, the Working Capital Fund and the Contingency Fund.
 - 32. The Committee welcomed the presentation by the External Auditor and endorsed the recommendations as a whole and urged the Court to accelerate implementation thereof.
 - 33. The Committee noted that since 2007, a total of €270,941 had been paid to former staff members, ¹⁵ and an additional €34,947¹⁶ in administrative costs to the International Labour Organization Administrative Tribunal (ILOAT). ¹⁷ Furthermore €330,690 had been provided for in the 2010 budget for five cases pending before ILOAT. ¹⁸ The Committee expressed its concern that such cases may demonstrate weaknesses in management practices of the Court. The Committee recommended that the Court ensure that it has policies in place to reinforce managerial accountability and reduce the risk of increased liabilities resulting from staff grievances. The Committee requested the Court to report on the matter at its eighteenth session.

¹³ ICC-ASP/10/12.

¹⁴ ICC-ASP/10/13.

¹⁵ Official Records ... Seventh session ... 2006 (ICC-ASP/7/20), vol. II, part C; and Official Records ... Eighth session ... 2007 (ICC-ASP/8/20), vol. II, part C.

¹⁶ Official Records ... Eighth session ... 2007 (ICC-ASP/8/20), vol. II, part C.

Three complaints were filed in 2006, one in 2007 and five in 2010.

¹⁸ Financial statements for the period 1 January to 31 December 2010, (ICC-ASP/10/12).

34. With respect to the Trust Fund for Victims, the Committee endorsed the External Auditor's recommendations as a whole.

Appointment of the External Auditor

35. At its ninth session, the Assembly requested the Court to undertake a bidding exercise to select a new External Auditor for the quadriennium 2011-2015. A technical evaluation panel was duly established by the Court. The Committee was informed that proposals from six bidders had been received, and that the technical evaluation by the panel should be finalized by the end of September 2011. The report of the technical evaluation panel would be considered by the Audit Committee. Subsequently, the Audit Committee would submit its report to the Committee, which, following an informal consultation process would provide its comments to the Assembly, for decision at its tenth session in December 2011.

(c) Report of the Office of Internal Audit

- 36. Pursuant to rule 110.1 of the Financial Regulations and Rules, the Office of Internal Audit submitted its annual activity²⁰ report to the Committee, outlining the activities of the Office of Internal Audit in the second half of 2010 and the first half of 2011, as well as its report on the status of audit recommendations.²¹
- 37. The Committee considered the two reports. It discussed the specific findings and recommendations with the Director of the Office of Internal Audit and Court officials. The Committee noted that the Director had indicated that the Court lacked a standard operating procedure for personnel security clearance in relation to the recruitment of staff and, in this regard, requested the Court to implement a full pre-employment security clearance procedure.
- 38. The Committee expressed its concern at the level of follow-up to the recommendations of both the External and Internal Auditors and requested the Court to implement them as a priority.

(d) Report of the Audit Committee

39. The Committee took note of the first report of the Audit Committee.²²

D. Administrative matters

1. Procurement

- 40. The Committee considered the report of the Court on procurement²³ and noted with concern that the Court had not implemented its previous recommendation from the fourteenth session, ²⁴ accepted by the Assembly, that the Court implement on an urgent basis the personal declaration of assets for all staff in the Procurement Unit and in the Permanent Premises Project. The Committee strongly recommended that the Court implement the personal declaration of assets for all staff in the Procurement Unit and in the Permanent Premises Project as a matter of priority, especially in light of the ongoing Permanent Premises Project.
- 41. As noted in paragraph 40 above, the Committee further recommended that the Court develop an anti-fraud policy, including whistle-blowing provisions, as a matter of priority, with a particular focus on procurement.

20-E-011211 **201**

-

¹⁹ The Panel would be composed of a member of the Audit Committee, the Internal Auditor, the Senior Administrative Manager in the Office of the Prosecutor, the Chef de Cabinet to the Presidency and the Chief of the Budget and Finance Section in the Registry.

²⁰ CBF/17/6.

²¹ CBF/17/7.

²² CBF/17/11.

²³ CBF/17/3

²⁴ Official Records ... Ninth session ... 2010 (ICC-ASP/9/20), vol. II, part B, para. 44.

2. Health scheme subsidy

42. The Committee considered the proposal of the Court for a retiree health insurance subsidy scheme²⁵ and noted that the proposal had not contained sufficient information, especially in respect of the practice of other international organizations that had introduced the 50 per cent subsidy scheme. The Committee reiterated its request that the Court revise its proposal and provide additional information, in particular on the organizations using the 50 per cent subsidy scheme, at its eighteenth session.

3. Rejustification of senior positions

- 43. The Committee considered the report on the justification for senior positions²⁶ and noted that the Court had not taken the opportunity to conduct a thorough study of the current and future needs of the Court and how its structure could be modified in order to adequately discharge its mandate.
- 44. The justifications given by the Court did not provide an in-depth analysis of the core purpose and/or added value of each position at the present time and how the need for each position has changed since their establishment as the Committee had envisaged when requesting the rejustification of post in its fourteenth session. For example, in some cases the justifications provided for the positions could equally be used for lower-level positions.
- 45. The Committee also expressed general concern that the report did not provide evidence of re-thinking of organizational structures. For example, the Committee was concerned with the organizational structure of the Registry, where there appeared to be a proliferation of senior positions that reported directly to the Registrar (10).
- 46. The Committee recommended that the Court undertake a thorough evaluation/review of its organizational structure with a view to streamline functions, processes and corresponding structures, reduce span of control where necessary, identify responsibilities that could be delegated and rationalize lines of reporting.
- 47. Furthermore, the Committee recommended that the Court present a report on the complete structure of the Court, and not at the position level, for its eighteenth session, with a view to identifying clear managerial and reporting lines, as well as any needs, current or future, to modify the Court's structure and post requirements.

4. Efficiency measures

48. The Committee welcomed the status report of the Court on its progress regarding efficiency measures²⁷ and observed that the Court had made considerable progress in its efforts to find and quantify possible efficiency savings. The Committee recommended that the Court continue in its efforts and present a status report on its progress regarding efficiency measures at its eighteenth session.

E. Budgetary matters

1. Financial performance data of the 2011 approved budget as at 30 June 2011

49. The Committee had before it the report of the Court on the budget performance as at 30 June 2011. 28 It noted that the implementation rate for 2011 as at 30 June was 53.8 per cent, representing an expenditure of \in 55,731,000 and was thus slightly higher than in 2010. The projected implementation rate to 31 December 2011 was 99.8 per cent based on a projected expenditure of \in 103,404,000.

²⁶ CBF/17/8.

²⁵ CBF/17/4.

²⁷ CBF/17/5.

²⁸ ICC-ASP/10/11.

(a) Contingency Fund²⁹

- 50. The opening balance of the Contingency Fund in 2011 was €8,757,000.
- 51. The Court reported that it had made notifications³⁰ to the Committee that it would need to access the Contingency Fund in order to cover the cost of transferring detained witnesses from the Democratic Republic of the Congo (DRC) to The Netherlands; legal aid costs; the cost of the new situation in Libya; the cost of the Kenya situation; and costs arising from trial activities during the second half of the year. The total notional cost of these unforeseen activities was 68,416,200.
- 52. Given a forecast budget implementation rate of 99.8 per cent for the regular budget, and a forecast implementation rate of 95.7 per cent for the Contingency Fund notifications, the Court estimated that its actual access to the Contingency Fund would be approximately \in 8,053,000 in 2011. Such expenditure would bring the Contingency Fund below the \in 7 million replenishment threshold.
- 53. The Committee recalled its advice to the Court "to exercise utmost caution and restraint when preparing its supplementary budgets for accessing the Contingency Fund,"³¹ especially concerning the inclusion of costs for equipment and funds for training in the Contingency Fund notifications. The Committee reiterated that the Contingency Fund was an important tool for the Court but that it should not be used in a way that would undermine budgetary integrity. The Committee recommended that the Court set out clear criteria and prioritization for what may and what may not be included in the Contingency Fund notifications and requested the Court to prepare a report on this issue for its eighteenth session.
- 54. The Committee also recalled that it had requested that the Court indicate in its notifications the resources that would be of a temporary or one time nature and those that would likely be required over a longer period of time. This was particularly important for general temporary assistance (GTA) resources. The Committee recommended that the Court improve how it identifies and reports on the use of additional GTA resources in each major programme in order to provide a clearer understanding and tracking of these resources.
- 55. With respect to replenishment of the Contingency Fund, on the basis of forecast expenditure, the Contingency Fund would be at €704,000. However, it was unclear at the time of this session that the rate of expenditure would materialize. The Committee recommended that the Court review its proposed activities notified under the Contingency Fund to determine whether all resources were still required. The Committee also requested the Court to provide³² an updated forecast to the Assembly that would include actual expenditure of both the regular budget and the Contingency Fund notifications up to the end of November 2011. On the basis of this report, the Assembly would be in a position to determine with reasonable accuracy the forecasted expenditure from the Contingency Fund and hence the amount required to replenish the Contingency Fund to the required minimum of €7 million.

²⁹ In 2010, there was a charge of €412,000 against the Contingency Fund. This was due to additional expenditures that the Court could not absorb in its regular budget.

³⁰ In 2011, the Court provided symplementary budget notifications to the Committee in the following instances:

³⁰ In 2011, the Court provided supplementary budget notifications to the Committee in the following instances:

 (a) By letter dated 28 February 2011, the Registrar submitted a notification for the sum of €229,295 in respect of

transferring detained witnesses from the Democratic Republic of the Congo (DRC) to the Netherlands; (b) By letter dated 1 March 2011, the Registrar submitted a notification for the sum of €400,263 to cover costs of legal aid:

⁽c) By letter dated 4 May 2011, the Registrar submitted a notification for the sum of €4,072,600 to cover costs of new situation in Libva:

⁽d) By letter dated 8 June 2011, the Registrar submitted a notification for the sum of \in 2,616,000 to cover costs of the Kenya situation; and

⁽e) By letter dated 15 June 2011, the Registrar submitted a notification for the sum of €1,098,000 to cover costs of trial activities during the second half of the year.

³¹ Official Records ... Ninth session ... 2010 (ICC-ASP/9/20), vol. II, part B.2, para. 41.

Through the Committee pursuant to Regulation 6.7 and 6.8 of the Financial Regulations and Rules.

Working Capital Fund (b)

The Committee took note that the Court had maintained the level of the Working Capital Fund at its 2007 level of €7.4 million for the 2012 proposed programme budget. Given the positive cash position of the Court, the Committee recommended that the Assembly maintain the Working Capital Fund at its present level.

2. Consideration of the 2012 proposed programme budget

(a) Assumptions and activities for 2012

- The Prosecutor informed the Committee that he would conduct seven investigations in six situations countries, would maintain the current case-load of nine residual investigations and would continue monitoring at least eight other potential situations.³³
- The Court informed the Committee that it expected to conduct up to three trials and up to three pre-trials.
- 59. Furthermore, the Court informed the Committee that the 2012 proposed programme budget was based on the assumption that, while a number of cases would proceed simultaneously, trial hearings would be scheduled consecutively, obviating the need for a second team of courtroom staff.
- The Committee was further informed that, depending on the outcome of the trial, the Court's first reparations phase in the Lubanga case might be conducted in the first quarter of 2012. The Katanga/Ngudjolo Chui case would require an extension of the term of two judges for five months while the Bemba case would require an extension of one judge for 9.5 months.

(b) Presentation and macro analysis

- The Court informed the Committee that it had proposed a budget of €117.73 million for 2012, representing an increase of €14,125,100, or 13.6 per cent, over the approved budget level for 2011. The Court identified the major causes of the increase as the new situation in Libya, amounting to an additional €7.2 million, and a substantive increase in legal aid amounting to €4.9 million. Other cost drivers included increases resulting from the common system costs and certain capital expenditures.
- 62. As noted above, a number of other potential costs were not included in the budget such as the interim premises rent, Contingency Fund replenishment and funds for 2gv costs of the permanent premises as illustrated in Table 1 above.³⁴ Depending on the size of Contingency Fund replenishment, the total 2012 proposed programme budget could potentially reach €128 million. This figure does not include costs for any potential new situations such as Côte d'Ivoire or any requirement to call more of the six judges to be elected in December 2011 to full-time service. These costs could potentially increase the 2012 proposed programme budget to €130 million.
- The Committee recommended the Court to include in the annual proposed programme budget a table with a full budgetary impact for the following year that would comprise the potential additional expenses contained in the annexes to the proposed programme budget, as well as other expenses, which States Parties may be assessed for, such as contributions to the permanent premises project, replenishment of the Contingency Fund, calling judges into full-time service and any other proposal, which is subject to the approval of the Assembly.
- The Committee also recommended that the reports of the Oversight Committee on permanent premises to the Assembly contain a table, which reflects the total costs invested in the project since the beginning of the project, including those contained in the regular budget so that the total cost of the permanent premises project is available.

204 20-E-011211

³³ The Committee was informed that €3.12 million had been spent on preliminary examinations since 2003. In 2010, €466,834 had been spent.

34 See section G.1 of this report, paras. 134-140.

- The Committee stressed that all organs of the Court must provide detailed 65. justification for any request for resources and emphasized the need for improvement in the presentation of their budgets, particularly the justifications of the requests for resources as this would impact on the ability of the Committee to make recommendations.
- The Committee noted several examples of insufficient justification for the requested resources, especially in respect of travel, general contractual services, consultants and training. 35 The Committee also noted several examples of good justification for the requests. 36
- The Committee welcomed the improvement in the presentation of the performance indicators by the Court. However, it recommended further improvement in the performance indicators provided by Chambers in Major Programme I, especially in respect of judicial performance and looked forward to receiving reviewed performance indicators as had been requested by the Committee at its sixteenth session.³⁷

(c) **Supplementary budgets**

The Court informed the Committee that a decision of the Pre-Trial Chamber on the authorization of an investigation in Côte d'Ivoire was pending; should the decision be positive, warrants of arrests could be requested by the Prosecutor before the end of the year. If an investigation were to be authorized, a request for further funds for 2012 could be necessary. The Committee recalled that under rule 103.4 of the Financial Regulations and Rules, should such a judicial decision triggering a request for additional funds be handed down before the tenth session of the Assembly, the funding request should take the form of a supplementary budget proposal instead of resorting to the Contingency Fund.

Medium-term budgeting forecast

The Committee considered the report of the Court on capital investment replacements.³⁸ The Committee took note of the Court's approach to postpone, as far as possible, capital acquisitions until after the move into permanent premises and the reductions in its spending forecasts until 2014 resulting from this approach. The Committee emphasized that all equipment bought with resources from the Contingency Fund should be brought into the Court's inventory and taken into account in capital replacement plans. The Committee recommended that, notwithstanding the immediate cost drivers in the present report, the Court should analyze cost-drivers in the medium term, with a view to allowing for a more accurate and comprehensive forecast of spending requirements in the medium term.

Replacement of capital investments

As noted in paragraph 69 above, the Committee recommended that the Court produce a medium term (i.e. at least up to 2015) expenditure forecast including its capital investment and replacement requirements and plans as an annex to the 2012 proposed programme budget document and for each annual budget thereafter.

IPSAS

The Committee was informed that the Court had already commenced the International Public Sector Accounting Standards (IPSAS) implementation with effect from 1 July 2011. The IPSAS Project Coordinator had been recruited and assumed her post as of 1 July; IPSAS introductory training for finance professionals and general service staff across the organs and sections of the Court had been held in July. Furthermore, the development of a detailed project plan was underway. The Committee recommended that implementation of the IPSAS project be rigorously monitored, and that a detailed project plan and a draft proposal of all required changes to the Financial Regulations and Rules be submitted to the Committee at its eighteenth session.

20-E-011211 205

³⁵ The Committee noted in particular that the Presidency had not provided sufficient justification for consultants in the 2012 proposed programme budget, para. 48 and for training in paras. 50 and 78; the Office of the Prosecutor had failed to provide sufficient justification for the substantial increases in the Investigation Division in paras. 131 and 132; and the Registry had provided very poor justification for the resources requested in paras. 188-190.

³⁶ In respect of a request for training resources, the Committee noted the logical justification provided by the Victims and Witness Unit in the 2012 proposed programme budget, paras. 409-416. ³⁷ ICC-ASP/10/5, para. 41.

³⁸ ICC-ASP/10/6.

3. Recommendations of general application on the 2012 proposed programme budget

72. The Committee found a number of areas where, based on actual and forecasted expenditure, as well as actual experience, a number of savings could be made. The recommendations of the Committee were divided into those of a general application, as well as specific items in the major programmes.

(a) Common system

- 73. The Committee observed that there was an overall proposed increase in staff costs of €2.96 million. A total amount of that increase was due to a proposal for funding of two positions for which funding had not been provided in 2011, in addition to a proposal for three new posts. These positions have been identified and are subject to specific recommendations under the relevant major programmes.
- 74. The majority of the increase was due to increments of salaries and a portion was attributed to the decision to enhance the conditions of the services for professional staff serving in the field that was not submitted to the Assembly for its approval.³⁹
- 75. In this connection, the Committee recalled its concern about the decision of the Registrar to enhance conditions in the field through budget surpluses without obtaining prior approval of the Assembly. ⁴⁰ An important part of this increase was indeed a proof of the multi-year budgetary impacts of such a decision.
- 76. At a prior session, the Committee had also requested a further explanation on the use by the Court of the United Nations common system and had requested that the Court enter into contact with the International Civil Service Commission to better explain how and on what terms the United Nations common system had been implemented in the Court. In the absence of a clear explanation, the Committee recommended that the increases for staff salary and enhanced conditions of service in the field be absorbed within each major programme, except as indicated in Section F below.
- 77. This recommendation would also apply to GTA staff, especially considering that there were no clear guidelines for the use of GTA, except as indicated in Section F below.⁴²

(b) Travel

78. The Committee noted the 19.2 per cent overall increase in travel for the Court. Some of this increase was clearly situation-related resulting from new cases. However, the Committee observed that there was also a level of travel for routine or discretionary business. The Committee recommended that each major programme cut its travel budget by 10 per cent against the 2012 proposed programme budget, except as otherwise indicated in Section F below.

(c) Training

79. The Committee reviewed the 2012 proposed training budget and noted that in a number of cases the training appeared to be recurrent or routine and without a clear training plan. In order to promote greater prioritization, the Committee recommended that training be frozen at the 2011 approved budget level, except as otherwise indicated in Section F below.

(d) Consultants

80. The Committee noted with concern the considerable increase in the projected use of consultants with large increases in almost all major programmes. While the use of consultants was certainly justified in some cases, the Committee was particularly concerned that excessive use of consultants could undermine budgetary discipline and relieve the Court of making best use of established and GTA staff. For that reason the Committee recommended that the budget for consultancy be reduced by 10 per cent in all major programmes against the 2012 proposed programme budget except as otherwise indicated in Section F below.

206 20-E-011211

-

³⁹ The breakdown for the total increase of €2,964,300:

⁻ Salary increases......€2,030,000;

⁻ Enhance the conditions of the services for professional staff serving in the field.....€440,700;

⁴⁰ Official Records ... Ninth session ... 2010 (ICC-ASP/9/20), vol. II, part B.1, para. 34.

⁴¹ Official Records ... Sixth session ... 2007 (ICC-ASP/6/20), vol. II, part B.1, para. 44.

⁴² Staff Rules of the International Criminal Court (ICC-ASP/4/3), page 9, "Scope and purpose".

81. The Committee further recommended that the Court provide evaluation plans and criteria for the use of consultants and contractual service providers and submit a report to the Committee at its eighteenth session.

(e) Supplies and materials

82. The Committee reviewed a number of requests for increases for supplies and materials in the 2012 proposed programme budget. In light of the large increase in the 2011 budget, and the forecast implementation rate of 95 per cent for 2011, the Committee recommended that the level for supplies and materials be maintained at the 2011 approved budget level, except as otherwise indicated in Section F below.

(f) Vacancy rates and staff levels

83. The Committee concurred with the Court that the vacancy rate for established posts should be maintained at eight per cent for Major Programme II and 10 per cent for the other major programmes except as otherwise indicated in Section F below. Given the large level of increased staffing for GTA, the Committee recommended that the Court continue to apply the above mentioned vacancy rates for unfilled established posts, and the Committee further recommended that a general vacancy rate of eight per cent on the 2012 proposed budget increase of GTA staff be applied except as indicated in Section F below.

(g) Libya

- 84. As noted in paragraph 51 above, the Court had made a notification to access the Contingency Fund for the amount of ϵ 4 million in 2011 for the Libya referral. In the 2012 proposed programme budget, the Court had identified a need for ϵ 7.2 million to cover the Libya situation in 2012 with ϵ 5.2 million apportioned to the Office of the Prosecutor and ϵ 1.9 million apportioned to the Registry.
- 85. The Committee held in-depth discussions with the Court on the needs for the Libya situation. It was clear at the time of this session of the Committee that there were still many uncertainties given the rapidly unfolding events and fluid situation on the ground, including the possible decision by the Libyan authorities to undertake domestic proceedings. It was also noted that the United Nations Human Right Council had established a Commission of Inquiry to examine the issue of the commission of war crimes in Libya. 43
- 86. Given the uncertainties at this moment, the Committee proposed that the Assembly take a step approach to the funding for Libya. In that regard, the Committee recommended that, the Prosecutor assess events on the ground and re-evaluate the needs of the Office of the Prosecutor (the Registrar would also, by consequence, re-evaluate requirements in the Registry) prior to the tenth session of the Assembly to determine if the requested resources are still required at the same level or whether further reductions on the 2012 proposed budget for the Libya situation can be made.

F. Major programmes

1. Major Programme I: Judiciary

- 87. The Committee welcomed the slight overall decrease in this programme. Noting that significant resources had been made available to the Court to run parallel trials in 2011, the Committee was pleased to see that the Court had made more efficient use of courtroom resources and the judicial calendar to run, at times, three or four parallel trials.
- 88. However, the Committee also observed that the major decreases in this programme were due to a decrease in the provision for judges' salaries on the assumption that most of the six new judges would not be required to be called to full-time service immediately in 2012.
- 89. The Committee was informed that there was no assurance that this scenario would be maintained.

20-E-011211 **207**

_

⁴³ United Nations Human Rights Council: fifteenth special session, *Situation of human rights in the Libyan Arab Jamahiriya* (A/HRC/RES/S-15/1), para. 11.

- 90. The Committee was further informed that the need for parallel trials could not be ruled out. The Committee urged the Court to continue to enhance cooperation between the judiciary and the Court's management services to maximize use of existing capacity.
- 91. With respect to the 2012 proposed travel budget, as this programme had already reduced travel by 1.8 per cent, the Committee recommended that the 2012 proposed travel budget be reduced by a further 8.2 per cent.
- 92. The Committee reviewed the provision for the P-2 Associate Legal Officer GTA in programme 1300 (Liaison Offices), and recommended that the P-2 Associate Legal Officer not be approved and that the 2012 proposed GTA budget be reduced.
- 93. The Court had produced an overview of all the costs related to judges' salaries and entitlements as an annex to the 2012 proposed programme budget. However, the Committee observed that under the heading Judges' pension the Court had also included Relocation allowance for all judges, as an accrued liability. The Committee recommended that this provision, education grant, as well as other benefits be identified as discrete budget line in the annex and that the Court issue a corrigendum of annex V(e).
- 94. Consultants' services and training requested by the Presidency in the 2012 proposed programme budget were not approved by the Committee due to lack of sufficient justification.

2. Major Programme II: Office of the Prosecutor

- 95. The Committee heard a presentation by the Prosecutor on the status of the investigations and cases being conducted by his Office, and noted the efforts to increase efficiencies through, inter alia, the redeployment of resources, including staff, and the presentation of evidence in person as opposed to documentary evidence. The Prosecutor informed the Committee that additional resources had been requested in Major Programme II only in relation to the situation in Libya.
- 96. Noting that the Office of the Prosecutor will require enhanced investigation capacity for Libya, the Committee recommended that the 2012 proposed travel budget be decreased by 7 per cent rather than the general recommendation reduction of 10 per cent.
- 97. With respect to the request for two additional GS-OL positions (Immediate Office of the Prosecutor/Legal Advisory Section), as these positions related more to an expected increase in workload at headquarters administration, the Committee recommended that these positions not be approved.
- 98. Coupled with the recommendations of general application, the specific recommendations for this programme would result in an absolute decrease of €2 million. The Committee recognized that this constituted a significant reduction on the requested resources and took note of the views of the Office of the Prosecutor that further reductions would have an impact on its capacity to deliver core activities.

3. Major Programme III: Registry

(a) Sub-programme 3110: Immediate Office of the Registrar

- 99. With respect to the P-5 Senior Executive Officer, the Committee recommended that this position be fully funded subject to the condition that the position provide on a priority basis, financial advisory assistance to the Secretariat for the Trust Fund for Victims (see paragraph 129 below).
- 100. With respect to the 2012 proposed travel budget, the Committee was concerned with the proposed 236 per cent increase. The Committee did not find the justification for this higher amount of travel warranted and considered that there was clearly a need for greater prioritization. The Committee therefore recommended that the 2012 proposed travel budget be approved at its 2011 approved budget level.

(b) Sub-programme 3120: Office of Internal Audit

101. Given the significant increase in the workload and the increasing need for assistance from internal auditors in the Court, the Committee recommended that this sub-programme be exempt from the recommendations of general application.

(c) Sub-programme 3130: Legal Advisory Services Section

102. The Committee noted that there was a request in the 2012 proposed programme budget for travel and training without sufficient explanatory justification. Therefore, travel and training requested by Sub-programme 3130 (Legal Advisory Services Section) in the 2012 proposed programme budget was not approved by the Committee due to lack of sufficient explanatory justification.

(d) Sub-programme 3140: Security and Safety Section

- 103. The Committee noted that several positions in field offices had been redeployed following the downsizing of the Kampala office and the closing of the two offices in Chad.
- 104. The Committee commended the Court for redeploying field positions to other field offices requiring similar positions, rather than seeking new resources. However, the Committee had concerns about the redeployment of field positions to headquarters on account of the impact on the organizational structure and the risk of work duplication. This could also result in an increase in field office managers at headquarters at a time when the Court presence in the field was being reduced. Furthermore, the Committee noted that such redeployments were made without a justification for the need for the resources at headquarters.
- 105. Therefore, the Committee recommended that the funding for the P-2 Security Analyst and the other two positions that had been redeployed from the Chad office not be provided in the 2012 proposed programme budget and that the Court submit a full explanation in the 2013 proposed programme budget if it wished to keep these positions in The Hague that year.
- 106. Furthermore, the Committee noted that there was a large increase in the 2012 proposed programme budget for equipment including furniture (ϵ 74,000) without sufficient explanatory justification. In keeping with its established practice, the Committee recommended that the sum of ϵ 74,000 not be approved.

(e) Sub-programme 3180: Field Operations Section

- 107. While commending the Court for redeploying existing field resources to new situations in the field, the Committee was concerned that redeployment from the field to headquarters could artificially enlarge sub-programmes without proper oversight and authorization of the Assembly.
- 108. The Committee was informed that the Registry had closed its field offices in Abéché and N'Djamena, thereby reducing its field presences from seven to five. The Committee welcomed this approach adopted by the Court with respect to its field presence and encouraged the Court to continue to refine its approach. In that regard, the Committee noted that the Court had not yet completed its consideration of exit strategies, which would be an important element in dealing with residual issues, equipment placement and storage, as well as possible redeployments.
- 109. With respect to paragraph 230 of the 2012 proposed programme budget, for the same reasons set out in paragraphs 107 and 108 above, the Committee expressed some concern that a number of positions had been redeployed from field offices to headquarters without re-evaluation, re-advertisement or recruitment of the posts. Furthermore, such a practice could engender duplication of work. As significant resources had already been allocated to the field office programme over the last few years, the Committee was not convinced that a further P-3 Field Office Manager position was required at headquarters to provide administrative oversight. The Committee recommended that funding for this position not be provided in the 2012 proposed programme budget and that the Court provide a full explanation in the 2013 proposed programme budget if it wished to keep the position in The Hague.

(f) Sub-programme 3192: Office of Public Counsel for Victims

110. The Committee took note that the support provided by the Office of Public Counsel for Victims had increased from assistance to 35 legal representatives and approximately 1,000 victims in April 2011, to assistance to 39 legal representatives and more than 2,000 victims in August 2011. It noted that the workload of the Office was susceptible to sudden

change, for example as a result of a decision of Chambers to grant applications of victims to participate in proceedings. The Office guaranteed that the lawyers appointed were in the best possible position to carry out their functions.

(g) Sub-programme 3220: Human Resources Section

- 111. The Committee noted that there was a big increase in the 2012 proposed programme budget for consultants' services, which was mainly for hiring a consultant to write a human resouces manual for the Court. The Committee was not convinced that an external consultant should be needed to carry out this work. Therefore, the increase of €120,000 in consultants' services in Sub-programme 3220 (Human Resources Section) in the 2012 proposed programme budget was not approved by the Committee.
- 112. With respect to the P-4 Head Staffing Unit in the Human Resources Section, the Committee recommended that this position be fully funded.

(h) Sub-programme 3240: Budget and Finance Section

113. The Committee noted that provision had been made for two GS-OL Finance Assistants for 12 months (one continued, one new) to support work volumes and transaction processing in the Disbursements Unit and Payroll Unit in the Budget and Finance Section. The Committee was not convinced of the need for an additional Finance Assistant and therefore recommended that the 2012 proposed programme budget for GTA in the Budget and Finance Section be reduced by one GTA.

(i) Sub-programme 3260: Information and Communication Technologies Section

(j) Sub-programme 3330: Detention Section

- 115. The Committed welcomed information that the Agreement on Detention Facilities and Services between the Court and The Netherlands had been signed on 18 February 2011 and that the conditions of use of the detention facilities had been regularized.
- 116. The Committee noted that the provision for general operating expenses pertaining to the rental of detention costs assumed an inflation rate of four per cent. According to the Court, as at 4 August 2011 the rate of inflation was estimated to be 2.6 per cent. Consequently, the recalculation of the detention costs and expenditures for three DJI⁴⁴ staff costs resulted in reduction of general operating expenses by ϵ 86.000.

(k) Programme 3400: Public Information and Documentation Section

117. The Committee highlighted the importance of ensuring synergies within the Court in relation to coordination and cooperation with other actors in the international arena, in order to enhance its outreach efforts.

4. Major Programme IV: Secretariat of the Assembly of States Parties

118. The Committee was informed that since the submission of the 2012 proposed programme budget in March 2011 for this major programme the Bureau had made a recommendation to the Assembly in July 2011 on the election of the incoming President of the Assembly for the triennium that would start in December 2011. The person nominated had indicated that she would be assuming such functions on a full-time basis, with the cost

_

⁴⁴ Dienst Justitiële Inrichtingen (Custodial Institutions Agency).

to be assumed by her Government. This development would thus constitute an additional factor in justifying the need for a post in New York.

- 119. The specifications of the post would be detailed once consultations had been held with the incoming President of the Assembly in the course of September 2011. In addition to assisting the incoming President, the incumbent of the post could provide substantive servicing to the Assembly when it meets at the United Nations Headquarters, to the Bureau and the New York Working Group.
- 120. With respect to the request to convert the P-2 Associate Legal Officer from GTA to an established post, the request for a new P-2 Special Assistant to the President, and the request for a new GS-OL Web Developer Assistant, in light of the general embargo on the creation of new established posts, the Committee recommended that these posts be approved on a GTA basis. This would be particularly important for the position of the P-2 level Special Assistant to the President as the incoming President might need time to evaluate her requirements in terms of support.
- 121. The Committee noted that the Secretariat had continued to identify cost-saving and efficiency measures that could potentially save the Assembly of up to €517,000. This would include a page-limit on reports; the continuation of a paper-light approach; the limit of interpretation service for meetings of the Assembly and its subsidiary bodies to languages of the Assembly, which are also the official languages of at least one State Party to the Rome Statute; consideration of more frequent holding of sessions of the Assembly at the United Nations Headquarters, in order to benefit from the different cost structure for sessions held at the United Nations Headquarters and in The Hague.⁴⁵
- 122. In order to provide more strategic advice to the Assembly, the Committee considered different options, inter alia, increasing the frequency of sessions or having a more permanent presence of its Chairperson in The Hague. At this stage the most efficient way to ensure this objective is to recommend that the P-4 Finance and Administration Officer position in Major Programme IV be reclassified as a P-5 Executive Secretary to the Committee. A job description, work survey and classification exercise was conducted and confirmed by the Registry at the P-5 level. This position will report directly to the Committee through its Chairperson.
- 123. The Committee advised that the functions of this post would entail follow up on the Committee's recommendations, analysis of detailed data on resources requested by the Court and other key functions that are not possible under current circumstances of the meetings of the Committee. Administratively, the post would be located within Major Programme IV. The minor budgetary implications for the 2012 proposed programme budget can be absorbed by Major Programme IV.

5. Major Programme VI: Secretariat of the Trust Fund for Victims

- 124. The Committee considered the financial statements for the Trust Fund for Victims for the period 1 January to 31 December 2010⁴⁶ and the report to the Assembly of States Parties on the activities and projects of the Board of Directors of the Trust Fund for Victims for the period 1 July 2010 to 30 June 2011.⁴⁷
- 125. The Committee also heard a presentation by the Chair of the Board of Directors of the Trust Fund for Victims, Ms. Elisabeth Rehn, and by the Executive Director of the Secretariat of the Trust Fund for Victims.
- 126. The Committee welcomed the presentations and the progress made by the Trust Fund in raising additional contributions, as well as in implementing its work plan in the field.

20-E-011211 **211**

⁽a) Replacing the reproduction and shipment of pre-session documentation with digital versions: €62,000;

⁽b) Omitting interpretation in Chinese and Russian: €42,000; and

⁽c) An eight-day Assembly session in The Hague incurs the following costs not incurred at UNHQ:

⁻ Security:.....€84,000;

⁻ Badges:€25,000; - Venue rental:€204,000:

⁻ Venue rental:€204,000; - IT and technical facilities:€100,000.

⁴⁶ ICC-ASP/10/13.

⁴⁷ ICC-ASP/10/14.

- 127. The Committee noted the 45 per cent increase in 2012 proposed Major Programme VI budget, including the increased costs for proposed additional staff.
- 128. While accepting the Secretariat of the Trust Fund for Victims' need for legal and financial expertise, the Committee was of the view that sufficient financial expertise was already available within the Registry to provide the required services pursuant to regulation 19 of the Regulations of the Trust Fund for Victims.
- 129. Therefore, in relation to the proposed GTA P-3 Financial Officer (paragraph 483 of the 2012 proposed programme budget), the Committee recommended that this position not be approved but that assistance to the Trust Fund for Victims on financial matters be made a priority task for the P-5 Senior Executive Officer in the Immediate Office of the Registrar.
- 130. Should the Assembly approve this recommendation, the Committee would follow-up with the Secretariat of the Trust Fund for Victims on the adequacy of implementation and would make further recommendations if the situation warranted in the following year.
- 131. In terms of the financial statements and budget presentation, the Committee recalled that the External Auditor had previously recommended that the financial statements should include in the primary statements the full income and expenditure of the Fund. The Committee endorsed this recommendation and recommended that the Secretariat of the Trust Fund for Victims endeavour to further quantify the distributed administrative costs of services provided by the Registry, in order to obtain an overview of the administrative costs of the Fund.
- 132. Noting the potential for significant cost drivers, the Committee also recommended that the Secretariat of the Trust Fund for Victims consider alternative funding mechanisms for new activities in the field that would provide for more flexibility and reduce pressure on the regular budget. In that regard, the Committee recommended that the Trust Fund prepare a report on the possibilities of allocating a percentage of voluntary contributions to project-related costs, including any amendments to the Regulations that may be required and to report thereon to the Committee at its eighteenth session.

6. Major Programme VII-5: Independent Oversight Mechanism

133. The Committee was informed that a new substantive Head of the Independent Oversight Mechanism office would likely not be in place before the first quarter of 2012. The Bureau of the Assembly should fill this vacancy temporarily. As the Head would be in charge of recruiting the P-2 post based on the needs yet to be fully determined and the recruitment of such person would in the best of circumstances take at least three months, therefore, the Committee recommended that for the 2012 proposed programme budget, the P-2 post be funded for only six months. The full costing of the P-2 could be reflected in the 2013 proposed programme budget. The Committee further recommended that the travel allocation remain at its 2011 approved budget level.

G. Premises of the Court

1. Permanent premises

- 134. The Committee had before it the second interim report on the activities of the Oversight Committee 48 together with the 2012 proposed programme budget for the permanent premises. 49
- 135. The Committee heard a presentation by the Chairperson of the Oversight Committee, Mr. Roberto Bellelli, and, the Project Director. The Chairperson of the Oversight Committee requested the Committee to address three specific issues: the 2012 proposed programme budget for 2gv elements, the financing options for 2gv elements and the targets for the review of the Box 4 currently undertaken by the Project Director.

_

⁴⁸ CBF/17/10.

⁴⁹ ICC-ASP/10/10/Add.1/Rev.1.

- 136. The Committee was informed that the Oversight Committee was of the opinion that 3gv and 2gv budgets should be kept separate and that both budgets should be clearly differentiated from the Court's regular expenditures since they refer to one-time events that should not be integrated into regular running costs of the Court. While 2gv costs would be part of the Court's regular budget, where they would have to be clearly recognizable and kept separate from other costs, 3gv costs would be approved separately from the regular budget of the permanent premises project.
- 137. The Committee welcomed the effort of the Oversight Committee to enhance the financial security of the project by undertaking a further review of user requirements, including those relating to Box 4 costs.⁵⁰
- 138. The Committee noted that the 2gv elements were not currently included in the 2012 proposed programme budget, as the Oversight Committee, the Project Director and the Court were continuing to finalize the requirements. Therefore, the Committee was not able to review or make specific recommendations on those elements in this report.
- 139. However, the Committee did note, on the basis of proposed elements within the initial 2gv estimates, that some elements might properly be considered as part of the construction, such as additional staff and consultancy, and management costs rather than other costs not related to construction. The Committee recommended that the Oversight Committee examine this issue carefully to ensure that costs that should normally fall within the &190 million envelope for the construction project were not contained within the regular budget of the Court. Not only would this create further pressure on the regular budget, but it would also run the risk of masking the true costs of the construction project.
- 140. The Committee considered two financing options for the 2gv costs proposed by the Oversight Committee. ⁵¹ The Committee was of the view that, to maintain the principle of budgetary integrity, the 2gv costs should normally be contained within the regular budget of the Court. However, the Committee recommended that, if the decision is not to create a Major Programme VIII, but rather to distribute these costs through different subprogrammes, then the Court should prepare an indicative annex in each annual proposed programme budget to ensure that all 2gv costs were clearly identified and quantified.

2. Interim premises

- 141. Pursuant to the Bureau minutes of 25 July 2011, the Committee considered reports on the option of purchasing the Arc building. The Committee heard a presentation by the Court, which presented the preliminary results of the assessment undertaken by an independent consultant and by the facilitators⁵² that had been designated by the Bureau.
- 142. As all the information provided was of a preliminary nature and further details were still to be compiled by the Court, the Committee was not in a position to make an analysis of the situation or provide specific recommendations.
- 143. The Committee also took note of the facilitators' oral report.

H. Other matters

1. Future meetings

144. The Committee decided, tentatively, to hold its eighteenth and nineteenth sessions in The Hague, from 23 to 27 April 2012, and from 24 September to 3 October 2012, respectively.

⁵⁰ CBF/17/10, para. 17.

⁵¹ ICC-ASP/10/10/Add.1/Rev.1, para. 14.

⁵² Australia, Germany and Nigeria.

Annex I

CBF/17/11/Corr.1

List of documents

CBF/17/1 Provisional agenda CBF/17/1/Add.1/Rev.1 Annotated list of items included in the provisional agenda ICC-ASP/10/5 Report of the Committee on Budget and Finance on the work of its sixteenth session ICC-ASP/10/10 Proposed Programme Budget for 2012 of the International Criminal Court ICC-ASP/10/10/Corr.1 Proposed Programme Budget for 2012 of the International Criminal Court - Corrigendum ICC-ASP/10/10/Corr.2 Proposed Programme Budget for 2012 of the International Criminal Court - Corrigendum ICC-ASP/10/10/Corr.3 Proposed Programme Budget for 2012 of the International Criminal Court - Corrigendum ICC-ASP/10/10/Add.1/Rev.1 Proposed programme budget for 2012 of the International Criminal Court: permanent premises ICC-ASP/10/11 Report on budget performance of the International Criminal Court as at 30 June 2011 ICC-ASP/10/12 Financial statements for the period 1 January to 31 December 2010 ICC-ASP/10/13 Trust Fund for Victims financial statements for the period 1 January to 31 December 2010 ICC-ASP/10/14 Report to the Assembly of States Parties on the activities and projects of the Board of Directors of the Trust Fund for Victims for the period 1 July 2010 to 30 June 2011 ICC-ASP/10/16 Report on programme performance of the International Criminal Court for the year 2010 CBF/17/2 Additional report of the Court on legal aid thresholds CBF/17/3 Report of the Court on procurement CBF/17/4 Proposal of the Court for a retiree health insurance subsidy scheme CBF/17/5 Sixth status report of the Court on its progress regarding efficiency measures CBF/17/6 Annual Report of the Office of Internal Audit CBF/17/7 Annual Report of the Office of Internal Audit Implementation of audit recommendations: status as at 30/06/11 CBF/17/8 Report of the Court on justifications for senior positions CBF/17/8/Corr.1 Report of the Court on justifications for senior positions – Corrigendum CBF/17/9 Report on the revision of the terms of reference of the Audit Committee CBF/17/10 Second interim report on the activities of the Oversight Committee CBF/17/11 Audit Committee: Annual Report to the Committee on Budget and Finance and the Assembly of States Parties for the period July 2010 to June 2011

214 20-E-011211

Audit Committee: Annual Report to the Committee on Budget and Finance and the

Assembly of States Parties for the period July 2010 to June 2011 - Corrigendum

Annex II

Status of contributions as at 31 August 2011 (in euros)

	States Parties	Prior Years' Assessed Contributions	Prior Years' Receipts	Prior Years' Outstanding Contributions	2011 Assessed Contributions	2011 Contributions Received	2011 Outstanding Contributions	Total Outstanding Contributions
1.	Afghanistan	18,996	18,996	-	6,153	6,153	-	
2.	Albania	63,084	63,084	-	15,382	15,382	-	_
3.	Andorra	68,662	68,662	-	10,767	10,767	-	-
4.	Antigua and Barbuda	25,307	22,885	2,422	3,076	-	3,076	5,498
5.	Argentina	6,393,177	6,393,177	-	441,458	441,458	-	-
6.	Australia	18,299,016	18,299,016	-	2,973,304	2,973,304	-	-
7.	Austria	9,282,915	9,282,915	-	1,308,992	1,308,992	-	-
8.	Bangladesh	8,975	-	8,975	15,382	1	15,381	24,356
9.	Barbados	95,949	95,949	-	12,305	12,305	-	-
10.	Belgium	11,538,239	11,538,239	-	1,653,545	1,653,545	-	-
11.	Belize	10,614	10,614	-	1,538	1,538	-	_
12.	Benin	18,388	18,388	-	4,615	626	3,989	3,989
13.	Bolivia (Plurinational State of)	78,695	78,695	-	10,767	252	10,515	10,515
14.	Bosnia & Herzegovina	62,518	62,518	-	21,535	21,535	-	-
15.	Botswana	144,117	144,117	-	27,687	27,687	-	-
16.	Brazil	13,956,308	13,956,308	-	2,478,010	36,698	2,441,312	2,441,312
17.	Bulgaria	223,404	223,404	-	58,451	58,451	-	-
18.	Burkina Faso	20,432	20,432	-	4,615	133	4,482	4,482
19.	Burundi	8,990	8,466	524	1,538	-	1,538	2,062
20.	Cambodia	18,388	18,388	-	4,615	41	4,574	4,574
21.	Canada	31,026,274	31,026,274	-	4,932,947	4,932,947	-	-
22.	Central African Republic	10,614	2,915	7,699	1,538	-	1,538	9,237
23.	Chad	7,455	1,646	5,809	3,076	-	3,076	8,885
24.	Chile	439,812	439,812	-	363,011	350,084	12,927	12,927
25.	Colombia	1,419,433	1,419,433	-	221,498	5,053	216,445	216,445
26.	Comoros	6,183	557	5,626	1,538	-	1,538	7,164
27.	Congo	12,433	12,433	-	4,615	4,615	-	-
28.	Cook Islands	3,305	1	3,304	1,538	-	1,538	4,842
29.	Costa Rica	327,142	327,142	-	52,298	40,148	12,150	12,150
30.	Croatia	543,169	543,169	-	149,204	149,204	-	-
31.	Cyprus	445,974	445,974	-	70,756	70,756	-	-
32.	Czech Republic	637,375	637,375	-	536,825	536,825	-	-
33.	Democratic Republic of the Congo	32,460	32,460	-	4,615	4,615	-	-
34.	Denmark	7,760,368	7,760,368	-	1,132,101	1,132,101	-	-
35.	Djibouti	10,418	5,199	5,219	1,538	-	1,538	6,757

	States Parties	Prior Years' Assessed Contributions	Prior Years' Receipts	Prior Years' Outstanding Contributions	2011 Assessed Contributions	2011 Contributions Received	2011 Outstanding Contributions	Total Outstanding Contributions
36.	Dominica	10,614	9,320	1,294	1,538	-	1,538	2,832
37.	Dominican Republic	245,825	146,509	99,316	64,604	-	64,604	163,920
38.	Ecuador	246,434	246,434	-	61,527	61,527	-	-
39.	Estonia	186,722	186,722	-	61,527	61,527	-	-
40.	Fiji	38,077	38,077	-	6,153	4,876	1,277	1,277
41.	Finland	5,837,422	5,837,422	-	870,610	870,610	-	-
42.	France	65,607,369	65,607,369	-	9,418,282	5,264,557	4,153,725	4,153,725
43.	Gabon	101,927	50,943	50,984	21,535	-	21,535	72,519
44.	Gambia	10,614	9,324	1,290	1,538	-	1,538	2,828
45.	Georgia	34,795	34,795	-	9,229	9,229	-	-
46.	Germany	91,268,907	91,268,907	-	12,333,135	12,333,135	-	_
47.	Ghana	46,150	40,488	5,662	9,229	-	9,229	14,891
48.	Greece	6,168,101	6,168,101	-	1,062,883	25,130	1,037,753	1,037,753
49.	Grenada	-	-	-	641	-	641	641
50.	Guinea	20,841	4,349	16,492	3,076	-	3,076	19,568
51.	Guyana	8,990	8,990	-	1,538	1,538	-	-
52.	Honduras	57,527	40,519	17,008	12,306	-	12,306	29,314
53.	Hungary	2,104,218	2,104,218	-	447,611	447,611	-	-
54.	Iceland	385,690	385,690	-	64,604	64,604	-	-
55.	Ireland	4,324,266	4,324,266	-	766,014	766,014	-	-
56.	Italy	52,989,882	52,989,882	-	7,689,367	7,689,367	-	-
57.	Japan	65,221,461	65,221,461	-	19,273,408	8,564,887	10,708,521	10,708,521
58.	Jordan	123,891	123,891	-	21,535	21,535	-	-
59.	Kenya	83,892	83,892	-	18,458	18,458	-	-
60.	Latvia	204,638	204,638	-	58,451	58,451	-	-
61.	Lesotho	10,614	7,620	2,994	1,538	-	1,538	4,532
62.	Liberia	8,990	5,730	3,260	1,538	-	1,538	4,798
63.	Liechtenstein	81,730	81,730	-	13,844	13,844	-	-
64.	Lithuania	336,881	336,881	-	99,982	99,982	-	-
65.	Luxembourg	874,133	874,133	-	138,436	138,436	-	-
66.	Madagascar	9,044	9,044	-	4,615	1,979	2,636	2,636
67.	Malawi	10,995	9,400	1,595	1,538	-	1,538	3,133
68.	Mali	18,388	18,388	-	4,615	1,999	2,616	2,616
69.	Malta	164,007	164,007	-	26,149	26,149	-	-
70.	Marshall Islands	10,614	8,398	2,216	1,538	-	1,538	3,754
71.	Mauritius	116,751	116,751	-	16,920	16,920	-	-
72.	Mexico	16,516,789	16,516,789	-	3,623,954	2,532,265	1,091,689	1,091,689
73.	Mongolia	12,152	12,152	-	3,076	3,076	-	-
74.	Montenegro	11,465	11,465	-	6,153	6,135	18	18
75.	Namibia	67,377	67,377	-	12,305	12,305	-	-
76.	Nauru	10,614	10,614	-	1,538	1,538	-	-
77.	Netherlands	19,023,861	19,023,861	-	2,853,326	2,853,326	-	-
78.	New Zealand	2,591,529	2,591,529	-	419,923	419,923	-	-

20-E-011211

	G B:	Prior Years' Assessed	Prior Years'	Prior Years' Outstanding	2011 Assessed	2011 Contributions	2011 Outstanding	Total Outstanding
	States Parties	Contributions	Receipts	Contributions	Contributions	Received	Contributions	Contributions
79.	Niger	12,152	7,943	4,209	3,076	-	3,076	7,285
80.	Nigeria	541,594	430,247	111,347	119,978	-	119,978	231,325
81.	Norway	7,933,582	7,933,582	-	1,339,756	1,339,756	-	-
82.	Panama	223,170	223,170	-	33,840	33,840	-	-
83.	Paraguay	91,498	91,498	-	10,767	204	10,563	10,563
84.	Peru	928,319	710,831	217,488	138,436	1	138,435	355,923
85.	Poland	5,572,065	5,572,065	-	1,273,614	1,273,614	-	-
86.	Portugal	5,296,742	5,296,742	-	786,011	786,011	-	-
87.	Republic of Korea	21,096,329	21,096,329	-	3,476,289	2,421,208	1,055,081	1,055,081
88.	Republic of Moldova	-	-	-	3,076	-	3,076	3,076
89.	Romania	859,540	859,540	-	272,258	272,258	-	-
90.	Saint Kitts and Nevis	6,183	6,183	-	1,538	40	1,498	1,498
91.	Saint Lucia	256	-	256	1,538	-	1,538	1,794
92.	Saint Vincent and the Grenadines	10,418	10,418	-	1,538	1,526	12	12
93.	Samoa	10,496	10,496	-	1,538	1,538	-	-
94.	San Marino	31,223	31,223	-	4,615	4,615	-	-
95.	Senegal	50,230	50,230	-	9,229	9,229	-	-
96.	Serbia	238,729	238,729	-	56,913	10,447	46,466	46,466
97.	Seychelles	513	513	-	3,076	3,076	-	-
98.	Sierra Leone	10,614	9,318	1,296	1,538	-	1,538	2,834
99.	Slovakia	728,902	728,902	-	218,422	218,422	-	-
100.	Slovenia	963,305	963,305	-	158,433	158,433	-	-
101.	South Africa	3,305,684	3,305,684	-	592,200	592,200	-	-
102.	Spain	29,721,044	29,721,044	-	4,886,801	3,461,952	1,424,849	1,424,849
103.	Suriname	6,382	6,382	-	4,615	4,615	-	-
104.	Sweden	11,032,664	11,032,664	-	1,636,625	1,636,625	-	-
105.	Switzerland	12,732,263	12,732,263	-	1,738,145	1,738,145	-	-
106.	Tajikistan	12,152	12,152	-	3,076	3,076	-	-
107.	The Former Yugoslav Rep. of Macedonia	60,842	51,489	9,353	10,767	-	10,767	20,120
108.	Timor-Leste	10,496	10,496	_	1,538	1,538	· -	_
109.	Trinidad and Tobago	285,532	285,532	_	67,680	67,680	-	-
110.	Uganda	49,931	49,931	_	9,229	9,103	126	126
111.	United Kingdom	67,660,246	67,660,246	_	10,158,147	10,158,147	_	
112.	United Republic of Tanzania	65,207	65,207		12,305	174	12,131	12,131
113.	Uruguay	405,145	405,145	_	41,531	1,133	40,398	40,398
114.	Venezuela (Bolivarian			-			,	
115	Republic of)	2,185,095	2,185,095	(154	482,989	11,461	471,528	471,528
115.		19,532	13,378	6,154	6,153	-	6,153	12,307
	Total	€610,380,846	€609,789,054	€591,792	€103,607,900	€80,406,216	€23,201,684	€23,793,476

Annex III

Legal aid

- 1. The Committee on Budget and Finance ("the Committee") gave careful consideration to the issue of the funding of legal aid. The Committee observed that notwithstanding an increase of almost ϵ 5 million in the funds allocated in the 2012 proposed programme budget to fund legal aid for the defence and for victims it had not received a special report on the issue. The Court's request for 2012 was for ϵ 7,573,700 in legal aid.
- 2. According to the explanations heard by the Committee, this amount had been calculated by the Court taking into account the current scales of the legal aid system and future situations. The Committee had before it an informal paper by the Registrar entitled "Overview of the Legal Aid System of the Court" dated 27 June 2011. According to this paper, the composition of a basic defence team of an accused person or victims depends on two variables:
 - (a) The phases of the trial; and
 - (b) The composition of the defence team.
- 3. With one Counsel, one Legal Assistant and one Case Manager, the cost of this team in the pre-trial and appeals phases is &21,817 per month. Under the current rules of the Court, it is possible to add one Associate Counsel for the trial phase of the proceedings, bringing the monthly cost to &30,782. To this must be added a further amount of &13,012, representing the monthly salary of one Investigator (P-4 level) and one resource person (GS-OL). In total, the monthly sum paid to the defence team can be as high as &43,794.
- 4. The Committee further noted that these payments made by the Registrar on the basis of supporting evidence submitted by counsel do not exclude other expenses. The current system provides for:
- (a) The reimbursement of expenses up to a flat-rate monthly allocation of $\in 4,000$;
- (b) Compensation, under certain conditions, of professional charges when counsel is present at the seat of the Court for a period of more than 15 days. Monthly compensation for professional charges may not exceed 40 per cent of the total monthly remuneration of the relevant team member's fees; and
- (c) If the need arises, a request for additional resources may be made by the person entitled to receive legal assistance paid by the Court or his/her counsel.
- 5. To begin with, the Committee was surprised that it had not been consulted by the Registrar either about the tariff increases, which do not correspond to the financial data contained in the Court's report from 2008,³ or about a possible reclassification of the Case Manager from G-5 to P-1. Given the financial impact of these decisions, it was incumbent on the Registrar to inform the Committee of these plans.
- 6. The first figures supplied to the Committee relating to legal aid for the defence and for victims in the *Lubanga* and *Katanga/Ngudjolo Chui* trials were as follows:
- (a) Costs incurred for the defence between 2005 and 23 August 2011: 66,638,500; and
 - (b) Costs incurred for victims during the same period: €2,802,400.
- 7. This amount, which did not take into account the costs incurred by the Court under the first two cases in the Democratic Republic of the Congo (*Lubanga and Katanga/Ngudjolo Chui*), namely €41,585,800, is likely to increase further with the possible appeals and reparations phases.

¹ ICC-ASP/10/10, sub-programme 3190, table 52, version F.

² Calculation is made on a monthly basis.

³ ICC-ASP/7/23.

- 8. The Committee has already drawn attention in the past to the growing financial impact of the current legal aid system on the Court's finances. The search for efficiency gains and savings inevitably raises questions about what this system should be expected to deliver. In light of the significant increase in the cases before the Court, striking a balance between the right of individuals to defend themselves must take account not only of the obligations arising from the Court's basic documents, but also of choices lying within the sole remit of the Assembly of States Parties (the "Assembly").
- 9. First, one can decide to maintain the current system and provide legal aid without pre-determining the financial framework. This system has the advantage of not limiting the conditions of access of the defence and victims to the proceedings before the Court. However, it carries the clear risk of an automatic increase each year in funds requested. Thus, in the 2012 proposed programme budget, almost €5 million more will be necessary for legal aid.
- 10. Second, the Committee believes it should be possible through a number of criteria to introduce greater flexibility into the system while at the same time respecting the obligations of the Court. On the one hand, it is possible to modify the present system of compensation of counsel by limiting, per budget year, the total amount allotted to teams, taking care to distinguish between the defence of the accused and the defence of victims. Taking into account the amounts agreed in the Lubanga and Katanga/Ngudjolo Chui cases, the Committee suggests that the Assembly should set an overall ceiling of €500,000 per accused per year. This amount would make possible a 45 per cent reduction over the annual average cost given for the trial phases of the first two cases between 2009 and 2010. Moreover, it is possible to envisage dropping the compensation of professional charges since, by definition, the main remuneration is intended precisely to compensate counsel for the case file. Furthermore, while acknowledging the benefits of using external counsel, the Committee had already made the point that a system in which victims would be represented only by the Office of Public Counsel for Victims (OPCV) would be more cost efficient.⁵ In any case, the OPCV already provided sizeable support to external counsel, having assisted 39 legal representatives and more than 2,300 victims. To the extent that the Court is the only international criminal court to accept the participation of victims, all comparisons with other international courts are not based on the same situations. Such a system should not rule out the possibility of obtaining external counsel in the event of conflicting interests between the groups of victims. In that case, and applying the above-mentioned threshold reduction of 45 per cent, an amount of €223,000 per group of victims requiring, exceptionally, recourse to external counsel, could be allocated to external counsel.
- 11. The Committee stresses that it is up to the Assembly to define the general direction it believes the legal aid system should take and that, in light of the cases now before the Court, the number of people seeking funding under this budget item is likely to continue increasing.

⁵ Official Records ... Ninth session ... 2010 (ICC-ASP/9/20), vol. II, part B.1, para. 77.

20-E-011211 219

•

⁴ Interim report on different legal aid mechanisms before international criminal jurisdictions (ICC-ASP/7/12), and *Official Records ... Seventh session ... 2006* (ICC-ASP/7/20), vol. II, part B.2, paras. 123-127.

Table 1: Actual costs per case, including Contingency Funds; SAP data per 23 August 2011 (in thousands of euros)

		2005	2006	2007	2008	2009	2010	2011	Total
Field	Support		5,868.00	8,927.20	8,215.90	8,328.00	9,885.40	6,183.60	47,408.10
	Uganda	2,415.70	3,413.80	3,230.70	2,833.40	2,277.10	2,080.90	1,178.50	17,430.10
	DRC	2,213.00	4,776.30	4,853.00	6,242.50	7,147.10	7,613.40	4,662.70	37,508.00
	Darfur	1,740.90	3,510.30	4,814.70	5,541.80	5,385.10	3,738.00	1,951.70	26,682.50
	CAR			1,206.80	2,996.90	3,792.00	1,813.30	1,333.30	11,142.30
	Kenya						3,366.00	2,846.60	6,212.60
	Libya							1,108.70	1,108.70
	Subtotal	6,369.60	17,568.40	23,032.40	25,830.50	26,929.30	28,497	19,265.10	147,492.30
Court in	Support	339.40	3,667.80	6,264.60	7,075.00	8,929.10	10,971.10	6,312.60	
session	Trial 1 and 2 in DRC	239.40	2,399.00	3,887.70	5,850.90	9,100.30	13,445.40	6,663.00	
	Trial 3/appeal Bem	ba		77.10	403.80	1,093.80	2,482.20	1,573.20	
	CIS Kenya							434.00	
	CIS Libya							69.20	
	Subtotal	578.80	6,066.80	10,229.40	13,329.70	19,123.20	26,898.70	15,052.00	91,278.60
	Total	€6,948.40	€23,635.20	€33,261.80	€39,160.20	€46,052.50	€55,395.70	€34,317.10	€238,770.90

Table 2: Summary of costs paid for Legal aid for defence and victims per situation/case * 2005-2011 as at 23 August 2011 (in thousands of euros)

Legal aid for Counsel for defence

	CIS DRC	CIS SUD	CIS UGA	CIS CAR	FOP OPS	FOP UGA	FOP DRC	FOP SUD	FOP CAR	ICC GEN	Total
2005	66.80										66.80
2006	597.40	49.60	63.10		1.00					13.60	724.70
2007	582.10	51.20	79.40			0.60	2.90				716.20
2008	660.60	2.80				70.00	20.20	36.50	22.70		812.80
2009	1,731.20			4.70		22.60	35.90	24.80			1,819.20
2010	1,874.80	410.10		511.80			44.90	54.30			2,895.90
2011**	1,125.60	382.20					66.50	4.50			1,578.80
Total	€6,638.50	€895.90	€142.50	€516.50	€1.00	€93.20	€170.40	€120.10	€22.70	€13.60	€8,614.40

Legal aid for Counsel for victims

Total	€2,802.40	€174.50		€403.50			€13.00	€1.40	€158.20		€3,553.00
2011**	592.00	47.40		288.40							927.80
2010	1,106.40	43.70		85.00							1,235.10
2009	880.20	83.40		30.10			3.90		158.20		1,155.80
2008	149.40						9.10	1.40			159.90
2007	54.10										54.10
2006	20.30										20.30
2005											0.00
	CIS DRC	CIS SUD	CIS UGA	CIS CAR	FOP OPS	FOP UGA	FOP DRC	FOP SUD	FOP CAR	ICC GEN	Total

^{*} CIS stands for Court in Session which is directly related to trials while FOS stands for Field Operations which is related to investigations and field operations.

^{**} Expenditure as at 23 August 2011.

Table 3: Breakdown of Legal Aid expenditure per case (Lubanga – Katanga-Ngudjolo) (in euros)

Legal aid for defence

Lubanga	2006	2007	2008	2009	2010	2011	Total case
Counsel	114,213.00	96,263.00	175,478.00	175,478.00	175,478.00	102,362.00	
Associate Counsel		35,238.00	145,233.00	145,233.00	145,233.00	84,719.00	
Legal Assistants	32,767.00	73,003.00	146,712.00	140,599.00	146,712.00	85,582.00	
Case-Managers	12,665.00	38,793.00	58,464.00	58,464.00	58,464.00	34,104.00	
Expenses (incl. travel)	37,669.00	37,158.00	13,521.00	63,852.00	83,409.00	53,294.00	
Investigations	53,332.00	25,973.00	39,653.00	61,679.00	32,730.00	23,678.00	
Total	€250,646.00	€306,428.00	€579,061.00	€645,306.00	€642,026.00	€383,740.00	€2,807,206.00
Katanga		2007	2008	2009	2010	2011	
Counsel		14,899.00	129,984.00	174,574.00	168,212.00	84,106.00	
Associate Counsel				92,531.00	107,580.00	62,755.00	
Legal Assistants		4,705.00	73,356.00	110,034.00	127,356.00	74,291.00	
Case-Managers		134.00	58,464.00	58,464.00	58,464.00	34,104.00	
Expenses (incl. travel)		3,528.00	33,105.00	64,518.00	70,159.00	31,350.00	
Investigations			33,198.00	51,943.00	38,007.00	45,226.00	
Total		€23,266.00	€328,107.00	€552,064.00	€569,778.00	€331,832.00	€1,805,047.00
Ngudjolo			2008	2009	2010	2011	
Counsel			99,418.00	129,984.00	129,984.00	75,824.00	
Associate Counsel			17,930.00	107,580.00	107,580.00	62,755.00	
Legal Assistants			56,397.00	98,859.00	146,712.00	85,582.00	
Case-Managers			48,720.00	58,464.00	58,464.00	32,480.00	
Expenses (incl. travel)			20,657.00	81,916.00	134,547.00	64,610.00	
Investigations			4,735.00	27,419.00	38,301.00	48,761.00	
Total			€247,857.00	€504,222.00	€615,588.00	€370,012.00	€1,737,679.00

Legal aid for victims

0							
Lubanga V02	2006	2007	2008	2009	2010	2011	Total case
Counsel	13,364	21,164	60,455	113,946	97,391	71,420	
Associate counsel					-	-	
Legal Assistants					-	-	
Case-Managers			4,744	50,070	48,720	34,104	
Expenses (incl. travel)	5,760	21,188	37,150	58,452	70,533	20,213	
Investigations				4,506	-	-	
Total	19,124	42,352	102,348	226,974	216,644	125,737	733,180
Lubanga V01	2006	2007	2008	2009	2010	2011	
Counsel			29,332	142,932	78,952	33,805	
Associate Counsel					-	-	
Legal Assistants					-	-	
Case-Managers			3,000	54,467	48,395	34,104	
Expenses (incl. travel)		467	24,848	60,547	57,955	14,152	
Investigations					-	-	
Total	-	467	57,180	257,945	185,302	82,061	582,955
Katanga/Ngudjolo	2006	2007	2008	2009	2010	2011	
Counsel			19,316	54,769	95,765	21,664	
Associate Counsel					-	-	
Legal Assistants					-	-	
Case-Managers				16,156	48,720	29,232	
Expenses (incl. travel)			12,541	3,372	35,800	13,927	
Investigations					-	-	
Total	-	-	31,857	74,297	180,285	64,823	351,262
Katanga/Ngudjolo	2006	2007	2008	2009	2010	2011	
Counsel				65,532	108,320	54,160	
Associate Counsel					-	-	
Legal Assistants				25,325	56,200	36,678	
Case-Managers				9,744	48,720	29,232	
Expenses (incl. travel)			9,848	13,011	49,851	30,663	
Investigations					48,796	39,278	
Total	-	-	9,848	113,611	311,887	190,011	625,357

20-E-011211

Annex IV

Summary of recommendations

1. This section introduces an overall summary of the Committee's recommendations raised in this report together with their financial effects on the submitted 2012 proposed programme budget. In addition, there are specific recommendations under each major programme.

A. Common system and vacancy rates

2. The Committee recommended that the increases for staff salary and enhanced conditions of service in the field be absorbed within each major programme except as indicated in Section F.

B. General temporary assistance

- 3. Spesific GTA posts were not recommended by the Committee or not to be funded as is the case for Major Programme I, II, III and VI.
- 4. The Committee recommended that a general vacancy rate of 8 per cent on the proposed budget increase of GTA staff be applied, except as indicated in Section F.

C. Consultants

- 5. A specific reduction was recommended by the Committee where insufficient justifications were provided and where the Committee was not convinced with the request for consultants in the 2012 proposed programme budget as is the case for Major Programmes I and III.
- 6. The proposed budget for consultants be reduced by an additional 10 per cent for all major programmes after deducting the specific reductions in the previous paragraph, except as indicated in Section F.

D. Travel

- 7. A specific reduction where insufficient justifications provided in the 2012 proposed programme budget for travel as is the case for Major Programme III and VII-5.
- 8. The 2012 proposed travel budget be reduced by 8.2 per cent for Major Programme I, by 7 per cent for Major Programme II and by 10 per cent for the rest after deducting the specific reductions in the previous paragraph, except as indicated in Section F.

E. Training

- 9. The proposed training budget remains at the level of the 2011 approved budget for all major programmes, except as indicated in Section F.
- 10. Further specific reductions where insufficient justifications were provided in the 2012 proposed programme budget for training as is the case for Major Programmes I and III.

F. Supplies and materials

11. Supplies and materials remain at the level of the 2011 approved budget for all major programmes, except as indicated in Section F.

Annex V

Budgetary implications of the implementation of the recommendations of the Committee on Budget and Finance

Comparison of proposed budget and the recommendations of the Committee on Budget and Finance (thousands of euros)

Table 1: Total of all Major Programmes

,)								
Total ICC	P. Befor	Proposed Budget 2012 Before CBF recommendations	87	Pro After (Proposed Budget 2012 After CBF recommendations		Before	Difference Before CBF vs. after CBF	
	Basic	Situation-related	Total	Basic	Situation-related	Total	Basic S	Situation-related	Total
Judges	5,111.9		5,111.9	5,111.9		5,111.9			
Professional staff	19,912.0	21,896.4	41,808.4	19,038.3	20,629.0	39,667.2	-873.8	-1,267.4	-2,141.2
General Service staff	11,262.6	9,742.4	21,005.0	10,695.3	9,370.2	20,065.5	-567.3	-372.2	-939.5
Subtotal staff	31,174.6	31,638.8	62,813.4	29,733.6	1.666,62	59,732.7	-1,441.1	-1,639.7	-3,080.7
General temporary assistance	2,604.1	10,908.0	13,512.1	2,847.1	9,536.0	12,383.1	243.0	-1,372.0	-1,129.0
Temporary assistance for meetings	589.2	429.9	1,019.1	589.2	429.9	1,019.1			
Overtime	297.4	120.8	418.2	297.4	120.8	418.2			
Consultants	415.3	421.2	836.5	260.9	379.1	640.0	-154.4	-42.1	-196.5
Subtotal other staff	3,906.0	11,879.9	15,785.9	3,994.6	10,465.7	14,460.4	88.6	-1,414.2	-1,325.6
Travel	1,177.9	4,309.6	5,487.6	1,010.9	3,897.5	4,908.5	-166.9	-412.0	-579.0
Hospitality	57.0		57.0	57.0		57.0			
Contractual services	2,500.4	1,732.8	4,233.2	2,500.4	1,732.8	4,233.2			
Training	678.3	333.2	1,011.5	608.5	292.0	900.5	8.69-	-41.2	-1111.0
Counsel for Defence		3,583.2	3,583.2		3,583.2	3,583.2			
Counsel for Victims		3,990.5	3,990.5		3,990.5	3,990.5			
General operating expenses	6,201.7	6,385.4	12,587.1	6,115.7	6,385.4	12,501.1	-86.0		-86.0
Supplies and materials	882.3	434.5	1,316.8	820.2	348.2	1,168.4	-62.1	-86.3	-148.4
Equipment including furniture	1,725.0	30.0	1,755.0	1,451.0	30.0	1,481.0	-274.0		-274.0
Subtotal non-staff	13,222.6	20,799.2	34,021.8	12,563.8	20,259.6	32,823.4	-658.8	-539.6	-1,198.4
Total	53,415.1	64,317.9	117,733.0	51,403.8	60,724.5	112,128.3	-2,011.2	-3,593.4	-5,604.7

¹ The Court has prepared the calculations shown in the tables included in this annex based on the recommendations of the Committee that the increases for staff salary and enhanced conditions of service in the field be absorbed within each major programme except as indicated in Section F of the Committee's report. The calculations do not include the salary increments foreseen in the internal legal framework of the Court to comply with the United Nations common system standards. This footnote applies to all tables in this annex.

224

Table 2: Major Programme I: Judiciary

0	•								
Major Programme I	Be	Proposed Budget 2012 Before CBF recommendations	suc	Pro After (Proposed Budget 2012 After CBF recommendations		Di Before CB	Difference Before CBF vs. after CBF	
Judiciary	Basic	Situation-related	Total	Basic	Situation-related	Total	Basic Situ	Situation-related	Total
Judges	5,111.9		5,111.9	5,111.9		5,111.9			
Professional staff	2,845.0	468.7	3,313.7	2,756.3	452.0	3,208.3	-88.7	-16.7	-105.4
General Service staff	835.1	189.0	1,024.1	804.3	181.8	986.1	-30.8	-7.2	-38.0
Subtotal staff	3,680.1	657.7	4,337.8	3,560.6	633.8	4,194.4	-119.5	-23.9	-143.4
General temporary assistance	198.0	295.2	493.2	99.4	262.8	362.1	9.86-	-32.4	-131.1
Temporary assistance for meetings									
Overtime									
Consultants	31.4		31.4	14.4		14.4	-17.0		-17.0
Subtotal other staff	229.4	295.2	524.6	113.8	262.8	376.5	-115.6	-32.4	-148.1
Travel	222.4		222.4	204.2		204.2	-18.2		-18.2
Hospitality	17.0		17.0	17.0		17.0			
Contractual services	5.0		5.0	5.0		5.0			
Training	21.3		21.3	15.8		15.8	-5.5		-5.5
General operating expenses	63.3		63.3	63.3		63.3			
Supplies and materials	5.0		5.0	4.8		8.4	-0.2		-0.2
Equipment including furniture									
Subtotal non-staff	334.0		334.0	310.1		310.1	-23.9		-23.9
Total	9,355.4	952.9	10,308.3	9,096.3	9.968	9,992.9	-259.1	-56.3	-315.4

Table 3: Programme 1100: The Presidency

D						
1100	Proposed Budget 2012 Before CBF recommendations	suc	Proposed Budget 2012 After CBF recommendations		Difference Before CBF vs. after CBF	
The Fresidency	Basic Situation-related	Total	Basic Situation-related	Total	Basic Situation-related	Total
Judges	28.0	28.0	28.0	28.0		
Professional staff	730.0	730.0	707.8	707.8	-22.2	-22.2
General Service staff	268.1	268.1	258.9	258.9	-9.2	-9.2
Subtotal staff	1.866	1866	7.996	2.996	-31.4	-31.4
General temporary assistance	110.4	110.4	4.99	99.4	-11.0	-11.0
Temporary assistance for meetings						
Overtime						
Consultants	15.4	15.4			-15.4	-15.4
Subtotal other staff	125.8	125.8	99.4	99.4	-26.4	-26.4
Travel	210.0	210.0	192.8	192.8	-17.2	-17.2
Hospitality	15.0	15.0	15.0	15.0		
Contractual services						
Training	5.5	5.5			-5.5	-5.5
General operating expenses						
Supplies and materials						
Equipment including furniture						
Subtotal non-staff	230.5	230.5	207.8	207.8	-22.7	-22.7
Total	1,382.4	1,382.4	1,301.8	1,301.8	9.08-	-80.6

Table 4: Programme 1200: Chambers

D									
1200	Bę	Proposed Budget 2012 Before CBF recommendations	suc	Pro After (Proposed Budget 2012 After CBF recommendations		D Before Cl	Difference Before CBF vs. after CBF	
Chambers	Basic	Situation-related	Total	Basic	Situation-related	Total	Basic Situ	Situation-related	Total
Judges	5,083.9		5,083.9	5,083.9		5,083.9			
Professional staff	1,961.6	468.7	2,430.3	1,908.4	452.0	2,360.4	-53.2	-16.7	6.69-
General Service staff	504.0	189.0	693.0	484.8	181.8	9.999	-19.2	-7.2	-26.4
Subtotal staff	2,465.6	657.7	3,123.3	2,393.2	633.8	3,027.0	-72.4	-23.9	-96.3
General temporary assistance		295.2	295.2		262.8	262.8		-32.4	-32.4
Temporary assistance for meetings									
Overtime									
Consultants	16.0		16.0	14.4		14.4	-1.6		-1.6
Subtotal other staff	16.0	295.2	311.2	14.4	262.8	277.2	-1.6	-32.4	-34.0
Travel									
Hospitality	1.0		1.0	1.0		1.0			
Contractual services									
Training	15.8		15.8	15.8		15.8			
General operating expenses									
Supplies and materials									
Equipment including furniture									
Subtotal non-staff	16.8		16.8	16.8		16.8			
Total	7,582.3	952.9	8,535.2	7,508.3	9.968	8,404.9	-74.0	-56.3	-130.3

Table 5: Sub-programme 1310: New York Liaison Office

The Property of the Property o						
1310	Proposed Budget 2012 Before CBF recommendations	37	Proposed Budget 2012 After CBF recommendations		Difference Before CBF vs. after CBF	
New YORK LIAISON OTHER	Basic Situation-related	Total	Basic Situation-related	Total	Basic Situation-related	Total
Judges						
Professional staff	153.4	153.4	140.1	140.1	-13.3	-13.3
General Service staff	63.0	63.0	9.09	9:09	-2.4	-2.4
Subtotal staff	216.4	216.4	200.7	200.7	-15.7	-15.7
General temporary assistance	87.6	87.6			-87.6	9.78-
Temporary assistance for meetings						
Overtime						
Consultants						
Subtotal other staff	87.6	87.6			-87.6	-87.6
Travel	12.4	12.4	11.4	11.4	-1.0	-1.0
Hospitality	1.0	1.0	1.0	1.0		
Contractual services	5.0	5.0	5.0	5.0		
Training						
General operating expenses	63.3	63.3	63.3	63.3		
Supplies and materials	5.0	5.0	8.4	8.4	-0.2	-0.2
Equipment including furniture						
Subtotal non-staff	86.7	86.7	85.5	85.5	-I.2	-I.2
Total	390.7	390.7	286.2	286.2	-104.5	-104.5

20-E-011211

Table 6: Major Programme II: Office of the Prosecutor

Major Programme II	Beg	Proposed Budget 2012 Before CBF recommendations	ons	Pro After (Proposed Budget 2012 After CBF recommendations		Before	Difference Before CBF vs. after CBF	
Office of the Prosecutor	Basic	Situation-related	Total	Basic	Situation-related	Total	Basic	Situation-related	Total
Professional staff	3,808.7	12,201.8	16,010.5	3,694.2	11,778.3	15,472.5	-114.5	-423.5	-538.0
General Service staff	1,046.8	3,091.2	4,138.0	997.2	2,937.6	3,934.8	-49.6	-153.6	-203.2
Subtotal staff	4,855.5	15,293.0	20,148.5	4,691.4	14,715.9	19,407.3	-164.1	-577.1	-741.2
General temporary assistance	38.3	7,869.4	7,907.7	34.0	6,821.4	6,855.4	-4.3	-1,048.0	-1,052.3
Temporary assistance for meetings									
Overtime	15.0		15.0	15.0		15.0			
Consultants		170.8	170.8		153.7	153.7		-17.1	-17.1
Subtotal other staff	53.3	8,040.2	8,093.5	49.0	6,975.1	7,024.2	-4.3	-1,065.1	-1,069.3
Travel	235.5	2,402.4	2,637.9	231.5	2,221.5	2,453.0	-4.0	-180.8	-184.8
Hospitality	10.0		10.0	10.0		10.0			
Contractual services	25.0	282.4	307.4	25.0	282.4	307.4			
Training	23.9	55.5	79.4	23.9	55.5	79.4			
General operating expenses		395.0	395.0		395.0	395.0			
Supplies and materials	53.0	48.0	101.0	50.4	45.5	95.9	-2.7	-2.5	-5.1
Equipment including furniture		30.0	30.0		30.0	30.0			
Subtotal non-staff	347.4	3,213.3	3,560.7	340.8	3,029.9	3,370.7	9.9-	-183.3	-190.0
Total	5,256.2	26,546.5	31,802.7	5,081.2	24,721.0	29,802.2	-175.0	-1,825.5	-2,000.5

Table 7: Programme 2100: The Prosecutor

D									
2100	Pr Before	Proposed Budget 2012 Before CBF recommendations	su	Pro After C	Proposed Budget 2012 After CBF recommendations		Di Before Cb	Difference Before CBF vs. after CBF	
i ne Prosecutor	Basic Si	Situation-related	Total	Basic	Situation-related	Total	Basic Situ	Situation-related	Total
Professional staff	2,121.0	439.1	2,560.1	2,058.0	424.6	2,482.6	-63.0	-14.5	-77.5
General Service staff	660.4	708.4	1,368.8	630.0	673.2	1,303.2	-30.4	-35.2	-65.6
Subtotal staff	2,781.4	1,147.5	3,928.9	2,688.0	1,097.8	3,785.8	-93.4	-49.7	-143.1
General temporary assistance	38.3	2,559.7	2,598.0	34.0	2,121.2	2,155.2	-4.3	-438.5	-442.8
Temporary assistance for meetings									
Overtime	15.0		15.0	15.0		15.0			
Consultants		170.8	170.8		153.7	153.7		-17.1	-17.1
Subtotal other staff	53.3	2,730.5	2,783.8	49.0	2,274.9	2,323.9	-4.3	-455.6	-459.9
Travel	73.4	583.5	6.959	70.6	540.7	611.3	-2.8	-42.8	-45.6
Hospitality	10.0		10.0	10.0		10.0			
Contractual services	25.0	202.4	227.4	25.0	202.4	227.4			
Training	23.9	55.5	79.4	23.9	55.5	79.4			
General operating expenses		10.0	10.0		10.0	10.0			
Supplies and materials	53.0	28.0	81.0	50.4	26.5	76.9	-2.7	-1.5	4.1
Equipment including furniture		30.0	30.0		30.0	30.0			
Subtotal non-staff	185.3	909.4	1,094.7	6.621	865.2	1,045.0	-5.5	-44.3	-49.7
Total	3,020.0	4,787.4	7,807.4	2,916.9	4,237.8	7,154.7	-103.1	-549.6	-652.7

Sub-programme 2110: Immediate Office of the Prosecutor/Legal Advisory Section Table 8:

)						
2110 Immediate Office of	Pr Before	Proposed Budget 2012 Before CBF recommendations	ns	Pro After (Proposed Budget 2012 After CBF recommendations		L Before C	Difference Before CBF vs. after CBF	
the Prosecutor / Legal Advisory Section	Basic Sii	Situation-related	Total	Basic	Situation-related	Total	Basic Siti	Situation-related	Total
Professional staff	1,022.3		1,022.3	994.6		994.6	-27.7		-27.7
General Service staff	338.4		338.4	324.0		324.0	-14.4		-14.4
Subtotal staff	1,360.7		1,360.7	1,318.6		1,318.6	-42.1		-42.1
General temporary assistance	38.3	140.0	178.3	34.0	61.4	95.4	4.3	-78.6	-82.9
Temporary assistance for meetings									
Overtime	15.0		15.0	15.0		15.0			
Consultants		170.8	170.8		153.7	153.7		-17.1	-17.1
Subtotal other staff	53.3	310.8	364.1	49.0	215.1	264.1	-4.3	-95.7	-100.0
Travel	57.8	128.1	185.9	57.8	115.5	173.3		-12.6	-12.6
Hospitality	10.0		10.0	10.0		10.0			
Contractual services		25.0	25.0		25.0	25.0			
Training	23.9	55.5	79.4	23.9	55.5	79.4			
General operating expenses									
Supplies and materials									
Equipment including furniture									
Subtotal non-staff	2.19	208.6	300.3	91.7	0.961	287.7		-12.6	-12.6
Total	1,505.7	519.4	2,025.1	1,459.3	411.1	1,870.5	-46.4	-108.3	-154.7

Table 9: Sub-programme 2120: Services Section

0 1									
2120	P. Befor	Proposed Budget 2012 Before CBF recommendations	suc	Pro After (Proposed Budget 2012 After CBF recommendations		Di Before CB	Difference Before CBF vs. after CBF	
Services Section	Basic S	Situation-related	Total	Basic	Situation-related	Total	Basic Situ	Situation-related	Total
Professional staff	1,098.7	439.1	1,537.8	1,063.4	424.6	1,488.0	-35.3	-14.5	-49.8
General Service staff	322.0	708.4	1,030.4	306.0	673.2	979.2	-16.0	-35.2	-51.2
Subtotal staff	1,420.7	1,147.5	2,568.2	1,369.4	1,097.8	2,467.2	-51.3	-49.7	-101.0
General temporary assistance		2,419.7	2,419.7		2,059.8	2,059.8		-359.9	-359.9
Temporary assistance for meetings									
Overtime									
Consultants									
Subtotal other staff		2,419.7	2,419.7		2,059.8	2,059.8		-359.9	-359.9
Travel	15.6	455.4	471.0	12.8	425.2	438.0	-2.8	-30.2	-33.0
Hospitality									
Contractual services	25.0	177.4	202.4	25.0	177.4	202.4			
Training									
General operating expenses		10.0	10.0		10.0	10.0			
Supplies and materials	53.0	28.0	81.0	50.4	26.5	76.9	-2.7	-1.5	-4.1
Equipment including furniture		30.0	30.0		30.0	30.0			
Subtotal non-staff	93.6	700.8	794.4	88.2	1.699	757.3	-5.4	-31.7	-37.1
Total	1,514.3	4,268.0	5,782.3	1,457.6	3,826.7	5,284.3	-56.8	-441.3	-498.0

20-E-011211

Table 10: Programme 2200: Jurisdiction, Complementarity and Cooperation Division (JCCD)

2200 Jurisdiction, Complementarity and	Pro Before	Proposed Budget 2012 Before CBF recommendations	SI	Pr After	Proposed Budget 2012 After CBF recommendations		Before	Difference Before CBF vs. after CBF	
Cooperation Division	Basic Sitn	Situation-related	Total	Basic	Situation-related	Total	Basic	Situation-related	Total
Professional staff	752.0	912.2	1,664.2	727.2	882.9	1,610.1	-24.8	-29.3	-54.1
General Service staff	128.8		128.8	122.4		122.4	-6.4		-6.4
Subtotal staff	880.8	912.2	1,793.0	849.6	882.9	1,732.5	-31.2	-29.3	-60.5
General temporary assistance		256.3	256.3		228.1	228.1		-28.2	-28.2
Temporary assistance for meetings									
Overtime									
Consultants									
Subtotal other staff		256.3	256.3		228.1	228.1		-28.2	-28.2
Travel	131.1	363.9	495.0	129.9	330.1	460.0	-1.2	-33.8	-35.0
Hospitality									
Contractual services									
Training									
General operating expenses									
Supplies and materials									
Equipment including furniture									
Subtotal non-staff	131.1	363.9	495.0	129.9	330.1	460.0	-I.2	-33.8	-35.0
Total	1,011.9	1,532.4	2,544.3	979.5	1,441.1	2,420.6	-32.4	-91.3	-123.7

Table 11: Programme 2300: Investigation Division

D	D								
2300	F Fefoi	Proposed Budget 2012 Before CBF recommendations	suc	Pro After (Proposed Budget 2012 After CBF recommendations		D Before C.	Difference Before CBF vs. after CBF	
IIIVestigation Division	Basic 5	Situation-related	Total	Basic	Situation-related	Total	Basic Sitn	Situation-related	Total
Professional staff	294.2	7,362.1	7,656.3	285.1	7,095.8	7,380.9	-9.1	-266.3	-275.4
General Service staff	128.8	1,932.0	2,060.8	122.4	1,836.0	1,958.4	4.9-	0.96-	-102.4
Subtotal staff	423.0	9,294.1	9,717.1	407.5	8,931.8	9,339.3	-15.5	-362.3	-377.8
General temporary assistance		3,671.7	3,671.7		3,238.8	3,238.8		-432.9	-432.9
Temporary assistance for meetings									
Overtime									
Consultants									
Subtotal other staff		3,671.7	3,671.7		3,238.8	3,238.8		-432.9	-432.9
Travel		1,236.1	1,236.1		1,149.1	1,149.1		-87.1	-87.1
Hospitality									
Contractual services		80.0	80.0		80.0	80.0			
Training									
General operating expenses		385.0	385.0		385.0	385.0			
Supplies and materials		20.0	20.0		19.0	19.0		-1.0	-1.0
Equipment including furniture									
Subtotal non-staff		1,721.1	1,721.1		1,633.1	I,633.I		-88.1	-88.I
Total	423.0	14,686.9	15,109.9	407.5	13,803.7	14,211.2	-15.5	-883.3	8.868-

Table 12: Sub-programme 2320: Planning and Operations Section

0 1	9								
2320 Planning and Operations	P_{Y} Before	Proposed Budget 2012 Before CBF recommendations	ns	Pro After (Proposed Budget 2012 After CBF recommendations		D Before Cl	Difference Before CBF vs. after CBF	
Section	Basic Si	Situation-related	Total	Basic	Situation-related	Total	Basic Sitn	Situation-related	Total
Professional staff	294.2	3,136.1	3,430.3	285.1	3,009.6	3,294.7	-9.1	-126.5	-135.6
General Service staff	128.8	1,610.0	1,738.8	122.4	1,530.0	1,652.4	-6.4	-80.0	-86.4
Subtotal staff	423.0	4,746.1	5,169.1	407.5	4,539.6	4,947.1	-15.5	-206.5	-222.0
General temporary assistance		2,427.3	2,427.3		2,130.5	2,130.5		-296.8	-296.8
Temporary assistance for meetings									
Overtime									
Consultants									
Subtotal other staff		2,427.3	2,427.3		2,130.5	2,130.5		-296.8	-296.8
Travel		388.5	388.5		361.1	361.1		-27.5	-27.5
Hospitality									
Contractual services		80.0	80.0		80.0	80.0			
Training									
General operating expenses									
Supplies and materials									
Equipment including furniture									
Subtotal non-staff		468.5	468.5		441.1	441.1		-27.5	-27.5
Total	423.0	7,641.9	8,064.9	407.5	7,111.2	7,518.7	-15.5	-530.7	-546.2

Table 13: Sub-programme 2330: Investigation Teams

0 1						
2330	Proposed Budget 2012 Before CBF recommendations		Proposed Budget 2012 After CBF recommendations		Difference Before CBF vs. after CBF	
IIIves ugation a canns	Basic Situation-related	Total Basic	c Situation-related	Total	Basic Situation-related	Total
Professional staff	4,226.0	4,226.0	4,086.2	4,086.2	-139.8	-139.8
General Service staff	322.0	322.0	306.0	306.0	-16.0	-16.0
Subtotal staff	4,548.0	4,548.0	4,392.2	4,392.2	-155.8	-155.8
General temporary assistance	1,244.4	1,244.4	1,108.2	1,108.2	-136.2	-136.2
Temporary assistance for meetings						
Overtime						
Consultants						
Subtotal other staff	1,244.4	1,244.4	1,108.2	1,108.2	-136.2	-136.2
Travel	847.6	847.6	788.0	788.0	9.65-	-59.6
Hospitality						
Contractual services						
Training						
General operating expenses	385.0	385.0	385.0	385.0		
Supplies and materials	20.0	20.0	19.0	19.0	-1.0	-1.0
Equipment including furniture						
Subtotal non-staff	1,252.6	1,252.6	1,192.0	1,192.0	9.09-	-60.6
Total	7,045.0	7,045.0	6,692.5	6,692.5	-352.5	-352.5

Table 14: Programme 2400: Prosecution Division

2400	Be	Proposed Budget 2012 Before CBF recommendations	suc	Pro After C	Proposed Budget 2012 After CBF recommendations		Befo	Difference Before CBF vs. after CBF	
Frosecution Division	Basic	Basic Situation-related	Total	Basic	Situation-related	Total	Basic	Situation-related	Total
Professional staff	641.5	3,488.4	4,129.9	623.9	3,375.0	3,998.9	-17.6	-113.4	-131.0
General Service staff	128.8	450.8	579.6	122.4	428.4	550.8	-6.4	-22.4	-28.8
Subtotal staff	770.3	3,939.2	4,709.5	746.3	3,803.4	4,549.7	-24.0	-135.8	-159.8
General temporary assistance		1,381.7	1,381.7		1,233.4	1,233.4		-148.3	-148.3
Temporary assistance for meetings									
Overtime									
Consultants									
Subtotal other staff		1,381.7	1,381.7		1,233.4	1,233.4		-148.3	-148.3
Travel	31.0	218.8	249.8	31.0	201.6	232.6		-17.2	-17.2
Hospitality									
Contractual services									
Training									
General operating expenses									
Supplies and materials									
Equipment including furniture									
Subtotal non-staff	31.0	218.8	249.8	3I.0	201.6	232.6		-17.2	-17.2
Total	801.3	5,539.7	6,341.0	777.3	5,238.4	6,015.7	-24.0	-301.3	-325.3

Table 15: Major Programme III: Registry

Major Programme III	Prop Before C	Proposed Budget 2012 Before CBF recommendations	s	Pro After	Proposed Budget 2012 After CBF recommendations		I Before C	Difference Before CBF vs. after CBF	
Kegistry	Basic Sit	Situation-related	Total	Basic	Situation-related	Total	Basic Sit	Situation-related	Total
Professional staff	11,824.8	8,785.6	20,610.4	11,430.0	7,976.1	19,406.1	-394.8	-809.5	-1,204.3
General Service staff	8,900.5	6,399.2	15,299.7	8,497.2	6,190.2	14,687.4	-403.3	-209.0	-612.3
Subtotal staff	20,725.3	15,184.8	35,910.1	19,927.2	14,166.2	34,093.4	-798.1	-1,018.5	-1,816.6
General temporary assistance	1,729.2	2,667.8	4,397.0	2,020.8	2,380.0	4,400.9	291.6	-287.8	3.9
Temporary assistance for meetings	32.0	429.9	461.9	32.0	429.9	461.9			
Overtime	244.4	120.8	365.2	244.4	120.8	365.2			
Consultants	343.9	160.4	504.3	210.5	144.4	354.9	-133.4	-16.0	-149.4
Subtotal other staff	2,349.5	3,378.9	5,728.4	2,507.8	3,075.1	5,582.9	158.3	-303.8	-145.5
Travel	387.5	1,676.3	2,063.8	287.3	1,468.2	1,755.5	-100.2	-208.2	-308.3
Hospitality	10.0		10.0	10.0		10.0			
Contractual services	1,486.4	1,368.4	2,854.8	1,486.4	1,368.4	2,854.8			
Training	9.709	235.7	843.3	550.9	212.2	763.1	-56.7	-23.5	-80.2
Counsel for Defence		3,583.2	3,583.2		3,583.2	3,583.2			
Counsel for Victims		3,990.5	3,990.5		3,990.5	3,990.5			
General operating expenses	0.660,9	5,973.4	12,072.4	6,013.0	5,973.4	11,986.4	-86.0		-86.0
Supplies and materials	793.1	386.5	1,179.6	735.7	302.7	1,038.4	-57.4	-83.8	-141.2
Equipment including furniture	1,680.0		1,680.0	1,406.0		1,406.0	-274.0		-274.0
Subtotal non-staff	11,063.6	17,214.0	28,277.6	10,489.3	16,898.5	27,387.8	-574.3	-315.5	-889.8
Total	34,138.4	35,777.7	69,916.1	32,924.2	34,139.9	67,064.1	-1,214.1	-1,637.9	-2,852.0

Table 16: Programme 3100: Office of the Registrar

)							
3100	Bej	Proposed Budget 2012 Before CBF recommendations	ions	Pro After	Proposed Budget 2012 After CBF recommendations		Befor	Difference Before CBF vs. after CBF	
Office of the Registrar	Basic	Situation-related	Total	Basic	Situation-related	Total	Basic	Situation-related	Total
Professional staff	3,486.7	2,657.0	6,143.7	3,385.9	2,272.8	5,658.7	-100.8	-384.2	-485.0
General Service staff	2,804.2	1,973.9	4,778.1	2,701.8	1,939.1	4,640.9	-102.4	-34.8	-137.2
Subtotal staff	6,290.9	4,630.9	10,921.8	6,087.7	4,211.8	10,299.5	-203.2	-419.0	-622.2
General temporary assistance	1,029.6	372.9	1,402.5	1,360.1	344.1	1,704.2	330.5	-28.8	301.7
Temporary assistance for meetings									
Overtime	124.4	57.6	182.0	124.4	57.6	182.0			
Consultants	160.0		160.0	153.0		153.0	-7.0		-7.0
Subtotal other staff	1,314.0	430.5	1,744.5	1,637.5	401.7	2,039.2	323.5	-28.8	294.7
Travel	139.1	534.1	673.2	63.8	440.1	503.9	-75.3	-94.0	-169.3
Hospitality	10.0		10.0	10.0		10.0			
Contractual services	332.5	342.3	674.8	332.5	342.3	674.8			
Training	143.8	155.9	299.7	124.8	145.9	270.7	-19.0	-10.0	-29.0
Counsel for Defence		3,583.2	3,583.2		3,583.2	3,583.2			
Counsel for Victims		3,990.5	3,990.5		3,990.5	3,990.5			
General operating expenses	195.0	627.0	822.0	195.0	627.0	822.0			
Supplies and materials	7.97	170.0	246.7	74.0	170.0	244.0	-2.7		-2.7
Equipment including furniture	75.0		75.0	1.0		1.0	-74.0		-74.0
Subtotal non-staff	972.1	9,403.0	10,375.1	801.1	9,299.0	10,100.1	-171.0	-104.0	-275.0
Total	8,577.0	14,464.4	23,041.4	8,526.3	13,912.5	22,438.8	-50.7	-551.8	-602.5

Table 17: Sub-programme 3110: Immediate Office of the Registrar

)									
3110 Immediate Office	Bef	Proposed Budget 2012 Before CBF recommendations	S	Pro After (Proposed Budget 2012 After CBF recommendations		Diffe Before CBF	Difference Before CBF vs. after CBF	
of the Registrar	Basic	Situation-related	Total	Basic	Situation-related	Total	Basic Situat	Situation-related	Total
Professional staff	932.2		932.2	902.7		902.7	-29.5		-29.5
General Service staff	205.1		205.1	198.3		198.3	8.9-		-6.8
Subtotal staff	1,137.3		1,137.3	1,101.0		1,101.0	-36.3		-36.3
General temporary assistance									
Temporary assistance for meetings									
Overtime									
Consultants	20.0		20.0	18.0		18.0	-2.0		-2.0
Subtotal other staff	20.0		20.0	18.0		18.0	-2.0		-2.0
Travel	95.8	48.0	143.8	25.7	12.9	38.6	-70.1	-35.1	-105.2
Hospitality	10.0		10.0	10.0		10.0			
Contractual services									
Training	4.4		4.4				4.4		4.4
General operating expenses									
Supplies and materials									
Equipment including furniture									
Subtotal non-staff	110.2	48.0	158.2	35.7	12.9	48.6	-74.5	-35.1	9.601-
Total	1,267.5	48.0	1,315.5	1,154.7	12.9	1,167.6	-112.8	-35.1	-147.9

Table 18: Sub-programme 3120: Office of Internal Audit

3120	Pro Before	Proposed Budget 2012 Before CBF recommendations	To.	Prop After CE	Proposed Budget 2012 After CBF recommendations		Difference Before CBF vs. after CBF	
Office of Internal Audit	Basic Siti	Situation-related	Total	Basic S	Situation-related	Total	Basic Situation-related	Total
Professional staff	387.6		387.6	387.6		387.6		
General Service staff	63.0		63.0	63.0		63.0		
Subtotal staff	450.6		450.6	450.6		450.6		
General temporary assistance								
Temporary assistance for meetings								
Overtime								
Consultants	0.06		0.06	0.06		0.06		
Subtotal other staff	0.06		0.06	0.06		0.06		
Travel	2.6	26.5	29.1	2.6	26.5	29.1		
Hospitality								
Contractual services	20.0		20.0	20.0		20.0		
Training	21.6		21.6	21.6		21.6		
General operating expenses								
Supplies and materials								
Equipment including furniture								
Subtotal non-staff	44.2	26.5	70.7	44.2	26.5	7.07		
Total	584.8	26.5	611.3	584.8	26.5	611.3		

Table 19: Sub-programme 3130: Legal Advisory Services Section

3130 Legal Advisory Services	Beg	Proposed Budget 2012 Before CBF recommendations		Pro After	Proposed Budget 2012 After CBF recommendations		Di <u>j</u> Before CB,	Difference Before CBF vs. after CBF	
Section	Basic	Situation-related	Total	Basic	Situation-related	Total	Basic Situc	Situation-related	Total
Professional staff	5.89.5		5.895	549.1		549.1	-19.4		-19.4
General Service staff	126.0		126.0	121.2		121.2	4.8		4.8
Subtotal staff	694.5		694.5	670.3		670.3	-24.2		-24.2
General temporary assistance									
Temporary assistance for meetings									
Overtime									
Consultants									
Subtotal other staff									
Travel	1.3	14.3	15.6				-1.3	-14.3	-15.6
Hospitality									
Contractual services	18.0		18.0	18.0		18.0			
Training	10.3		10.3				-10.3		-10.3
General operating expenses									
Supplies and materials	2.7		2.7				-2.7		-2.7
Equipment including furniture									
Subtotal non-staff	32.3	14.3	46.6	18.0		18.0	-14.3	-14.3	-28.6
Total	726.8	14.3	741.1	688.3		688.3	-38.5	-14.3	-52.8

Table 20: Sub-programme 3140: Security and Safety Section

0 1	•	•							
3140 Security and Safety	P. Befor	Proposed Budget 2012 Before CBF recommendations	suc	Pr After	Proposed Budget 2012 After CBF recommendations		D Before Cl	Difference Before CBF vs. after CBF	
Section	Basic S	Situation-related	Total	Basic	Situation-related	Total	Basic Siti	Situation-related	Total
Professional staff	568.5	605.1	1,173.6	549.1	436.6	985.7	-19.4	-168.4	-187.8
General Service staff	2,158.1	1,372.3	3,530.4	2,076.9	1,341.2	3,418.1	-81.2	-31.1	-112.3
Subtotal staff	2,726.6	1,977.4	4,704.0	2,626.0	1,777.8	4,403.8	-100.6	-199.5	-300.1
General temporary assistance	1,029.6		1,029.6	1,360.1		1,360.1	330.5		330.5
Temporary assistance for meetings									
Overtime	124.4	57.6	182.0	124.4	57.6	182.0			
Consultants									
Subtotal other staff	1,154.0	57.6	1,211.6	1,484.5	57.6	1,542.1	330.5		330.5
Travel	12.3	256.1	268.4	11.1	230.5	241.6	-1.2	-25.6	-26.8
Hospitality									
Contractual services	94.5	235.2	329.7	94.5	235.2	329.7			
Training	98.5	7.86	197.2	98.5	98.7	197.2			
General operating expenses	190.0	110.0	300.0	190.0	110.0	300.0			
Supplies and materials	74.0	30.0	104.0	74.0	30.0	104.0			
Equipment including furniture	75.0		75.0	1.0		1.0	-74.0		-74.0
Subtotal non-staff	544.3	730.0	1,274.3	469.1	704.4	1,173.5	-75.2	-25.6	-100.8
Total	4,424.9	2,765.0	7,189.9	4,579.6	2,539.8	7,119.4	154.7	-225.1	-70.4

Table 21: Sub-programme 3160: Registry Permanent Premises Office

3160	Bej	Proposed Budget 2012 Before CBF recommendations		Pro After	Proposed Budget 2012 After CBF recommendations		Difference Before CBF vs. after CBF	
registry refinancial freinises Office	Basic	Situation-related	Total	Basic	Situation-related	Total	Basic Situation-related	Total
Professional staff	227.3		227.3	220.4		220.4	6.9-	6.9-
General Service staff								
Subtotal staff	227.3		227.3	220.4		220.4	6.9-	6.9-
General temporary assistance								
Temporary assistance for meetings								
Overtime								
Consultants								
Subtotal other staff								
Travel	12.7		12.7	11.4		11.4	-1.3	-1.3
Hospitality								
Contractual services	200.0		200.0	200.0		200.0		
Training	4.3		4.3				-4.3	4.3
General operating expenses	5.0		5.0	5.0		5.0		
Supplies and materials								
Equipment including furniture								
Subtotal non-staff	222.0		222.0	216.4		216.4	-5.6	-5.6
Total	449.3		449.3	436.8		436.8	-12.5	-12.5

Table 22: Sub-programme 3180: Field Operations Section

9 1						
3180 Field Operations	Proposed Budget 2012 Before CBF recommendations		Proposed Budget 2012 After CBF recommendations		Difference Before CBF vs. after CBF	
Section	Basic Situation-related	Total Basic	ic Situation-related	Total	Basic Situation-related	Total
Professional staff	874.0	874.0	6.969	6.969	-177.0	-177.0
General Service staff	538.5	538.5	537.3	537.3	-1.2	-1.2
Subtotal staff	1,412.5	1,412.5	1,234.2	1,234.2	-178.3	-178.3
General temporary assistance	248.1	248.1	232.6	232.6	-15.5	-15.5
Temporary assistance for meetings						
Overtime						
Consultants						
Subtotal other staff	248.I	248.1	232.6	232.6	-15.5	-15.5
Travel	99.1	99.1	89.2	89.2	6.6-	6.6-
Hospitality						
Contractual services	47.1	47.1	47.1	47.1		
Training	47.2	47.2	47.2	47.2		
General operating expenses	508.0	508.0	508.0	508.0		
Supplies and materials	140.0	140.0	140.0	140.0		
Equipment including furniture						
Subtotal non-staff	841.4	841.4	831.5	831.5	6.6-	6.6-
Total	2,502.0	2,502.0	2,298.3	2,298.3	-203.7	-203.7

Table 23: Sub-programme 3190: Counsel Support Section

3190 Counsel Support	Bej	Proposed Budget 2012 Before CBF recommendations	su	Pro After (Proposed Budget 2012 After CBF recommendations		D Before C	Difference Before CBF vs. after CBF	
Section	Basic	Situation-related	Total	Basic	Situation-related	Total	Basic Sitn	Situation-related	Total
Professional staff	430.6	203.3	633.9	416.5	196.1	612.6	-14.1	-7.2	-21.3
General Service staff	126.0	63.0	189.0	121.2	9.09	181.8	8.4.	-2.4	-7.2
Subtotal staff	556.6	266.3	822.9	537.7	256.7	794.4	9.81-	-9.6	-28.5
General temporary assistance		9.69	9.69		61.8	61.8		-7.8	-7.8
Temporary assistance for meetings									
Overtime									
Consultants	50.0		50.0	45.0		45.0	-5.0		-5.0
Subtotal other staff	50.0	9.69	119.6	45.0	8.19	106.8	-5.0	-7.8	-12.8
Travel	8.1		8.1	7.3		7.3	8-0-		8.0-
Hospitality									
Contractual services									
Training		10.0	10.0					-10.0	-10.0
Counsel for Defence		3,583.2	3,583.2		3,583.2	3,583.2			
Counsel for Victims		3,990.5	3,990.5		3,990.5	3,990.5			
General operating expenses									
Supplies and materials									
Equipment including furniture									
Subtotal non-staff	8.1	7,583.7	7,591.8	7.3	7,573.7	7,581.0	-0.8	-10.0	-10.8
Total	614.7	7,919.6	8,534.3	590.0	7,892.2	8,482.2	-24.7	-27.4	-52.1

Table 24: Sub-programme 3191: Office of Public Counsel for the Defence

3191 Office of Public Counsel	Beg	Proposed Budget 2012 Before CBF recommendations		Pro After (Proposed Budget 2012 After CBF recommendations		Befor	Difference Before CBF vs. after CBF	
for the Defence	Basic	Basic Situation-related	Total	Basic	Situation-related	Total	Basic	Situation-related	Total
Professional staff	144.7	285.9	430.6	140.1	276.4	416.5	4.6	5.6-	-14.1
General Service staff	63.0		63.0	9.09		9.09	-2.4		-2.4
Subtotal staff	207.7	285.9	493.6	200.7	276.4	477.I	-7.0	-9.5	-16.5
General temporary assistance									
Temporary assistance for meetings									
Overtime									
Consultants									
Subtotal other staff									
Travel	2.3	14.2	16.5	2.1	12.8	14.9	-0.2	-1.4	-1.7
Hospitality									
Contractual services		20.0	20.0		20.0	20.0			
Training	4.7		4.7	4.7		4.7			
General operating expenses		3.0	3.0		3.0	3.0			
Supplies and materials									
Equipment including furniture									
Subtotal non-staff	7.0	37.2	44.2	8.9	35.8	42.6	-0.2	-1.4	-I.7
Total	214.7	323.1	537.8	207.5	312.2	519.7	-7.2	-10.9	-18.2

Table 25: Sub-programme 3192: Office of Public Counsel for Victims

3192 Office of Public Counsel	Bé	Proposed Budget 2012 Before CBF recommendations	St	Pr After	Proposed Budget 2012 After CBF recommendations		Before	Difference Before CBF vs. after CBF	
for Victims	Basic	Situation-related	Total	Basic	Situation-related	Total	Basic S	Situation-related	Total
Professional staff	227.3	8.88.8	916.1	220.4	2.999	887.1	6.9-	-22.1	-29.0
General Service staff	63.0		63.0	9.09		9.09	-2.4		-2.4
Subtotal staff	290.3	688.8	1.626	281.0	666.7	947.7	-9.3	-22.1	-31.4
General temporary assistance		55.2	55.2		49.7	49.7		-5.5	-5.5
Temporary assistance for meetings									
Overtime									
Consultants									
Subtotal other staff		55.2	55.2		49.7	49.7		-5.5	-5.5
Travel	4.0	75.9	5.62	3.6	68.3	71.9	-0.4	9.7-	-8.0
Hospitality									
Contractual services		40.0	40.0		40.0	40.0			
Training									
General operating expenses		0.9	0.9		0.9	0.9			
Supplies and materials									
Equipment including furniture									
Subtotal non-staff	4.0	121.9	125.9	3.6	114.3	9.711	-0.4	-7.6	-8.0
Total	294.3	865.9	1,160.2	284.6	830.7	1,115.3	7.6-	-35.2	-44.9

Table 26: Programme 3200: Common Administrative Services Division

3200	Be	Proposed Budget 2012 Before CBF recommendations	su	Pro After 0	Proposed Budget 2012 After CBF recommendations		Befor	Difference Before CBF vs. after CBF	
Common Administrative Services Division	Basic	Situation-related	Total	Basic	Situation-related	Total	Basic	Situation-related	Total
Professional staff	3,507.2	540.8	4,048.0	3,397.3	522.9	3,920.2	-109.9	-17.9	-127.8
General Service staff	4,962.3	1,829.1	6,791.4	4,704.6	1,759.9	6,464.5	-257.7	-69.1	-326.8
Subtotal staff	8,469.5	2,369.9	10,839.4	8,101.9	2,282.8	10,384.7	-367.6	-87.0	-454.6
General temporary assistance	9.669	208.8	908.4	2.099	123.6	784.4	-38.9	-85.2	-124.0
Temporary assistance for meetings	20.0		20.0	20.0		20.0			
Overtime	120.0		120.0	120.0		120.0			
Consultants	140.0		140.0	18.0		18.0	-122.0		-122.0
Subtotal other staff	9.626	208.8	1,188.4	818.7	123.6	942.4	-160.9	-85.2	-246.0
Travel	114.1	71.4	185.5	102.7	64.4	167.0	-11.4	-7.1	-18.5
Hospitality									
Contractual services	646.5	0.09	706.5	646.5	0.09	706.5			
Training	423.3		423.3	387.4		387.4	-35.9		-35.9
General operating expenses	4,325.8	2,870.6	7,196.4	4,325.8	2,870.6	7,196.4			
Supplies and materials	535.9	9.5	545.4	525.3	9.5	534.8	-10.6		-10.6
Equipment including furniture	1,605.0		1,605.0	1,405.0		1,405.0	-200.0		-200.0
Subtotal non-staff	7,650.6	3,011.5	10,662.2	7,392.7	3,004.4	10,397.1	-257.9	1.7.1	-265.0
Total	17,099.7	5,590.2	22,689.9	16,313.4	5,410.9	21,724.2	-786.4	-179.3	-965.7

Table 27: Sub-programme 3210: Office of the Director CASD

3210 Office of the Director	P Befor	Proposed Budget 2012 Before CBF recommendations		Propo After CB	Proposed Budget 2012 After CBF recommendations		Difference Before CBF vs. after CBF	ence s. after CBF	
CASD	Basic S	Basic Situation-related	Total	Basic S	Situation-related	Total	Basic Situatio	Situation-related	Total
Professional staff	366.7		366.7	353.2		353.2	-13.5		-13.5
General Service staff	63.0		63.0	9.09		9.09	-2.4		-2.4
Subtotal staff	429.7		429.7	413.8		413.8	-15.9		-15.9
General temporary assistance									
Temporary assistance for meetings									
Overtime									
Consultants									
Subtotal other staff									
Travel	12.9	8.1	21.0	11.6	7.3	18.9	-1.3	8.0-	-2.1
Hospitality									
Contractual services	20.0		20.0	20.0		20.0			
Training									
General operating expenses									
Supplies and materials									
Equipment including furniture									
Subtotal non-staff	32.9	8.1	41.0	31.6	7.3	38.9	-1.3	-0.8	-2.1
Total	462.6	8.1	470.7	445.4	7.3	452.7	-17.2	8.0-	-18.0

Table 28: Sub-programme 3220: Human Resources Section

)									
3220 Human Resources	$Be_{ec{g}}$	Proposed Budget 2012 Before CBF recommendations	su	Pr After	Proposed Budget 2012 After CBF recommendations		Difference Before CBF vs. after CBF	ence s. after CBF	
Section	Basic	Situation-related	Total	Basic	Situation-related	Total	Basic Situation	Situation-related	Total
Professional staff	768.1		768.1	743.3		743.3	-24.8		-24.8
General Service staff	851.2	189.0	1,040.2	760.2	181.8	942.0	-91.0	-7.2	-98.2
Subtotal staff	1,619.3	189.0	1,808.3	1,503.5	181.8	1,685.3	-115.8	-7.2	-123.0
General temporary assistance	208.8		208.8	185.5		185.5	-23.3		-23.3
Temporary assistance for meetings									
Overtime									
Consultants	140.0		140.0	18.0		18.0	-122.0		-122.0
Subtotal other staff	348.8		348.8	203.5		203.5	-145.3		-145.3
Travel	29.2		29.2	26.3		26.3	-2.9		-2.9
Hospitality									
Contractual services	15.0		15.0	15.0		15.0			
Training	310.0		310.0	310.0		310.0			
General operating expenses									
Supplies and materials	0.09		0.09	49.4		49.4	-10.6		-10.6
Equipment including furniture									
Subtotal non-staff	414.2		414.2	400.7		400.7	-13.5		-13.5
Total	2,382.3	189.0	2,571.3	2,107.7	181.8	2,289.5	-274.6	-7.2	-281.8

Table 29: Sub-programme 3240: Budget and Finance Section

,)											
3240		Proposed Budget 2012 Before CBF recommendations	dget 2012 mmendations		Aft	Proposed Budget 2012 After CBF recommendations	et 2012 vendations		Р	Difference Before CBF vs. after CBF	e fter CBF	
Budget and Finance Section	Basic	Situation- related	IPSAS	Total	Basic	Situation- related	IPSAS	Total	Basic	Situation- related	IPSAS	Total
Professional staff	730.0			730.0	707.8			707.8	-22.2			-22.2
General Service staff	770.7	331.1		1,101.8	727.2	319.5		1,046.7	-43.5	-11.6		-55.1
Subtotal staff	1,500.7	331.1		1,831.8	1,435.0	319.5		1,754.5	-65.7	-11.6		-77.3
General temporary assistance	9.69	9.69	351.6	490.8	61.8		351.6	413.4	-7.8	9.69-		-77.4
Temporary assistance for meetings												
Overtime	5.0			5.0	5.0			5.0				
Consultants												
Subtotal other staff	74.6	9.69	351.6	495.8	8.99		351.6	418.4	-7.8	9.69-		-77.4
Travel	23.9		15.9	39.8	19.9		15.9	35.8	-4.0			-4.0
Hospitality												
Contractual services	64.0		237.7	301.7	64.0		237.7	301.7				
Training	12.5		30.0	42.5	-17.5		30.0	12.5	-30.0			-30.0
General operating expenses	100.0			100.0	100.0			100.0				
Supplies and materials												
Equipment including furniture												
Subtotal non-staff	200.4		283.6	484.0	166.4		283.6	450.0	-34.0			-34.0
Total	1,775.7	400.7	635.2	2,811.6	1,668.2	319.5	635.2	2,622.9	-107.5	-81.2		-188.7

Table 30: Sub-programme 3250: General Services Section

D									
3250 General Services	Pro Before	Proposed Budget 2012 Before CBF recommendations	su	Pro After	Proposed Budget 2012 After CBF recommendations		D. Before CI	Difference Before CBF vs. after CBF	
Section	Basic Site	Situation-related	Total	Basic	Situation-related	Total	Basic Situ	Situation-related	Total
Professional staff	547.6		547.6	530.4		530.4	-17.2		-17.2
General Service staff	2,001.3	315.0	2,316.3	1,928.1	303.0	2,231.1	-73.2	-12.0	-85.2
Subtotal staff	2,548.9	315.0	2,863.9	2,458.5	303.0	2,761.5	-90.4	-12.0	-102.4
General temporary assistance	9.69		9.69	61.8		61.8	-7.8		-7.8
Temporary assistance for meetings									
Overtime	85.0		85.0	85.0		85.0			
Consultants									
Subtotal other staff	154.6		154.6	146.8		146.8	-7.8		-7.8
Travel	7.6	7.7	15.3	8.9	6.9	13.8	8.0-	8.0-	-1.5
Hospitality									
Contractual services	40.8		40.8	40.8		40.8			
Training	29.9		29.6	24.0		24.0	-5.9		-5.9
General operating expenses	2,545.4	94.0	2,639.4	2,545.4	94.0	2,639.4			
Supplies and materials	276.4		276.4	276.4		276.4			
Equipment including furniture	205.0		205.0	205.0		205.0			
Subtotal non-staff	3,105.1	101.7	3,206.8	3,098.4	100.9	3,199.4	-6.7	-0.8	-7.4
Total	5,808.6	416.7	6,225.3	5,703.8	403.9	6,107.7	-104.8	-12.8	-117.6

 Table 31:
 Sub-programme 3260: Information and Communication Technologies Section

)					
3260 Information and Communication	Be	Proposed Budget 2012 Before CBF recommendations	suo	Pro After	Proposed Budget 2012 After CBF recommendations		Di Before CB	Difference Before CBF vs. after CBF	
Technologies Section	Basic	Situation-related	Total	Basic	Situation-related	Total	Basic Situ	Situation-related	Total
Professional staff	1,094.8	540.8	1,635.6	1,062.6	522.9	1,585.5	-32.2	-17.9	-50.1
General Service staff	1,276.1	994.0	2,270.1	1,228.5	955.6	2,184.1	-47.6	-38.3	-85.9
Subtotal staff	2,370.9	1,534.8	3,905.7	2,291.1	1,478.5	3,769.6	-79.8	-56.2	-136.0
General temporary assistance		139.2	139.2		123.6	123.6		-15.6	-15.6
Temporary assistance for meetings	20.0		20.0	20.0		20.0			
Overtime	30.0		30.0	30.0		30.0			
Consultants									
Subtotal other staff	50.0	139.2	189.2	50.0	123.6	173.6		-15.6	-15.6
Travel	24.6	55.6	80.2	22.1	50.1	72.3	-2.5	-5.5	-7.9
Hospitality									
Contractual services	269.0	0.09	329.0	269.0	0.09	329.0			
Training	40.9		40.9	40.9		40.9			
General operating expenses	1,680.4	2,776.6	4,457.0	1,680.4	2,776.6	4,457.0			
Supplies and materials	199.5	9.5	209.0	199.5	9.5	209.0			
Equipment including furniture	1,400.0		1,400.0	1,200.0		1,200.0	-200.0		-200.0
Subtotal non-staff	3,614.4	2,901.7	6,516.1	3,411.9	2,896.2	6,308.1	-202.5	-5.6	-208.0
Total	6,035.3	4,575.7	10,611.0	5,753.0	4,498.3	10,251.4	-282.3	-77.4	-359.6

Table 32: Programme 3300: Division of Court Services

)									
3300 Division of Court	$Be_{\mathcal{G}}$	Proposed Budget 2012 Before CBF recommendations	ions	Pro After (Proposed Budget 2012 After CBF recommendations		D Before Cl	Difference Before CBF vs. after CBF	
Services	Basic	Situation-related	Total	Basic	Situation-related	Total	Basic Situ	Situation-related	Total
Professional staff	3,893.9	5,023.4	8,917.3	3,741.0	4,677.6	8,418.6	-152.9	-345.8	-498.7
General Service staff	630.0	2,359.8	2,989.8	0.909	2,281.8	2,887.8	-24.0	-78.0	-102.0
Subtotal staff	4,523.9	7,383.2	11,907.1	4,347.0	6,959.4	11,306.4	-176.9	-423.8	-600.7
General temporary assistance		1,784.9	1,784.9		1,645.1	1,645.1		-139.8	-139.8
Temporary assistance for meetings	12.0	429.9	441.9	12.0	429.9	441.9			
Overtime		63.2	63.2		63.2	63.2			
Consultants	43.9	160.4	204.3	39.5	144.4	183.9	4.4-	-16.0	-20.4
Subtotal other staff	55.9	2,438.4	2,494.3	51.5	2,282.6	2,334.1	4.4	-155.8	-160.2
Travel	9.68	6.066	1,080.5	9.08	891.8	972.4	0.6-	-99.1	-108.0
Hospitality									
Contractual services	113.4	286.3	399.7	113.4	286.3	399.7			
Training	34.9	79.8	114.7	34.9	66.3	101.2		-13.5	-13.5
General operating expenses	1,481.2	2,462.3	3,943.5	1,395.2	2,462.3	3,857.5	-86.0		-86.0
Supplies and materials	30.0	187.0	217.0	27.3	108.7	135.9	-2.7	-78.3	-81.1
Equipment including furniture									
Subtotal non-staff	1,749.1	4,006.3	5,755.4	1,651.4	3,815.4	5,466.7	-97.7	-190.9	-288.6
Total	6,328.9	13,827.9	20,156.8	6,049.9	13,057.4	19,107.3	-279.0	-770.5	-1,049.5

Table 33: Sub-programme 3310: Office of the Director DCS

3310 Office of the Director	$Be_{ec{e}}$	Proposed Budget 2012 Before CBF recommendations	8	Pro After	Proposed Budget 2012 After CBF recommendations		D_1 Before CE	Difference Before CBF vs. after CBF	
DCS	Basic	Situation-related	Total	Basic	Situation-related	Total	Basic Situ	Situation-related	Total
Professional staff	167.1	282.2	449.3	159.0	274.5	433.5	-8.1	7.7-	-15.8
General Service staff	63.0		63.0	9.09		9.09	-2.4		-2.4
Subtotal staff	230.1	282.2	512.3	219.6	274.5	1.464	-10.5	-7.7	-18.2
General temporary assistance		127.2	127.2		112.6	112.6		-14.6	-14.6
Temporary assistance for meetings									
Overtime									
Consultants	13.9	0.89	81.9	12.5	61.2	73.7	-1.4	8.9-	-8.2
Subtotal other staff	13.9	195.2	209.1	12.5	173.8	186.3	-I.4	-21.4	-22.8
Travel	13.7	37.2	50.9	12.3	33.5	45.8	-1.4	-3.7	-5.1
Hospitality									
Contractual services									
Training	18.4		18.4	18.4		18.4			
General operating expenses		5.0	5.0		5.0	5.0			
Supplies and materials									
Equipment including furniture									
Subtotal non-staff	32.1	42.2	74.3	30.7	38.5	69.2	-1.4	-3.7	-5.1
Total	276.1	519.6	795.7	262.8	486.8	749.6	-13.3	-32.8	-46.1

Table 34: Sub-programme 3320: Court Management Section

)							
3320 Court Management	I Befo	Proposed Budget 2012 Before CBF recommendations	suo	Pro After	Proposed Budget 2012 After CBF recommendations		D Before Cl	Difference Before CBF vs. after CBF	
Section	Basic	Situation-related	Total	Basic	Situation-related	Total	Basic Situ	Situation-related	Total
Professional staff	409.7	760.6	1,170.3	397.8	739.5	1,137.3	-11.9	-21.1	-33.0
General Service staff	126.0	709.1	835.1	121.2	683.1	804.3	8.4-	-26.0	-30.8
Subtotal staff	535.7	1,469.7	2,005.4	519.0	1,422.6	1,941.6	-16.7	-47.1	-63.8
General temporary assistance		254.4	254.4		225.2	225.2		-29.2	-29.2
Temporary assistance for meetings									
Overtime		20.0	20.0		20.0	20.0			
Consultants	20.0	10.0	30.0	18.0	0.6	27.0	-2.0	-1.0	-3.0
Subtotal other staff	20.0	284.4	304.4	18.0	254.2	272.2	-2.0	-30.2	-32.2
Travel		33.6	33.6		30.2	30.2		-3.4	-3.4
Hospitality									
Contractual services		100.0	100.0		100.0	100.0			
Training	15.0	10.8	25.8	15.0	10.8	25.8			
General operating expenses	7.8		7.8	7.8		7.8			
Supplies and materials	13.0	112.8	125.8	10.7	92.8	103.5	-2.3	-20.0	-22.3
Equipment including furniture									
Subtotal non-staff	35.8	257.2	293.0	33.5	233.8	267.3	-2.3	-23.4	-25.7
Total	591.5	2,011.3	2,602.8	570.5	1,910.7	2,481.1	-21.0	-100.6	-121.7

Table 35: Sub-programme 3330: Detention Section

D T									
3300	Pro _s Before (Proposed Budget 2012 Before CBF recommendations	su	Pro After (Proposed Budget 2012 After CBF recommendations		Dij Before CB,	Difference Before CBF vs. after CBF	
Detention Section	Basic Sith	Situation-related	Total	Basic	Situation-related	Total	Basic Situc	Situation-related	Total
Professional staff	203.3	82.6	285.9	196.1	80.3	276.4	-7.2	-2.3	-9.5
General Service staff	63.0	63.0	126.0	9.09	9.09	121.2	-2.4	-2.4	4.8
Subtotal staff	266.3	145.6	411.9	256.7	140.9	397.6	9.6-	-4.7	-14.3
General temporary assistance									
Temporary assistance for meetings									
Overtime									
Consultants		6.0	0.9		5.4	5.4		9.0-	9.0-
Subtotal other staff		6.0	6.0		5.4	5.4		-0.6	-0.6
Travel	3.8		3.8	3.4		3.4	-0.4		-0.4
Hospitality									
Contractual services		2.1	2.1		2.1	2.1			
Training	1.5	17.0	18.5	1.5	17.0	18.5			
General operating expenses	1,473.4	118.4	1,591.8	1,387.4	118.4	1,505.8	-86.0		-86.0
Supplies and materials	7.5		7.5	7.1		7.1	-0.4		-0.4
Equipment including furniture									
Subtotal non-staff	1,486.2	137.5	1,623.7	1,399.4	137.5	1,536.9	-86.8		-86.8
Total	1,752.5	289.1	2,041.6	1,656.1	283.8	1,939.9	-96.4	-5.3	-101.7

Table 36: Sub-programme 3340: Court Interpretation and Translation Section

3340 Court Interpretation	Bę	Proposed Budget 2012 Before CBF recommendations	ions	Pro After	Proposed Budget 2012 After CBF recommendations		Before	Difference Before CBF vs. after CBF	
and Translation Section	Basic	Situation-related	Total	Basic	Situation-related	Total	Basic	Situation-related	Total
Professional staff	1,770.8	2,461.9	4,232.7	1,710.7	2,386.6	4,097.3	-60.1	-75.3	-135.4
General Service staff	252.0	268.1	520.1	242.4	258.9	501.3	9.6-	-9.2	-18.8
Subtotal staff	2,022.8	2,730.0	4,752.8	1,953.1	2,645.5	4,598.6	-69.7	-84.5	-154.2
General temporary assistance		6.768	6.768		858.2	858.2		-39.7	-39.7
Temporary assistance for meetings	12.0	429.9	441.9	12.0	429.9	441.9			
Overtime									
Consultants		37.6	37.6		33.8	33.8		-3.8	-3.8
Subtotal other staff	12.0	1,365.4	1,377.4	12.0	1,321.9	1,333.9		-43.5	-43.5
Travel	7.4	197.0	204.4	6.7	177.3	184.0	-0.7	-19.7	-20.4
Hospitality									
Contractual services	61.4	79.0	140.4	61.4	79.0	140.4			
Training		8.9	8.9		8.9	8.9			
General operating expenses									
Supplies and materials	9.5	9.5	19.0	9.5	9.5	19.0			
Equipment including furniture									
Subtotal non-staff	78.3	294.4	372.7	77.6	274.7	352.3	-0.7	7.61-	-20.4
Total	2,113.1	4,389.8	6,502.9	2,042.7	4,242.1	6,284.8	-70.4	-147.7	-218.1

Table 37: Sub-programme 3350: Victims and Witnesses Unit

3350 Victims and	Be	Proposed Budget 2012 Before CBF recommendations	suc	Pro After (Proposed Budget 2012 After CBF recommendations		I Before C	Difference Before CBF vs. after CBF	
Witnesses Unit	Basic	Situation-related	Total	Basic	Situation-related	Total	Basic Sit	Situation-related	Total
Professional staff	6.893	1,221.1	1,889.4	646.2	1,025.9	1,672.1	-22.1	-195.3	-217.4
General Service staff	63.0	1,142.9	1,205.9	9.09	1,105.8	1,166.4	-2.4	-37.1	-39.5
Subtotal staff	731.3	2,364.0	3,095.3	706.8	2,131.7	2,838.5	-24.5	-232.4	-256.9
General temporary assistance		174.2	174.2		156.0	156.0		-18.2	-18.2
Temporary assistance for meetings									
Overtime		43.2	43.2		43.2	43.2			
Consultants		21.3	21.3		19.2	19.2		-2.1	-2.1
Subtotal other staff		238.7	238.7		218.4	218.4		-20.3	-20.3
Travel	31.8	6.909	638.7	28.6	546.2	574.8	-3.2	-60.7	-63.9
Hospitality									
Contractual services									
Training		24.6	24.6		24.6	24.6			
General operating expenses		2,338.9	2,338.9		2,338.9	2,338.9			
Supplies and materials		4.7	4.7		4.7	4.7			
Equipment including furniture									
Subtotal non-staff	31.8	2,975.1	3,006.9	28.6	2,914.4	2,943.0	-3.2	-60.7	-63.9
Total	763.1	5,577.8	6,340.9	735.4	5,264.5	5,999.9	7.72-	-313.3	-341.0

Table 38: Sub-programme 3360: Victims Participation and Reparations Section

9 1									
3360 Victims Participation	Pro Before	Proposed Budget 2012 Before CBF recommendations	suc	Pro After (Proposed Budget 2012 After CBF recommendations		D Before Cl	Difference Before CBF vs. after CBF	
and Reparations Section	Basic Site	Situation-related	Total	Basic	Situation-related	Total	Basic Situ	Situation-related	Total
Professional staff	674.7	215.0	2.688	631.2	170.8	802.0	-43.5	-44.2	-87.7
General Service staff	63.0	176.8	239.8	9.09	173.4	234.0	-2.4	-3.4	-5.8
Subtotal staff	737.7	391.8	1,129.5	8.169	344.2	1,036.0	-45.9	-47.6	-93.5
General temporary assistance		331.2	331.2		293.1	293.1		-38.1	-38.1
Temporary assistance for meetings									
Overtime									
Consultants	10.0	17.5	27.5	0.6	15.8	24.8	-1.0	-1.8	-2.8
Subtotal other staff	10.0	348.7	358.7	0.6	308.9	317.9	-I.0	-39.8	-40.8
Travel	32.9	116.2	149.1	29.6	104.6	134.2	-3.3	-11.6	-14.9
Hospitality									
Contractual services	52.0	105.2	157.2	52.0	105.2	157.2			
Training		18.5	18.5		5.0	5.0		-13.5	-13.5
General operating expenses									
Supplies and materials		0.09	0.09		1.7	1.7		-58.4	-58.4
Equipment including furniture									
Subtotal non-staff	84.9	299.9	384.8	81.6	216.4	298.0	-3.3	-83.5	-86.8
Total	832.6	1,040.4	1,873.0	782.4	869.5	1,651.9	-50.2	-170.9	-221.1

Table 39: Programme 3400: Public Information and Documentation Section

3400 Public Information and Documentation	$Be_{ec{g}}$	Proposed Budget 2012 Before CBF recommendations	suc	Pro After	Proposed Budget 2012 After CBF recommendations		Before	Difference Before CBF vs. after CBF	
Section	Basic	Situation-related	Total	Basic	Situation-related	Total	Basic S	Situation-related	Total
Professional staff	937.0	564.3	1,501.3	905.8	502.8	1,408.6	-31.2	-61.5	-92.7
General Service staff	504.0	236.4	740.4	484.8	209.4	694.2	-19.2	-27.0	-46.2
Subtotal staff	1,441.0	800.7	2,241.7	1,390.6	712.2	2,102.8	-50.4	-88.5	-138.9
General temporary assistance		301.2	301.2		267.2	267.2		-34.0	-34.0
Temporary assistance for meetings									
Overtime									
Consultants									
Subtotal other staff		301.2	301.2		267.2	267.2		-34.0	-34.0
Travel	44.7	9.67	124.6	40.2	71.9	112.1	-4.5	-8.0	-12.5
Hospitality									
Contractual services	394.0	8.679	1,073.8	394.0	8.649	1,073.8			
Training	5.6		5.6	3.8		3.8	-1.8		-1.8
General operating expenses	97.0	13.5	110.5	97.0	13.5	110.5			
Supplies and materials	150.5	20.0	170.5	109.1	14.5	123.6	-41.5	-5.5	-46.9
Equipment including furniture									
Subtotal non-staff	8.169	793.2	1,485.0	644.1	779.8	1,423.8	-47.7	-13.5	-61.2
Total	2,132.8	1,895.1	4,027.9	2,034.7	1,759.1	3,793.8	-98.1	-136.0	-234.1

Table 40: Major Programme IV: Secretariat of the Assembly of States Parties

Major Programme IV	Propo. Before CB	Proposed Budget 2012 Before CBF recommendations	su	Pro After	Proposed Budget 2012 After CBF recommendations		Befor	Difference Before CBF vs. after CBF	
Secretariat of the Assembly of States – Parties	Basic	Situation- related	Total	Basic	Situation-related	Total	Basic	Situation-related	Total
Professional staff	775.3		775.3	568.0		568.0	-207.3		-207.3
General Service staff	354.2		354.2	275.4		275.4	-78.8		-78.8
Subtotal staff	1,129.5		1,129.5	843.4		843.4	-286.1		-286.1
General temporary assistance	376.4		376.4	559.3		559.3	182.9		182.9
Temporary assistance for meetings	557.2		557.2	557.2		557.2			
Overtime	38.0		38.0	38.0		38.0			
Consultants									
Subtotal other staff	971.6		971.6	1,154.5		1,154.5	182.9		182.9
Travel	225.7		225.7	203.1		203.1	-22.6		-22.6
Hospitality	10.0		10.0	10.0		10.0			
Contractual services	693.0		693.0	693.0		693.0			
Training	0.6		0.6	0.6		0.6			
General operating expenses	24.4		24.4	24.4		24.4			
Supplies and materials	14.7		14.7	14.7		14.7			
Equipment including furniture	5.0		5.0	5.0		5.0			
Subtotal non-staff	8.186		981.8	959.2		959.2	-22.6		-22.6
Total	3,082.9		3,082.9	2,957.1		2,957.1	-125.8		-125.8

Table 41: Programme 4100: Conference

4100	Pro Before	Proposed Budget 2012 Before CBF recommendations		Proposed Budget 2012 After CBF recommendations	t 2012 endations		Difference Before CBF vs. after CBF	
Conference	Basic	Situation- related	Total	Basic Situation-related	lated Total	al	Basic Situation-related	Total
Professional staff								
General Service staff								
Subtotal staff								
General temporary assistance	376.4		376.4	334.1	334.1	.1	-42.3	-42.3
Temporary assistance for meetings	557.2		557.2	557.2	557.2	.2		
Overtime	20.0		20.0	20.0	20.0	0.0		
Consultants								
Subtotal other staff	953.6		953.6	911.3	911.3	.3	-42.3	-42.3
Travel	144.6		144.6	130.1	130.1	.1	-14.5	-14.5
Hospitality								
Contractual services	681.0		681.0	681.0	681.0	0.		
Training								
General operating expenses	24.4		24.4	24.4	24.4	4.		
Supplies and materials	10.0		10.0	10.0	10.0	0.		
Equipment including furniture								
Subtotal non-staff	860.0		860.0	845.5	845.5	.5	-14.5	-14.5
Total	1,813.6		1,813.6	1,756.8	1,756.8	8.	-56.8	-56.8

Table 42: Programme 4200: Secretariat of the Assembly of States Parties

		•						
4200	Propo Before CE	Proposed Budget 2012 Before CBF recommendations	ns	Pr After	Proposed Budget 2012 After CBF recommendations		Difference Before CBF vs. after CBF	e fter CBF
Secretariat of the Assembly of States Parties	Basic	Situation- related	Total	Basic	Situation-related	Total	Basic Situation-related	elated Total
Professional staff	775.3		775.3	568.0		568.0	-207.3	-207.3
General Service staff	354.2		354.2	275.4		275.4	-78.8	-78.8
Subtotal staff	1,129.5		1,129.5	843.4		843.4	-286.1	-286.1
General temporary assistance				225.2		225.2	225.2	225.2
Temporary assistance for meetings								
Overtime	18.0		18.0	18.0		18.0		
Consultants								
Subtotal other staff	18.0		18.0	243.2		243.2	225.2	225.2
Travel	81.1		81.1	73.0		73.0	-8.1	-8.1
Hospitality	10.0		10.0	10.0		10.0		
Contractual services	12.0		12.0	12.0		12.0		
Training	9.0		9.0	9.0		9.0		
General operating expenses								
Supplies and materials	4.7		4.7	4.7		4.7		
Equipment including furniture	5.0		5.0	5.0		5.0		
Subtotal non-staff	121.8		121.8	113.7		113.7	1.8-	-8.1
Total	1,269.3		1,269.3	1,200.3		1,200.3	0.69-	0.69-

Table 43: Major Programme VI: Secretariat of the Trust Fund for Victims

0 0									
Major Programme VI Secretariat of the	P_{r} Before	Proposed Budget 2012 Before CBF recommendations	su	Pro After	Proposed Budget 2012 After CBF recommendations		D Before C.	Difference Before CBF vs. after CBF	
Trust Fund for Victims	Basic Sı	Situation-related	Total	Basic	Situation-related	Total	Basic Sith	Situation-related	Total
Professional staff	167.1	440.3	607.4	159.0	422.6	581.6	-8.1	-17.7	-25.8
General Service staff	63.0	63.0	126.0	9.09	9.09	121.2	-2.4	-2.4	4.8
Subtotal staff	230.1	503.3	733.4	219.6	483.2	702.8	-10.5	-20.1	-30.6
General temporary assistance	244.8	75.6	320.4	118.1	71.8	189.9	-126.7	-3.8	-130.5
Temporary assistance for meetings									
Overtime									
Consultants	40.0	90.06	130.0	36.0	81.0	117.0	-4.0	0.6-	-13.0
Subtotal other staff	284.8	165.6	450.4	154.1	152.8	306.9	-130.7	-12.8	-143.5
Travel	56.5	230.9	287.4	50.9	207.8	258.7	-5.7	-23.1	-28.7
Hospitality	5.0		5.0	5.0		5.0			
Contractual services	116.0	82.0	198.0	116.0	82.0	198.0			
Training	4.6	42.0	46.6	2.7	24.3	27.0	-1.9	-17.7	-19.6
General operating expenses	5.0	17.0	22.0	5.0	17.0	22.0			
Supplies and materials	3.0		3.0	2.8		2.8	-0.2		-0.2
Equipment including furniture	10.0		10.0	10.0		10.0			
Subtotal non-staff	200.I	371.9	572.0	192.3	331.1	523.4	-7.8	-40.8	-48.6
Total	715.0	1,040.8	1,755.8	566.0	967.1	1,533.1	-149.0	-73.8	-222.7

Table 44: Major Programme VII - 1: Project Director's Office (permanent premises)

Major Programme VII-1	Propo Before Cl	Proposed Budget 2012 Before CBF recommendations		Pro After	Proposed Budget 2012 After CBF recommendations		Difference Before CBF vs. after CBF	
rroject Director's Office (permanent premises)	Basic	Situation- related	Total	Basic	Situation-related	Total	Basic Situation-related	Total
Professional staff	287.8		287.8	274.8		274.8	-13.0	-13.0
General Service staff	63.0		63.0	9.09		9.09	-2.4	-2.4
Subtotal staff	350.8		350.8	335.4		335.4	-15.4	-15.4
General temporary assistance	17.4		17.4	15.5		15.5	-1.9	-1.9
Temporary assistance for meetings								
Overtime								
Consultants								
Subtotal other staff	17.4		17.4	15.5		15.5	6.1-	<i>9.1-</i>
Travel	27.8		27.8	25.0		25.0	-2.8	-2.8
Hospitality	5.0		5.0	5.0		5.0		
Contractual services	110.0		110.0	110.0		110.0		
Training	11.9		11.9	6.2		6.2	-5.7	-5.7
General operating expenses	10.0		10.0	10.0		10.0		
Supplies and materials	3.5		3.5	1.9		1.9	-1.6	-1.6
Equipment including furniture	10.0		10.0	10.0		10.0		
Subtotal non-staff	178.2		178.2	168.2		168.2	-10.0	-10.0
Total	546.4		546.4	519.0		519.0	-27.4	-27.4

Table 45: Major Programme VII - 5: Independent Oversight Mechanism

,)						
Major Programme VII-5	Propo Before C	Proposed Budget 2012 Before CBF recommendations		Pro After	Proposed Budget 2012 After CBF recommendations		Difference Before CBF vs. after CBF	
nnependent Oversight Mechanism	Basic	Situation- related	Total	Basic	Situation-related	Total	Basic Situation-related	Total
Professional staff	203.3		203.3	156.0		156.0	-47,4	-47.4
General Service staff								
Subtotal staff	203.3		203.3	156.0		156.0	-47.4	-47.4
General temporary assistance								
Temporary assistance for meetings								
Overtime								
Consultants								
Subtotal other staff								
Travel	22.5		22.5	0.6		0.6	-13.5	-13.5
Hospitality								
Contractual services	65.0		65.0	65.0		65.0		
Training								
General operating expenses								
Supplies and materials	10.0		10.0	10.0		10.0		
Equipment including furniture	20.0		20.0	20.0		20.0		
Subtotal non-staff	117.5		117.5	104.0		104.0	-13.5	-13.5
Total	320.8		320.8	260.0		260.0	-60.9	6.09-